







### YOUR DONATION MAKES A DIFFERENCE!

Your generous gift benefits the Kenosha County Fair Foundation, a 501(c)(3) charitable non-profit organization that supports annual Fair programming and physical improvements to the Kenosha County Fairgrounds. Your donation is tax deductible.




### Grand Champion Donor \$1,000+

Your Grand Champion Sponsorship will provide the the funds needed to facilitate large scale improvements to the fairgrounds.

Recent Grand Champion sponsorships supported the construction of the Centennial Plaza seating area that debuted at the 2021 Fair.

Sponsorship at this level also includes a personalized memorial brick in Centennial Plazal



### 8

### Blue Ribbon Donor

Honor your group, event, anniversary, or loved one with a six foot metal picnic table. Nameplate displayed on table top.



### Red Ribbon Donor

Contribute comfort for Fairgoers with a six foot bench personalized with nameplate on center back rest.



White Ribbon Donor \$100-\$399

We value your support...
every dollar makes a difference!

Your personalized dedication engraved on a two by six inch plaque Sponsor name Date

All Blue Ribbon and Red Ribbon sponsorships include an engraved nameplatel



The Kenosha County Fair Foundation

PLEASE FORWARD SPONSOR FORM AND PAYMENT TO:

Kenosha County Fair Foundation P.O. Box 9641047-44765-84 Wilmot, WI 53192

QUESTIONS? PLEASE CONTACT:

Jenny Hesse, Fair Manager (262) 862-6121

### WE THANK YOU FOR YOUR SUPPORT!

Address:	Phone	: X
City:	State:	Zip:
Email:		
GRAND CHAMPION DONOR: \$1,000+	BLUE RIBBON PICNIC	TABLE DONOR: \$75
RED RIBBON BENCH DONOR: \$400	WHITE RIBBON CASH	1 DONOR: \$100+

Payment enclosed: Cash Check (Please make checks payable to Kenosha County Fair Foundation)

Signature: Date:

The Fair Office will contact you to confirm your donation and memorial brick information, if applicable.

### August 14-18, 2024



### August 13-17, 2025

Mailing Address: PO Box 96 • Street Address: 30820 111th Street Wilmot, WI 53192 • 262-862-6121

fairmanager@kenoshacofair.com

### www.kenoshacofair.com

### **OFFICERS**


(re-elected yearly)

Randall Rossi, President	
Myron Daniels, Vice President Brighton, WI	
Don Epping, Secretary/TreasurerTrevor, WI	
Norm Kazumura, Representative at LargeTrevor, WI	
Chris Klemko, Representative at Large	
Mark Edquist, Representative at Large Kenosha, WI	
Dan Madrigrano, Representative at Large	
Jenny Hesse, Fair Manager Burlington, WI	

### **DIRECTORS**

to be re-elected in December of...

2024	2025	2026
Myron Daniels	Chris Leker	Dean Elfering
Mark Edquist	Eric Billingsley	Chad Daniels
Sue Kaminski	Don Epping	Norm Kazumura
Chris Klemko	Sue Grulich	Dan Madrigrano
George Krikau	Andrew Ironside	Julie Rossi
Amanda Pauloni	Colleen Knapp	Matt Myers
Rhonda Bell	Randall Rossi	Dave Zirbel



### **GENERAL ADMISSION**

Adult (12 years of age & older)	\$ 12.00
Ages 7-11	\$ 6.00
Children 6 and under	$\dots FREE$
Senior Citizens (Ages 65+)	\$8.00
Military - Active or Retired (Must show ID)	\$8.00

### **SEASON TICKET - Non-transferable**

Adult (12 years of age & older)\$	40.00
Ages 7-11	15.00

### **Exhibitors:**

Open Class Season Pass \$ 35.00	)
Open Class 2 Day Exhibitor Pass\$ 20.00	)
Open Class Dept. 156 Open Youth	
Exhibitor Season Pass (5-6 years old) \$6.00	)
Exhibitor Season Pass (7-11 years old) \$12.00	)
Junior Fair Exhibitor Season Pass \$12.00	)
Dual Exhibitor	

A Junior Fair Exhibitor wishing to enter Open Class can upgrade their Junior Exhibitor Ticket to a Dual Exhibitor ticket for an additional \$5.00. An entry form for both the Junior Fair and Open Class must be submitted by the respective deadline dates.

(Junior and Open Class).....\$5.00 additional

Vendor block of 5 daily passes	\$ 40.00
--------------------------------	----------

### Memberships:

### Parking:

General Parking							FR	EE
Season Reserved Parking.						.\$	25.	00

<sup>\*</sup> Pricing information subject to change at any time

This Premium Book is for the years 2024 and 2025. This entire book is posted online at www.kenoshacofair.com.

### **Definitions:**

Exhibitor - One who makes an entry in the Fair Vendor - One who rents space with product

Fair Open 8 AM - Midnight Wednesday - Saturday 8AM - 7PM Sunday



### **TABLE OF CONTENTS**

Content Page #	Junior Fair
Kenosha County Fair FAQ's for First Time Exhibitors	Department Page #
General Rules for All Exhibitors	01 - Dairy Cattle
General Rules / Information of the Kenosha County Fair Association 7	02 - Beef Cattle
State Rules and Regulations (ACTP 160.01)	03 - Swine
Animal Health Requirements7	04 - Sheep
IAFE Code of Show Ring Ethics	05 - Goats
Open Class Check In and Show Schedule	Junior Fair Livestock Sale
Open Class Department 150 Specials Division	06 - Horse and Pony
Open Class Premium List	07 - Poultry
Junior Fair Check In and Show Schedule32	08 - Rabbits
Junior Fair Regulations	Junior Fair Poultry & Rabbit Sale
Fairest of the Fair Contest	09 - Dog Care and Obedience
Contests and Competitions	10 - Animal and Veterinary Science
Livestock and Pie Auction Dates and Times	13 - Cats48
Antique Farm Machinery	14 - Plant and Soil Science
Open Class Entry Form	15 - Flowers and House Plants
	16 - Natural Sciences
Open Class	17 - Cloverbuds52
Department	18 - Arts and Crafts
101 - Dairy Cattle	20 - Photography/Computers54
102 - Beef Cattle	22 - Woodworking
103 - Swine	23 - Electricity
104 - Sheep	24 - Mechanics
105 - Goats11	25 - Food and Nutrition
107 - Poultry12	26 - Clothing
108 - Rabbits	27 - Knitting and Crocheting 60
114 - Plant and Soil Science	28 - Home Environment
115 - Flowers and Plants	29 - Family Living - Child Development62
116 - Natural Sciences	32 - Youth Group Scrapbooks and Banners
118 - Art and Crafts	33 - Youth Leadership
120 - Photography	34 - Health, Social & Political Science
125 - Foods and Nutrition	
126 - Clothing	School
127 - Quilting	
128 - Knitting and Crocheting27	Department Page #
129 - Home Furnishings	35 - School Exhibits
156 - Open Youth	

The ribbons awarded by the Association will be as follows:

Champion (Purple), 1st Premium (Blue), 2nd Premium (Red), 3rd Premium (White), 4th Premium (Pink)

### **Open Class Deadlines**

Entry Deadline 4:00PM: 2024 2025 Friday, July 26 Friday

Entry Deadline 4:00PM: Friday, July 26 Friday, July 25
Late Entry accepted until 4:00PM: Friday, August 9 Friday, August 8
Changes to existing entries accepted until 6:00PM: Tuesday, August 13 Tuesday, August 12

NO changes will be accepted after that date and time.

### **Kenosha County Fair FAQ's for Exhibitors:**

### Q: Who can enter exhibits?

A: Anyone. However, you must be the owner of and the individual who grew, built, created or raised the exhibit you want to enter.

### Q: What does it cost to enter?

A: It depends on your age and whether you are entering the Open Class or Junior Fair. Please see the admission section of the Premium Book.

### Q: Can I enter an exhibit in more than one department?

A: An individual item can only be entered in one department. Individuals can only enter one item per class number per person.

### Q: What types of awards/ribbons can I win?

A: The types of awards and ribbons vary by department. Ribbons and premiums paid are listed in each section of the Premium Book.

### Q: How are the exhibits judged?

A: There are two types of judging systems used at the Fair – the American and the Danish. Under the American System, the judges evaluate all exhibits in the department and select only one first, one second, one third and so on in each department (Open Class). Under the Danish system, judges evaluate each exhibit on its own merits (not compared to others) and may give more than one first, one second, one third and so on (Junior Fair).

### Q: Where can I get a Premium Book?

A: You can pick a copy of the Premium Book up at the Fair Office, located at 30820 111<sup>th</sup> Street, Wilmot, WI 53192 OR on the website: <a href="https://www.kenoshacofair.com">www.kenoshacofair.com</a>. Entry forms are available online and in the Fair office.

### Q: How do I enter an exhibit?

A: You will need to complete an entry form (either Open Class or Junior Fair). Simply select the Department, Division and Class for each item/animal you want to exhibit. Fill in all of the information required on the entry form and return it to the Fair Office or your organization/club General Leader prior to the deadline. We suggest that you include all items you are intending to exhibit. It is best to enter and not bring an item, rather than pay the late entry fee once the deadline has passed.

### Q: I need more lines than are on the entry form, what should I do?

A: You are permitted to copy the blank entry form if you require additional lines for entry. Please remember to put your name on each additional sheet.

### Q: When do I bring my exhibit to the Fairgrounds?

A: Please refer to the specific department in the Premium Book as well as the charts on page 8 and 32 of the Premium Book. All entries (with the exception of animal entries) must have an entry tag attached to the item.

### Q: Who can I call with questions?

A: You can contact the Fair Office at 262-862-6121. If they cannot answer your question, they will put you in contact with the Department Superintendent.

### Q: What are the rules to enter exhibits?

A: Please see the General Rules for all Exhibitors on page 5 of the Premium Book and additional rules within each department entered.

### Q. Does my entry have to stay at the Fair all week?

A. Yes, all entries must remain at the Fair until official release time. Exhibitors should have their claim tag to pick up item.

### Q. Is there a way for youth to exhibt in the Open Class?

A. Yes! Department 156 allows youth ages 5-17 the opportunity to enter exhibits and compete against Exhibitors in their age bracket. Age brackets are: 5-8, 9-12, and 13-17.

### **General Rules for All Exhibitors:**

Exhibitors are expected to read and understand all these rules prior to submitting an entry for the Fair.

### **Kenosha County Fair Code of Conduct**

Anyone attending the Kenosha County Fair either as an exhibitor, parent, spectator, superintendent, judge or fair official must conduct themselves at all times with honesty and good sportsmanship. Conduct in a competitive environment shall always reflect the highest standards of honor and dignity. This code applies to Junior and Open Class exhibitors. In addition, for livestock exhibits, the Kenosha County Fair adheres to the IAFE National Code of Show Ring Ethics. Detailed rules and regulations are found in the current edition of the Kenosha County Fair Premium book. All Junior Fair exhibitors may not use or possess any alcohol or illegal substances.

Consequences of violating the code of conduct may include: removal from the fairgrounds, suspension, reduction and/or loss of premiums and sale proceeds; loss of future show privileges; or permanent suspension from the Kenosha County Fair. Appeal Process: Appeals must be in writing and state the cause of the appeal and the facts related. The appeal must be received at the Kenosha County Fair Office within fourteen days of notification of the violation. The appeal will be carefully reviewed and a decision made by the Kenosha County Fair Executive Board. This decision will be made within fourteen days of receiving the appeal and will be communicated in writing.

### **OPEN CLASS**

- a. All exhibitors in the Open Class must purchase an i. All judges have been carefully selected. All persons exhibitor's ticket - either an \$20.00 ticket which includes two daily admissions or a \$35.00 ticket which serves as a season ticket and is valid for one admission each of the five days of the Fair. The Open Class charges a fee for child exhibitors ages 5-6 years of age for \$6.00 or 7-11 for \$12.00. This serves as a season ticket and is valid for one admission each of the five days of the Fair.
- b. Lifetime Members of the Kenosha County Fair Association Inc. are not required to purchase an exhibitor's ticket to exhibit entries at the Fair.
- c. All exhibitor tickets are non-transferable and must be used by the exhibitor only.
- d. There are no refunds of exhibitor tickets purchased.
- e. A Junior Fair Exhibitor wishing to enter Open Class can upgrade their Junior Exhibitor Ticket to a Dual Exhibitor ticket for an additional \$5.00. An entry form for both the Junior Fair and Open Class must be submitted by the respective deadline dates.
- f. Open Class entry forms must be received at the Fair Office by 4 PM on the dates expressed on the table of contents page at the bottom. Entry forms arriving by mail need to be postmarked by the aforementioned date. Please address mail to: Kenosha County Fair PO Box 96 Wilmot, WI 53192.
- g. Late entry forms will be accepted after the deadline mentioned in (f), but will be assessed a \$1.00 fee per line item. All entry forms must be received by the Friday before fair.
- h. Errors made on entry forms are the responsibility of the exhibitor. If you wish to correct the error, you may do so. If it is past the deadline date, the late fee of \$1.00 per ticket will apply. Changes may be made through the Tuesday of Fair week. No changes will be accepted after Tuesday of Fair week at 6PM.
- i. Entry tags must be picked up from the office prior to opening day of the Fair. Entry tags, admission and parking passes will not be mailed. Please attach entry tags to entries prior to bringing entries to the Fair.

- making entries accept these judges and agree to abide by their decisions. Any person interfering with judges' deliberations or decisions shall be barred from competing in that particular class. Judges are approved and certified by the Wisconsin Department of Agriculture. All judge's decisions are final.
- k. Animals and articles will remain at the Fair from the date of entry through the close of the Fair. No articles will be removed from the Fair property before 7PM Sunday (walk out only). Vehicles will be allowed on the grounds as of 8PM on the Sunday of the Fair to remove animals/articles. All articles must be removed by noon on the Monday following the last day of the Fair. Any articles not removed will be left at risk of the owner. All exhibits remaining after 3 days will become property of the Kenosha County Fair. Any exhibit not picked up by October 1st will be disposed of. If any exhibitor takes an entry prior to the designated time, that exhibitor will forfeit any and all premiums earned for that year as well as be prohibited from being an exhibitor for a period of one year.
- Entries or animals cannot be dropped off or off loaded if the exhibitor is not listed on the exhibitor list provided by the fair (i.e. If John Doe is going to show a pig but doesn't have an entry form they cannot off load.).
- m. Participation in Kenosha County Fair events, pre-fair judging, meetings or related activities implies exhibitor permission regarding the use and distribution of your image, including but not limited to your name, voice and likeness (image). By attending the events you acknowledge and agree that photographs, video and/or audio recordings may be taken of the exhibitor grants Kenosha County Fair the right to use the images in electronic and/or print distribution both now and in the future.

### **JUNIOR FAIR**

- a. All exhibitors in the Junior Fair must purchase a \$12.00 exhibitor ticket which will serve as a season ticket and is valid for one admission each of the five days of the fair.
- b. All exhibitor tickets are non-transferable.
- c. There are no refunds of exhibitor tickets purchased.
- d. Junior Fair entries are due to the Fair Office by July 1<sup>st</sup> of each year. Please check with the General Leader of your organization/club for the exact date the Fair Entry Forms will be due to the General Leaders. Each General Leader will be required to submit the entries as a group to the Fair Office prior to or on July 1<sup>st</sup>.
- e. Junior Fair entry tags, admission and parking passes can be picked up from the General Leader of each organization/club.
- f. All Junior Fair exhibitors will also be held to any regulations imposed by their organization/club, the Livestock Sales Team, and the Kenosha County Fair Association. Any person in violation of the rules will be subject to disciplinary action deemed appropriate by the aforementioned groups.
- g. Additional Junior Fair rules are stated in the pages prior to the Junior Fair Premium List, page 33.
- h. A Junior Fair Exhibitor wishing to enter Open Class can upgrade their Junior Exhibitor Ticket to a Dual Exhibitor ticket for an additional \$5.00. An entry form for both the Junior Fair and Open Class must be submitted by the respective deadline dates.
- i Parking is free in the general parking area. Exhibitors may purchase a season reserved parking ticket for \$25.00.
- j. The Fair Association will take every precaution for the safekeeping of all stock or articles on exhibition after the arrival and arrangement, but the Association will not be responsible for any loss or damage that may occur.
- k. After judging has taken place, the exhibitor's name attached to the animal or article may be exhibited.
- I. As deemed necessary, the Fair Association reserves the right to assign or alter space in buildings.
- m. Animals and articles will remain at the Fair from the date of entry through the close of the Fair. No articles will be removed from the Fair property before 7PM Sunday (walk out only). Vehicles will be allowed on the grounds as of 8PM on the Sunday of the Fair to remove animals/articles. All articles must be removed by noon on the Monday following the last day of the Fair. Any articles not removed will be left at risk of the

- owner. All exhibits remaining after 3 days will become property of the Kenosha County Fair. Any exhibit not picked up by October 1st will be disposed of.
- n. Entries or animals cannot be dropped off or off loaded if the exhibitor is not listed on the exhibitor list provided by the fair (i.e. If John Doe is going to show a pig but doesn't have an entry form they cannot off load.).
- o. All judges have been carefully selected. All persons making entries accept these judges and agree to abide by their decisions. Any person interfering with judges' deliberations or decisions shall be barred from competing in that particular class. Judges are approved and certified by the Wisconsin Department of Agriculture. All judges decisions are final.
- p. If necessary, the starting time of any event may be adjusted.
- q. Premiums will be paid as soon as possible after the close of the Fair.
- r. Camping space is available for exhibitors and vendors. Fees apply and space must be reserved and paid for on our website (www.kenoshacofair. com) or in the Fair Office. Camping reservations for 2024 will remain that previous year campers who placed a deposit can have first chance to reserve and then will open to all starting June 1st. Following this year, camping reservations can be made 1 year in advance at a first come first serve basis. Campers will be assigned a parking space by the Fair Office. Anyone not listed on your registration for your site or are staying in barns over night will be required to have a wristband issued by the Kenosha County Fair Police.
- s. The official Fair Veterinarian is Bristol Veterinary Service, Dr. Randy Borri. Dr. Borri and/or his staff will be at the fairgrounds each day, although not at a set time each day. If you have an animal that you would like the veterinarian to check when they are on the grounds, please leave the information with the Fair Office. The Fair Office will communicate your request to the veterinarian. The veterinarian will check your animal the next time he/she is on the fairgrounds. However, if any treatment is administered, the exhibitor will be responsible for the costs of the treatment. If the veterinarian treats your animal, and it will be sold in the Youth Livestock Sale or Small Animal Sale, you will need to come to the Fair Office and fill out the appropriate treatment form. If an animal needs to be checked immediately, it is the responsibility of the exhibitor to contact their own veterinarian for any attention or treatment.

### General Rules/Information of the Kenosha County Fair Association:

- No alcoholic beverages are allowed to be brought onto the Fairgrounds. No open containers shall be brought into the exhibit barns.
- 2. The public is notified that the law gives the Fair Association full jurisdiction and control of the Fairgrounds.
- 3. All space for the erection of booths must be secured from the Kenosha County Fair Association at rates specified and must be paid in advance.
- 4. The Kenosha County Fair Association requires all people entering the grounds to pay an admission fee. This applies to Fair Officials, employees, exhibitors, concessionaires and fair guests. No refunds will be given on advance sale or daily tickets. Upon leaving the fairgrounds, a wristband can be secured to your wrist, ensuring same day re-entry. Any person losing their admission ticket will be required to purchase a new ticket.
- 5. Lifetime Members of the Kenosha County Fair Association are admitted to the Fairgrounds at no cost

- by showing their Lifetime Pass and a photo ID. Lifetime Passes are not transferable. Any Lifetime Member who allows another individual to use their pass to gain admission to the Fair will risk their membership in the Association and the pass for that year will be confiscated.
- 6. The distribution of advertising materials on the grounds is not permitted. The tacking or posting of any advertisements, bill, posters, etc. other than within the space occupied by the exhibitor is prohibited. Anyone violating this rule is subject to a fine and/or removal from the Fairgrounds as Fair Officials determine.
- 7. The Kenosha County Fair Association reserves the right to change any of the General Rules and Regulations as necessary to ensure the safety of both exhibitor, employees, volunteers, and guests. It is the expectation of the Kenosha County Fair Association that all actions, displays and/or behaviors will promote a safe family experience and anything deemed to be inappropriate by the Fair Association will be grounds for removal and disqualification from the Kenosha County Fair.

### STATE RULES AND REGULATIONS

AGRICULTURAL, TRADE & CONSUMER PROTECTION
Chapter ATCP 160 Subchapter 1 – General Requirements and Definitions

Please visit https://docs.legis.wisconsin.gov/code/admin\_code/atcp/140/160/Title for the most up to date rules/regulations. A copy can always be given at the Fair Office if needed.

### STATE, COUNTY AND DISTRICT ANIMAL HEALTH REQUIREMENTS

Exhibitors at County and District Fairs are required to comply with all of the statutory and regulatory provisions of the State of Wisconsin relating to animal health. All exhibitors must comply with the provisions set forth below.

If a fair or livestock exhibition lasts more than 24 hours, the sponsors shall appoint a licensed veterinarian to conduct a daily inspection of all livestock at the fair or exhibition. The veterinarian shall review all records and test results required under ATCP 11.62. If a fair or exhibition lasts less than 24 hours, all records or test results required under the ATCP 11.62 shall be reviewed by a licensed veterinarian or by the show chairperson.

The attending veterinarian shall conduct such tests and examinations as may

be necessary to determine the disease status of any animal and shall exclude or cause the removal of any animal afflicted with or suspected of being afflicted with any contagious, infectious or communicable disease.

This is a summary of DATCP animal health requirements for exhibition only. These requirements may change due to animal disease emergencies in Wisconsin or other states. It is always advisable to check with the Division of Animal Health (608-224-4872) for the most recent health requirements when planning to exhibit animals. Animals meeting exhibition requirements may not meet all import or movement requirements for other purposes.

Please visit https://datcp.wi.gov/Pages/Programs\_Services/FairsShowsSpecialEvents.aspx for the most up to date requirements overall and for each breed. A copy can always be given at the Fair Office if needed.

# 2024 and 2025 OPEN CLASS CHECK IN AND JUDGING/SHOW SCHEDULE

Open Fair Department	Check-In Time	Judging Time	Judging Location
101 – Dairy Cattle	Tuesday, 5 - 9PM Wednesday, prior to 8AM	Friday, 8:30AM	Show & Sale Arena
102 – Beef Cattle	Tuesday, by 8PM	Thursday,9:30AM	Show & Sale Arena
103 – Swine	Tuesday, by 3PM	Wednesday, 9AM	Show & Sale Arena
104 – Sheep	Tuesday, by 6PM	Wednesday, approx. 3:00PM (following the Swine Show)	Show & Sale Arena
105 – Goats	Tuesday, by 9PM	Thursday, approx. 3:30PM (following the Beef Show)	Show & Sale Arena
107 – Poultry	Tuesday, 5 – 9PM	Thursday, approx. 1PM (following Junior Poultry Show)	Tent north of Poultry Barn
108 – Rabbits	Tuesday, 5 – 9PM	Friday, approx. 1PM (following Junior Rabbit Show)	Tent north of Rabbit Barn
114 – Plants and Soil Science	Tuesday, 2PM - 7PM	Wednesday, 9AM	Open Class Building
115 – Flowers and Plants – Divisions A - B	Tuesday, 2PM – 7PM	Wednesday, 9AM	Open Class Building
115 – Flowers and Plants – Division C	Friday, 8AM – Noon	Friday, 1PM	Open Class Building
116 – Natural Sciences	Tuesday, 2PM - 7PM	Friday, 1PM	Open Class Building
118 – Arts & Crafts	Tuesday, 2PM - 7PM	Wednesday, 9AM	Open Class Building
120 – Photography	Tuesday, 2PM - 7PM	Wednesday, 9AM	Open Class Building
125 – Foods and Nutrition - Divisions A – F - Division G - Division H - Division I	Wednesday, 2PM - 7PM Tues/Wed 2PM – 7PM Friday, 9AM – Noon Friday, 10:30AM – 12:30PM	Thursday, 9AM Thursday, 9AM Friday, 1PM Friday, following Division H	Open Class Building
126 – Clothing	Tuesday, 2PM - 7PM	Wednesday, 9AM	Open Class Building
127 – Quilting	Tuesday, 2PM - 7PM	Wednesday, 9AM	Open Class Building
128 – Knitting and Crocheting	Tuesday, 2PM – 7PM	Wednesday, 9AM	Open Class Building
129 – Home Furnishings (Woodworking under this department now)	Tuesday, 2PM - 7PM	Wednesday, 9AM	Open Class Building
156 – Youth	Wednesday, 2PM – 5PM	Wednesday, 6PM	Open Class Building

### OPEN CLASS DEPARTMENT 150 - SPECIALS

All entries in Department 150 - Specials must be received by the date and time listed below. All entries will be released on Sunday of Fair week at 7PM (walk out only), 8PM (vehicles allowed on grounds).

DIVISION S - Fair Theme Exhibit by Department 2024 – Hay Bales & Cow Tails 2025 – Let the Good Times Grow

### 2024 SPECIALS

Premiums:

1st - \$50.00 2nd - \$25.00 3rd - \$15.00 4th - \$10.00

### Class #

- Plants and Soil Science Create a cow made with at least 5 fruits and/or vegetables and/or herbs. It's tail must be made from herbs. May be purchased or grown by exhibitor. No larger than 18" x 18" and must be easily moveable. Exhibit accepted Tuesday of fair week: 2PM - 7PM in the Open Class Building
- 2. Flowers and Plants 'Tails of Ribbon' Construct a Flower Girl Bouquet with tails of ribbon (note the use of ribbon here is an exception to the general bouquet and arrangement rules. Other rules for Department 115, Division C will apply). All flowers must be grown by the exhibitor with the addition of purchased ribbons. Bouquet may be displayed in a water vessel or vase but must be bound so may be easily removed to be handheld. Exhibit accepted Friday of fair week: 8AM Noon in the Open Class Building
- 3. Arts & Crafts Draw a picture of a cow, with or without a hay bale and fill it in using "Zentangle". The exhibit should be no larger than 11" x 14", framed and ready to hang. Exhibit accepted Tuesday of fair week: 2PM 7PM in the Open Class Building
- 4. Photography Appropriate "Tail End" of any subject. Must follow the rules in the Photography Department 120. Must be 8" x 10", mounted on a 14" x 14" black mounting board. Exhibit accepted Tuesday of fair week: 2PM 7PM in the Open Class Building
- Foods & Nutrition Hay Bales & Cow Tails Chocolate chip coffee cake - designate kind. Exhibit accepted Wednesday of fair week: 2PM – 7PM in the Open Class Building
- 6. Knitting and Crocheting Knit or crochet a stuffed animal toy cow suitable for a toddler. Exhibit accepted Tuesday of fair week: 2PM – 7PM in the Open Class Building
- 7. Clothing Black and White Apron
  Exhibit accepted Tuesday of fair week: 2PM 7PM in the
  Open Class Building
- Home Furnishings Wreath representing the Fair Theme
   Hay Bales and Cow Tails. Exhibit accepted Tuesday of fair week: 2PM – 7PM in the Open Class Building

### 2025 SPECIALS

Premiums:

1st - \$50.00 2nd - \$25.00 3rd - \$15.00 4th - \$10.00

### Class #

- Plants and Soil Science Display of 5 tomatoes, any one variety, grown by exhibitor in 5 gradual sizes (small to large, unripe to ripe) in a basket or box. Packing materials only will be allowed (to keep tomatoes from rolling). Exhibit accepted Tuesday of fair week: 2PM - 7PM in the Open Class Building
- 2. Flowers and Plants 'Teacup Garden' (search Pinterest for general idea) Prepare this exhibit like a Department 115, Division B mini dish garden. Must include at least one live plant potted in soil in a common sized teacup and saucer. May include additional flowers, plants, and/or accessories but all must be contained within the cup and/or saucer. Any and/or all materials in this exhibit may be purchased or from your own gardens or collections. Exhibit accepted Tuesday of fair week: 2PM 7PM in the Open Class Building
- 3. Arts & Crafts Make a garden stepping stone with a floral motif. Stone should be no larger than a 10" x 10" square or 10" circle. No kits allowed. Exhibit accepted Tuesday of fair week: 2PM 7PM in the Open Class Building
- 4. Photography Series of 4 images (no less than 4" on any side) depicting stages of growth of any subject. Must follow the rules in the Photography Department 120. Must be 4 separate photos, mounted on a 14" x 14" black mounting board. Exhibit accepted Tuesday of fair week: 2PM 7PM in the Open Class Building
- 5. Foods & Nutrition Let the Good Times Grow Savory yeast bread with garlic, onion, or other savory herbs/spices designate kind. Exhibit accepted Wednesday of fair week: 2PM 7PM in the Open Class Building
- 6. Knitting and Crocheting Knit or crochet a scarf at least 60" long (not including length of any fringe). Exhibit accepted Tuesday of fair week: 2PM – 7PM in the Open Class Building
- 7. Clothing Child's clothing item with a feature to allow for growth. Exhibit accepted Tuesday of fair week: 2PM 7PM in the Open Class Building
- 8. Home Furnishings Set of Four Different Homemade Birthday cards, one each for the following age groups: toddler, child, adult, senior adult. Exhibit accepted Tuesday of fair week: 2PM 7PM in the Open Class Building

### **OPEN CLASS PREMIUM LIST**

### **OPEN CLASS DEPARTMENT 101 - DAIRY CATTLE**

- A. Hour of Judging Friday 8:30AM
- B. Dairy Cattle (Grade and Registered)
- C. Order of Judging: 1st Holstein, 2nd Guernsey, 3rd Ayrshire, 4th Brown Swiss, 5th Jersey
- D. See Definitions ATCP 160.08 in front of book
- E. All entries must be in assigned barn by Wednesday prioir to 8AM.
- F. Release time: Sunday 7PM (walk out only) & 8PM (vehicles)
- G. Stall Fee \$1.00 per head
- H. Refer to Animal Health Requirements in front of book

### **Division Letter:**

A - Holstein/Red-White D - Brown Swiss
B - Guernsey E - Ayrshire
C - Jersey F - Milking Shorthorn

C - Jersey F - Milking Snortnorn

Premiums: 1st - \$13.50 2nd - \$10.50 3rd - \$9.00 4th - \$7.50 Class #:

Bull calf, Spring
 Heifer calf, Winter
 Heifer calf, Spring
 Heifer calf, Fall

Premiums: 1st - \$15.00 2nd - \$12.00 3rd - \$10.50 4th - \$9.00

5. Heifer calf, Summer yearling6. Heifer calf, Spring yearling

8. Heifer calf, Fall yearling 9. Unfreshened Two-Year Old

7. Heifer calf, Winter yearling

Premiums: 1st - \$18.00 2nd - \$15.00 3rd - \$12.00 4th - \$9.00

10. Junior Two-Year Old 11. Senior Two-Year Old

Premiums: 1st - \$21.00 2nd - \$18.00 3rd - \$15.00 4th - \$12.00 12. Cow, 3 years 13. Cow, 4 years

Premiums: 1st - \$27.00 2nd - \$24.00 3rd - \$21.00 4th - \$18.00 14. Cow, 5 years 16. Cow, 7 years and older

15. Cow, 6 years

Premiums: 1st - \$21.00 2nd - \$18.00 3rd - \$15.00 4th - \$12.00 17. Dry Cow, 3-year old 19. Dry Cow, 5 years and older

18. Dry Cow, 4-year old

Premiums: 1st - \$18.00 2nd - \$15.00 3rd - \$12.00 4th - \$9.00

20. Produce of Dam 21. Dam and Offspring

Premiums: (Trophies)

22. Get of Sire – three animals of any age (not more than one may be a bull) which are the offspring of the same bull. The name of the sire shall be designated by the exhibitor. The animals need not be owned by a single exhibitor.

Trophies and Awards
Champion Male (Holstein only)
Junior Champion (for each breed exhibited)
Senior Champion (for each breed exhibited)
Grand Champion (for each breed)
Supreme Champion Overall (all breed winners compete)

### **DAIRY FUTURITY**

This show will take place at 2PM on Friday during the Dairy Show. Dairy Futurity is open to children 10 years of age and under NOT exhibiting in the Junior Show. The participant must be assisted by the calf owner, family member, or a Junior Fair Exhibitor at least 15 years of age during the show.

Children may exhibit one dairy calf of any breed, born between May 1st and June 15th of the current year. Both the calf and handler should be dressed in a costume with the theme aimed towards the promotion and/or consumption

of dairy products. All calves are to be at the fairgrounds by NOON on Thursday of Fair. Participants must notify superintendents of entry by August 1st of the current Fair year.

The participant is judged on how well he or she presents the calf (i.e. how well calf leads and is groomed - no body clipping required). The participants are also judged on how well his or her theme promotes milk and milk based products, as well as the having opportunity to drink a carton milk (which will be provided).

The winner(s) will receive a trophy.

### **OPEN CLASS DEPARTMENT 102 - BEEF CATTLE**

- A. Hour of Judging Thursday 9:30AM
- B. See Definitions ATCP 160.08, in front of book
- Breed Purebreds only; non-purebred heifers should register as a crossbred heifer.
- D. Release time Sunday 7PM (walkout only) & 8PM (vehicles)
- E. All entries must be in assigned beef barn by Tuesday between 12-8PM.
- F. Stall Fee = \$1.00 per head
- G. Refer to Animal Health Requirements in front of book.
- H. A Junior Fair heifer can be shown by another non-Junior Fair exhibitor
- Grooming equipment: Each exhibitor will be allowed a rice brush, a curry comb, a scotch comb, clippers, blower and one grooming chute.
- Grooming materials: Final Bloom, Flare or Kleen Sheen. No other products allowed.

### **Division Letter:**

A - Herefords E - Simmental
B - Shorthorns F - Crossbred
C - Angus G - Any Other Breed

D - Charolais

Premiums: 1st - \$13.50 2nd - \$10.50 3rd - \$7.50 4th - \$5.00

Class #:

1. Bull calf, Junior 2. Bull calf, Senior

Premiums: 1st - \$18.00 2nd - \$15.00 3rd - \$12.00 4th - \$9.00

3. Bull, Summer yearling 4. Bull, Junior yearling

Premiums: 1st - \$21.00 2nd - \$18.00 3rd - \$15.00 4th - \$12.00

5. Bull, Senior yearling

Premiums: 1st - \$18.00 2nd - \$15.00 3rd - \$12.00 4th - \$9.00

 $\hbox{6. Prospect Steer-junior calf (born in March or April of exhibit year)}\\$ 

7. Prospect Steer – senior calf (born in Jan or Feb of exhibit year)

Premiums: 1st - \$13.50 2nd - \$10.50 3rd - \$7.50 4th - \$5.00 8. Heifer, calf junior 9. Heifer, calf senior

Premiums: 1st - \$18.00 2nd - \$15.00 3rd - \$12.00 4th - \$9.00 10. Heifer, Summer yearling

Premiums: 1st - \$21.00 2nd - \$15.00 3rd - \$12.00 4th - \$9.00

Premiums: 1st - \$21.00 2nd - \$18.00 3rd - \$15.00 4th - \$12.00

12. Heifer, Senior yearling

11. Heifer, Junior yearling

Premiums: 1st - \$21.00 2nd - \$12.00 3rd - \$9.00 4th - \$6.00

13. Cow, over 2 years

Premiums: 1st - \$15.00 2nd - \$12.00 3rd - \$9.00 4th - \$6.00

16. Pair of calves, (1 bull, 1 heifer)

14. Junior Get of Sire

15. Senior Get of Sire

Champion Bull Overall & Champion Female Overall (Ribbon)

### **Division Letter: H - MARKET CLASSES**

A. Beef breeds, Crossbred beef, Dairy beef crosses and Dairy beef

B. All breeds shown together

Premiums: 1st - \$13.50 2nd - \$10.50 3rd - \$7.50 4th - \$5.00 Class #:

1. Steer, Senior calf

2nd - \$12.00 3rd - \$9.00 4th - \$6.00 Premiums: 1st - \$15.00

2. Steer, Summer yearling 3. Steer, Junior yearling

Reserve Champion & Grand Champion (Ribbon)

### **OPEN CLASS DEPARTMENT 103 - SWINE**

- A. Hour of Judging Wednesday at 9 AM
- B. All entries must be in assigned pens by Tuesday at 3 PM. Weigh-in will begin at 3:30PM.
- C. Refer to Animal Health Requirements in front of book.
- D. All Swine exhibited must have Health papers as required from veterinarian.
- E. Registry paper must be presented to Superintendent
- F. See Definitions ATCP 160.08 in front of book.
- G. Release time 7PM (walk out only) & 8PM (vehicles) Sunday
- H. Pen Fee \$1.00 per head
- Exhibitor tag must be presented to Superintendent for all Open Class swine at unloading
- J. Premise ID must be submitted to Superintendent for all Open Class swine before unloading

### **Division Letter: A - MARKET**

Premiums: 1st - \$9.00 2nd - \$7.50 3rd - \$6.00 4th - \$4.50

### Class #:

5. Yorkshire 1. Duroc 2. Chester White 6. Berkshire 3. Spotted Poland 7. All Other Breeds 4. Hampshire 8. Crossbred

### **OPEN CLASS DEPARTMENT 104 - SHEEP**

- A. Hour of Judging Wednesday at 3 PM
- B. All animals must be in place by 6PM Tuesday night of the Fair.
- C. Registered Columbia, Corriedale, Ramboillet and Targhee shall be shown with two inches of wool or less. All meat breeds shall have been completely shorn not more than 2 months not less than 2 weeks prior to show date.
- D. Sheep must bear Scrapie tags.
- E. All animals entered must be owned by exhibitors. Ownership must be checked by superintendent.
- F. See Definitions ATCP 160.08 in front of book
- G. Release time: 7:00 PM (walk out only) & 8:00 PM (vehicles) Sunday
- H. Pen Fee \$1.00 per head
- I. Refer to Animal Health Requirements in front of book

### **Division Letter:**

A - Shropshire G - Dorset B - Corriedale H - Oxford

I - Dorset Advantage C - Cheviot D - Southdown J - Any other breed

E - Hampshire K - Natural color - any other breed

F - Suffolk

2nd - \$6.00 Premiums: 1st - \$7.50 3rd - \$4.50 4th - \$3.00

8. Yearling Ewe

10. Mature Ewe

12. Exhibitor Flock

11. Get of Sire

9. Pen of 2 yearling Lambs,

bred and owned by exhibitor

Class #:

1. Spring Ram Lamb 2. Fall Ram Lamb

Pen of 2 Ram Lambs,

bred and owned by exhibitor

4. Yearling Ram 5. Spring Ewe Lamb

6. Fall Ewe Lamb 7. Pen of 2 Ewe Lambs,

bred and owned by exhibitor

Champion Ram & Champion Ewe (Ribbon)

### **Division Letter: K - MARKET CLASS**

- A. All breeds shown together may be Purebred, Crossbred or Grades
- Only whether lambs or ewe lambs not shown in breeding classes are

Premiums: 1st - \$7.50 2nd - \$6.00 3rd - \$4.50 4th - \$3.00

Class #:

1. Market lamb 2. Pen of market lambs

### **OPEN CLASS DEPARTMENT 105 - GOATS**

- A. Hour of Judging Thursday afternoon following the Beef Show in the Show & Sale Arena.
- B. Refer to Animal Health Requirements in front of book.
- C. All goats must be in place by Tuesday, 9PM.
- D. Pen fee \$1.00 per head.
- E. All animals entered must be owned by exhibitors at the close of entries. Registration and ownership will be checked by superintendent.
- Rules governing livestock exhibitors listed previously in this book will apply.
- G. See definitions ATCP 160.08 in front of book.
- H. Goats will full natural horns may not be entered unless full natural horns are standard for a specific breed (i.e. Market Breeding Stock Does). Dairy goats must be neatly disbudded or dehorned (if not naturally polled) and scurs should be less than 2 inches. Goat superintendent reserves the right to disqualify, remove or isolate goats deemed unsafe.
- Junior Fair livestock have priority to a pen/stall at the Fair. Open Class will be allowed to have the remaining. If there is no room to house animals, the open class animals cannot stay at the Fair. You may have to reduce entries. Stall fees will be reimbursed.
- Release time 7PM (walk out only) and 8PM (vehicles) on Sunday.

Age Classification for Current Year:

Junior Doe Kid: Born May of current year or after

Intermediate Doe Kid: Born March – April of current year Senior Doe Kid: January - February of current year

**Junior Yearling:** Born August 1 – December 31 of two preceding exhibit years Senior Yearling: Born before August 1 two years preceding exhibit year and

less than 24 months of age

### **Dairy Breed Classes**

### **Division Letter:**

A - Alpine G - Nubian B - Oberhasli H - Recorded Grade C - Lamancha I - Toggenburg J - Any Other Breed D - Saanen

E - Nigerian Dwarf (Guernsey, Pygmy, Mini Breeds)

F - Sable

### Animals in classes 1-5 must not have ever freshened

Premiums: 1st - \$6.00 2nd - \$4.50 3rd - \$3.00 4th - \$2.00 Class #:

- 1. Junior Doe Kid
- 2. Intermediate Doe Kid

Premiums: 1st - \$7.50 3. Senior Doe Kid)	2nd - \$6.00	3rd - \$4.50	4th - \$3.00
Premiums: 1st - \$6.00 4. Junior Yearling Doe	2nd - \$4.50	3rd - \$3.00	4th - \$2.00
Premiums: 1st - \$7.50 5. Senior Yearling Doe	2nd - \$6.00	3rd - \$4.50	4th - \$3.00

### Animals in classes 6-10 must have freshened

Premiums: 1st - \$7.50 2nd - \$6.00 3rd - \$4.50 4th - \$3.00

- 6. Yearling Milker Doe, under 2 years in milk
- 7. Junior Milker Doe, 2 years and under 3
- 8. Senior Milker Doe, 3 years and under 4
- 9. Mature Milker Doe, 4 years and under 5
- 10. Senior Aged Doe, 5 years and over

### **Market Breeding Doe Classes**

Premiums: 1st - \$6.00 2nd - \$4.50 3rd - \$3.00 4th - \$2.00

### Division #:

K - Boer

- L Any other Market Breed (Kiko, Spanish, Boer, Texmaster/Genemaster, Kinder, Tennessee Meat Goat, Savannah, Myotonic)
- M Any other Crossbred Market (up to 50% dairy breed allowed)

### Class #:

- 1. Breeding Doe Doeling (under 12 months)
- 2. Breeding Doe Yearling (12 24 months)
- 3. Breeding Doe Aged Doe (24 months and above)

After each breed a Champion and Reserve Champion of Breed will be chosen (Ribbons)

Grand & Reserve Grand Champion of Show (Ribbons)

### OPEN CLASS DEPARTMENT 107 - POULTRY

- A. Hour of Judging Thursday approximately 1PM.
- Exhibitors may enter only one entry in each class number for each division.
- C. All varieties are as recognized and defined by the Standard of Perfection.
- D. Poultry entries will be accepted between 5 PM and 9 PM on Tuesday.
- E. No Open Class poultry qualifies for Small Animal Sale or will be sold at the Fair.
- F. Water dishes and feed cups will be provided. Exhibitors are urged to periodically check on their exhibits.
- G. Refer to Animal Health Regulations in the front of this book.
- H. Definitions of types of birds listed below.
- I. BIRDS WILL NOT BE PENNED WITHOUT PAPERS. Pullorum Typhoid Free Certificates required. Birds residing outside Wisconsin must have Pullorum papers, Premise ID and a 9-3 Form or Veterinary Inspection Certificate.
- J. Release time 7:00 PM (walk out only) & 8:00 PM (vehicles) Sunday
- K. Pen Fee \$0.50 per head.
- L. All poultry over 4 months of age and turkeys over 6 months of age, shall be accompanied by documentation of a negative test for Pullorum-Typhoid conducted within 90 days of arrival at the Fair or originate from a flock designated as "U.S. Pullorum-Typhoid Clear". The test for turkeys is different than for chickens and must be done by someone certified to test turkeys or a veterinarian.

- M. Judges' decision is final once awards are presented to exhibitor.
- N. Age classifications. The date of hatching for determining the distinction between young and old is January 1st of the exhibit year. Age classification and Poultry categories are as follows:

	OI	LD	YOU	JNG
	Male	Female	Male	Female
Chickens	Cock	Hen	Cockerel	Pullet
Ducks	Old Drake	Old Duck	Young Drake	Young Duck
Geese	Old Gander	Old Goose	Young Gander	Young Goose
Turkeys	Old Tom	Old Hen	Young Tom	Young Hen
Pigeons	Old Cock	Old Hen	Young Cock	Young Hen

### **Division: A - TURKEY**

Class No.

Premiums: 1st - \$2.25 2nd - \$1.75 3rd - \$1.50 4th - \$1.25

Old Tom	Old Hen	Young Tom	Young Hen	
1	2	3	4	Beltsville Small White
5	6	7	8	Black
9	10	11	12	Bourbon Red
13	14	15	16	Bronze
17	18	19	20	Narragansett
21	22	23	24	Royal Palm
25	26	27	28	Slate
29	30	31	32	White Holland (Commercially known as Broad White or Large Whites)
33	34	35	36	Any Other Turkey

### **Division: B - DUCKS**

Class #

Class #					
Premiums:	1st - \$2.2	2nd - 9	\$1.75	3rd - \$1.50	4th - \$1.25
Old Drake	Old Duck	Young Drake	Young Du	ick	
Heavy Weight					
1	2	3	4	Aylesb	ury
5	6	7	8	Musco	vy
9	10	11	12	Pekin	
13	14	15	16	Rouen	
17	18	19	20	Any Ot	her Heavy Weight
Medium Weigh					
21	22	23	24	Cayuga	a
25	26	27	28	Buff	
29	30	31	32	Swedis	
33	34	35	36	Creste	-
37	38	39	40	Any Oth	ner Medium Weight
Light Weight	40	40		-	
41	42	43	44	Runne	=
45	46	47	48	Campl	
49	50	51	52	Magpi	
53	54	55	56		Harlequin
` 57	58	59	60	Any Ot	her Light Weight
Bantam Duck					
61	62	63	64	Call, w	
65	66	67	68		her Call
69	70	71	72	Mallar	<del></del>
73	74	75	76	East In	
77	78	79	80	Any Ot	her Bantam Duck

Division: C -	GEESE				Continental				
Class #					89	90	91	92	Polish
Premiums:	1st - \$2.25	2nd -	\$1.75 3r	d - \$1.50 4th - \$1.25	93	94	95	96	Hamburg
					97	98	99	100	Campine
Old Gander	Old Goose Y	oung Gander	r Young Goose		101	102	103	104	Any other APA
Heavy Weight									recognized
1	2	3	4	African					Continental Class
5	6	7	8	Embden					
9	10	11	12	Toulouse	All Other Stand	ard Breeds	}		
13	14	15	16	Any Other Heavy Weight	105	106	107	108	Sumatra
					109	110	111	112	Phoenix
Medium Weigl	ht				113	114	115	116	Ameraucana
17	18	19	20	American Buff	117	118	119	120	Any other APA
21	22	23	24	Pilgrim	1				recognized Standard
25	26	27	28	Saddleback Pomeranian					Breeds
29	30	31	32	Sebastopol					(example: Yokohamas)
33	34	35	36	Any Other Medium Weight	1				
				,	Division: E - B	A NITA BA OI	HOVENC		
Light Weight					!	AN IAWI G	IIUNENO		
37	38	39	40	Chinese, brown	Class #	1 ቀን ባለ	- Ond (t	1 75	3rd - \$1.50 4th - \$1.25
41	42	43	44	Chinese, white	Premiums:	181 - \$2.23	5 2nd - \$	1.75	3rd - \$1.50 4th - \$1.25
45	46	47	48	Canada	O D I				
49	50	51	52	Egyptian	Game Bantam			<b>5</b>	
53	54	55	56	Tuffed Roman	Cock	Hen	Cockerel	Pullet	
57	58	59	60	Any Other Light Weight	1	2	3	4	Modern
31	50	33	00	Any Other Light Weight	5	6	7	8	Old English
Division: D -	I ADCE EOM				9	10	11	12	American Game
Class #	LANUE FUW	L			13	14	15	16	Any Other Game
	1st - \$2.25	2nd -	¢1.75 2r	d - \$1.50 4th - \$1.25	1				
Cock	Hen	Cockerel	Pullet	u - \$1.50 4ui - \$1.25	Single Comb Cl				
American	пен	COCKETE	rullet		17	18	19	20	Leghorns
	n	2	4	White Dumouth Dook	21	22	23	24	Japanese
1	2	3	4	White Plymouth Rock	25	26	27	28	New Hampshire
5	6	7	8	Any other color -	29	30	31	32	Plymouth Rocks
•	40	4.4	40	Plymouth Rock	33	34	35	36	Rhode Island Red
9	10	11	12	Wyandotte – White	37	38	39	40	Austrolorp
13	14	15	16	Wyandotte – Any other	41	42	43	44	Any other APA
17	18	19	20	Rhode Island Red					recognized SCCL
21	22	23	24	Jersey Giants					(example: Dutch, Delawares)
25	26	27	28	New Hampshire					
29	30	31	32	Any other APA	Rose Comb Cle	an Legged			
				recognized American	45	46	47	48	Belgian Bearded
				(examples: Dominiques, Buckeyes, Javas)					D'Anvers
Asiatic				Sub-refeet, earlier	49	50	51	52	Leghorns
33	34	35	36	Light Brahmas	53	54	55	56	Rhode Island Red
37	38	39	40	Buff Brahmas	57	58	59	60	Rosecombs
41	42	43	44	Any other color Brahmas	61	62	63	64	Sebrights
45	46	47	48	Cochins	65	66	67	68	Wyandottes - Black
49	50	51	52	Langshan	69	70	71	72	Wyandottes – White
53	54	55	56	Any other color APA	73	74	75	76	Wyandottes – Any other
33	UT	55	30	recognized Asiatic	77	78	79	80	Any other APA
				recognized Asiatic	!	70	70	00	recognized RCCL
English									(example: Hamburgs)
57	58	59	60	Orpingtons					
61	62	63	64	Australorps	Any other Com	b Clean Le	gged		
65	66	67	68	Cornish	81	82	83	84	Ameraucana
					85	86	87	88	Cornish
69	70	71	72	Any other APA	89	90	91	92	Polish
				recognized English	93	94	95	96	Any other APA
Maditawanaa	_								recognized AOCCL
Mediterranear		75	70	\\/\aito					(example: Sumatras,
73 77	74	75 70	76	White Leghorns					Houdans, Araucanas)
77	78	79	80	Brown Leghorns					
81	82	83	84	Minorcas					
85	86	87	88	Any other APA					
				recognized Mediterranean					
				(examples: Sicilian, Butter- cups, Andulusians, Anconas)					
				, , ,					13

Feather Legg	ed			
97	98	99	100	Brahmas
101	102	103	104	Cochins, white
105	106	107	108	Cochins, black
109	110	111	112	Cochins, buff
113	114	115	116	Any other Cochins
117	118	119	120	Silkies, whites
121	122	123	124	Any other Silkies
125	126	127	128	Langshans
129	130	131	132	Belgian D 'Uccle,
				Mille Fleur
133	134	135	136	Any other Belgian
				D 'Uccle
137	138	139	140	Any other APA
				recognized Feather
				Legged
				(example: Faverolles, Sultans)

### **Division: F - PIGEONS**

CI	ass	#
u	ass	#

Premiums:	1st - \$2.2	5 2nd - \$	1.75 3rd	- \$1.50 4th - \$1.25
Old Tom	Old Hen	Young Tom	Young Hen	
1	2	3	4	Performing or Sporting Breeds
5	6	7	8	Utility Breeds
9	10	11	12	Fancy Breeds

### **Division: G - HELMETED GUINEA FOWL**

Class #

Premiums:	1st - \$2.25	2nd -	\$1.75	3rd - \$1.50	4th - \$1.25
Cock	Hen	Cockerel	Pullet		
1	2	3	4	Lavende	er
5	6	7	8	White	
9	10	11	12	Pearl	

### **OPEN CLASS DEPARTMENT 108 - RABBITS**

- A. Hour of Judging Friday, following Junior Fair Judging (approximately 1:00 PM)
- B. All entries must be in cages between 5PM and 9PM on Tuesday.
- C. Unlimited exhibits per exhibitor. Only one entry per class number. Breed of rabbit must be given on entry tag.
- D. Adult attendants will feed and water all rabbits. All dishes will be provided, no other dishes allowed. If you desire a water bottle for your rabbit, you will be allowed to bring your own. Exhibitors are to periodically check their rabbits.
- E. All rabbits must be tattooed before Tuesday of the fair.

- F. All varieties are as recognized and defined by the Standard of Perfection.
- G. All exhibitors must be present for judging.
- H. Release time: 7PM (walk out only) & 8PM (vehicles) Sunday
- I. Pen Fee \$0.50 per head
- J. No open class rabbits qualify or will be sold at the Small Animal Sale.
- K. All exhibitors must provide their own feed.

Premiums for Divisions A-E:

1st - \$2.25 2nd - \$1.75 3rd - \$1.50 4th - \$1.25

### Division: A - WOOLY:

Buck	Doe	Buck	Doe	
Over 6mo.	Over 6 mo.	Under 6 mo.	Under 6 mo.	
1	2	3	4	Angora
5	6	7	8	Fuzzy Lop
9	10	11	12	Lionhead
13	14	15	16	Wooly Jersey

### Division: B - FANCY:

Buck	Doe	Buck	Doe	
Over 6mo.	Over 6 mo.	Under 6 mo.	Under 6 mo.	
1	2	3	4	Angora
5	6	7	8	Britania Petite
9	10	11	12	Czech Frosty
13	14	15	16	Dutch
17	18	19	20	Dwarf Hotot
21	22	23	24	Florida White
25	26	27	28	Harlequin
29	30	31	32	Havana
33	34	35	36	Himalayan
37	38	39	40	Mini Lops
41	42	43	44	Mini Rex
45	46	47	48	Mini Satin
49	50	51	52	Netherland Dwarf
53	54	55	56	Polish
57	58	59	60	Rex
61	62	63	64	Rhinelander
65	66	67	68	Tans
69	70	71	72	Thrianta
73	74	75	76	Any other Fancy
				(not cross)

Best and Reserve Fancy (ribbons)

Division: C – CO Buck	MMERCIAL Doe	Intermediate Buck	Intermediate Doe	Buck	Doe	
Over 8 months		6 - 8 months	6 - 8 months	Under 6 months	Under 6 months	
1	2	3	4	5	6	American Chinchilla
7	8	9	10	11	12	Californian
13	14	15	16	17	18	Cinnamon
19	20	21	22	23	24	Champange d'Argent
25	26	27	28	29	30	Crème d'Argent
31	32	33	34	35	36	English Lop
37	38	39	40	41	42	Flemish Giant
43	44	45	46	47	48	French Lop
49	50	51	52	53	54	New Zealand
55	56	57	58	59	60	Palomino
61	62	63	64	65	66	Silver Fox
67	68	69	70	71	72	Satin
73	74	75	76	77	78	Any other commercial (not cross)

Best and Reserve Commercial (Ribbon)

Best of Show, Opposite of Show (Champion and Reserve Ribbons) Best of Show, Best Opposite of Show, Champion Reserve (Ribbon)

### **Division: D - RABBIT FOR MEAT**

Class #:

- 1. Single fryer Crossbred or purebred. Not over 69 days of age, must weigh between 3 - 5 lbs., either sex, not to be shown in any other class.
- 2. Roaster rabbit Crossbred or purebred, between 70 and 180 days of age, over 5 lbs., either sex, not to be shown in any other class.

### **Division: E - MEAT PEN**

Class #:

1. Three rabbits of the same breed, color, and variety; crossbred or purebred. No rabbit may be over 69 days old and must weigh between 3 - 5 lbs.. Not to be shown in any other class.

### Division: F - GET OF SIRE/PRODUCE OF DAM

Exhibit will consist of one animal which is the offspring of a rabbit shown (not bought) at the previous year's Kenosha County Fair. Only one rabbit or both may have been shown at the previous year's fair. Exhibitor must be able to furnish a parent to the rabbit being shown. Rabbits may be shown in another rabbit class. (Ribbons Only)

Class #:

1. Buck, any age or breed

2. Doe, any age or breed

An award will be presented for the Best Get of Sire, Produce of Dam exhibit of all breeds, ages and sexes.

### OPEN CLASS DEPARTMENT 114 - PLANTS AND SOIL SCIENCE

- A. Check-in Time: Tuesday between 2PM and 7PM in the Open Class Building. See General Rules for All Exhibitors in the front of the book.
- B. Judging Time: Wednesday 9AM in the Open Class Building
- C. Release Time: Sunday 7PM (walk out only) & 8PM (vehicles)
- D. If entry tag is NOT correct or the exhibit is entered in the wrong division or class, the entry will be disqualified. It is the exhibitor's responsibility to make sure the entry tags are correct before judging and all changes to existing entry tags must be done by 6PM on Tuesday. No exceptions allowed.
- E. One entry will be allowed per exhibitor in any one class number. Farms may exhibit in the name of the farm. However, only one exhibitor number will be issued to the farm.
- F. A pamphlet titled, "Exhibiting and Judging Vegetables" is available at the UW-Extension office and offers many tips and hints for exhibitors for this Department.
- G. All entries must be grown by the exhibitor.
- H. Paper plates will be provided for all entries, as needed.
- Spray residue should be wiped off of entries.
- A Champion exhibit will be selected from the blue-ribbon exhibits in Division A, Division B and Division C.
- A Plants and Soil Science Department Grand Champion exhibit will be selected from the Champion exhibits of Division A, Division B or Division C.
- L. A "Judges Choice" ribbon may be given at the Judge's discretion to an outstanding exhibit in the Plants and Soil Science Department.

### **Division Letter: A - FIELD CROPS AND POTATOES**

Premiums: 1st - \$2.25 2nd - \$1.75 3rd - \$1.50 4th - \$1.25

Class #:

**Sheaf Grains** 

- 1. Any variety of yellow field corn (3 ears of current crop)
- 2. Any variety of yellow field corn (3 ears of previous year's crop)
- Three stalks of field corn
- Sweet corn, yellow (3 ears)
- Sweet corn, bi-color or white (3 ears)
- 6. Popcorn, yellow or white (3 ears)
- 7. Popcorn, strawberry (3 ears)
- 8. Corn, multi-color harvest (3 ears)
- 9. Gourds, large swan, 1
- 10. Gourds, winged, 3
- 11. Gourds, warty, 3
- 12. Gourds, any other, 1

Sheaf Hay (2 inches at upper band)

- 13. Bundle, winter wheat
- 14. Bundle, any variety oats
- 15. Bundle, broomcorn

Hay (3 inches at lower band)

- 16. Bundle, alfalfa
- 17. Bundle, soybeans, any variety

### **POTATOES**

Class #:

- 18. Yukon Gold, plate of 3
- 19. Kennebeck, plate of 3
- 20. Ontario, plate of 3 21. Red Pontiac, plate of 3
- 22. Russet, plate of 3
- 23. Superior, plate of 3
- 24. Norland, plate of 3
- 25. Any other red variety, properly named, plate of 3
- 26. Any other white variety, properly named, plate of 3
- 27. Any other gold variety, properly named, plate of 3

A Champion Exhibit of Division A will be selected from the blue-ribbon exhibits.

### **Division Letter: B - VEGETABLES AND HERBS**

Class #:

- 1. Beans, lima, 10 pods
- Beans, green snap, stems and tips on, 10 pods
- Beans, wax snap, stems and tips on, 10 pods
- Beets, table, trim tops to 3", leave root on, 3
- Broccoli, green sprouting, 1 head long 5.
- Brussel Sprouts, 10 sprouts
- 7. Cabbage, market or table, 1 head
- Cabbage, kraut, 1 head 8.
- 9. Cabbage, red, 1 head
- 10. Cabbage, savoy, 1 head
- 11. Carrots, long, trim tops to 3", 3\*\*
- 12. Cauliflower, 1 head
- 13. Celery, 1 plant
- 14. Chard. 6 leaves
- 15. Cucumbers, dill pickle size, 3" 5" long, 6
- 16. Cucumbers, slicing, over 5", 3
- 17. Cucumbers, pickle size, under 3", 10
- 18. Cucumbers, burpless, 3
- 19. Eggplant, 2
- 20. Garlic, trim tops to 1/2" 1" and roots to 1/4"" 1/2", 3 bulbs

### **OPEN CLASS DEPARTMENT 150 SPECIALS**

2024 Plants and Soil Science - Create a cow made with at least 5 fruits and/or vegetables and/or herbs. It's tail must be made from herbs. May be purchased or grown by exhibitor. No larger than 18" x 18" and must be easily moveable. Exhibit accepted Tuesday of fair week: 2PM - 7PM in the Open Class Building

2025 Plants and Soil Science – Display of 5 tomatoes, any one variety, grown by exhibitor in 5 gradual sizes (small to large, unripe to ripe) in a basket or box. Packing materials only will be allowed (to keep tomatoes from rolling). Exhibit accepted Tuesday of fair week: 2PM - 7PM in the Open Class Building

- 21. Kale. 6 leaves
- 22. Kohlrabi, trim tops to 3", 3
- 23. Leeks, 3
- 24. Muskmelon, 1
- 25. Okra, 3
- 26. Onions, green bunching, trim tops to 6", 6
- 27. Onions, mature, white, trim tops to 1", 3
- 28. Onions, mature, red, trim tops to 1", 3
- 29. Onions, mature, yellow, trim tops to 1", 3
- 30. Onions, Spanish, trim tops to 1", 3
- 31. Peppers, sweet bell, stems on, 3
- 32. Peppers, banana, 3
- 33. Peppers, sweet any other, 3 of the same
- 34. Peppers, hot, cayenne/tabasco, 3
- 35. Peppers, hot, jalapeno, 3
- 36. Peppers, hot, long chili, 3
- 37. Peppers, hot, any other large, 3
- 38. Peppers, hot, any other small, 3
- 39. Any other bell pepper, 3
- 40. Pumpkin, for Halloween, jack o'lantern variety, 1\*\*
- 41. Pumpkin, decorative small, 1
- 42. Pumpkin, any other medium size (diameter of approx. 5"- 9")
- 43. Pumpkin, any other variety, large decorative
- 44. Rhubarb, 6 stalks
- 45. Squash, buttercup or greengold, 1
- 46. Squash, hubbard type, 1
- 47. Squash, spaghetti, 1
- 48. Squash, butternut, 1
- 49. Squash, summer, yellow, 1
- 50. Squash, summer, zucchini type, 2
- 51. Squash, acorn, 1
- 52. Squash, summer, any other variety, 1
- 53. Squash, winter, any other variety, 1
- 54. Sunflower, 8" or over, 1 head, judged on seed quality
- 55. Sunflower, under 8", 1 head, judged on seed quality
- 56. Tomatoes, orange or yellow, 3
- 57. Tomatoes, green, 3
- 58. Tomatoes, grape, 10
- 59. Tomatoes, heirloom, list variety, 3
- 60. Tomatoes, ripe (red), cherry-like, plum or pear, any variety, not mixed, 10
- 61. Tomatoes, ripe (yellow), cherry-like, plum or pear, any variety, not mixed, 10
- 62. Tomatoes, paste variety, Italian, etc., 3
- 63. Tomatoes, red, any variety, 2" or smaller, not listed above, 3\*\*
- $64.\ Tomatoes,$  red any variety, 2" or larger, not listed above, 3
- 65. Turnips, 3
- 66. Watermelon, 1
- 67. Heaviest Zucchini. 1
- 68. Novelty vegetable, 1 (any vegettable that has grown into an unusual nonnatural form, whether naturally or altered by the gardener. Entry must be in naturaal state with no decorations.

### HERBS (5 stems of each, displayed in water)

 68. Basil
 74. Rosemary

 69. Chives
 75. Sage

 70. Dill
 76. Tarragon

 71. Mint
 77. Thyme

72 Oregano 78. Any other herb, properly named

73. Parsley

A Champion Exhibit of Division B will be selected from the blue-ribbon exhibits.

### **Division Letter: C - FRUIT**

Premiums: 1st - \$3.00 2nd - \$2.50 3rd - \$2.25 4th - \$1.50

Class #:

Apples (Single plate - 5 per plate)

Fuji
 Gala
 McIntosh
 Red Delicious

3. Golden Delicious

8. Crab Apple, any variety

4. Honey Crisp\*\*

9. Any other variety, properly named

5. Jonathan

### Class #:

Pears & Plums (Single plate - 5 per plate)

10. Any pear, properly named

- 11. Any red plum, properly named
- 12. Any other plum, properly named

### Class #:

Grapes (Single plate - 3 bunches)

13. Beta17. Fredonia14. Delaware18. Concord15. Ontario19. Niagara

16. Bluebell 20. Any Other Variety

### Miscellaneous Fruits

- 21. Homegrown peaches, plate of 5
- 22. Any other variety of fruit, properly named

A Champion Exhibit of Division C will be selected from the blue-ribbon exhibits.

A Plants and Soil Science Department Grand Champion Exhibit will be selected from the Champion exhibits of Division A. Division B or Division C.

### **OPEN CLASS DEPARTMENT 115 - FLOWERS AND PLANTS**

- A. Check-in Time: (Divisions A-B) Tuesday between 2PM and 7PM in the Open Class Building. See General Rules for All Exhibitors in the front of the book.
- B. Judging Time: (Divisions A-B) Wednesday 9AM in the Open Class Building
- C. Release Time: Sunday 7PM (walk out only) & 8PM (vehicles)
- D. If entry tag is NOT correct or the exhibit is entered in the wrong division or class, the entry will be disqualified. It is the exhibitor's responsibility to make sure the entry tags are correct before judging and all changes to existing entry tags must be done be 6PM on Tuesady. No exceptions allowed.
- E. One entry will be allowed per exhibitor in any one class number. Garden Club members may exhibit in the name of the organization. However, only one exhibitor number will be issued to the club.
- F. A pamphlet titled, "Evaluating and Judging Flowers and Indoor Plants" is available at the UW-Extension office and offers many tips and hints for exhibitors for this Department.
- G. Flowers and foliage must be grown by the exhibitor.
- H. Exhibitor must furnish containers. A container that has a 3-inch base and is at least 7 inches in height is suggested. Entries in Division A will not be judged if the exhibit will not stand without support.
- Entries in Division A may be replaced prior to judging on Wednesday morning until 8:45 AM. Please maintain your exhibit during the fair with fresh flowers in Division A to maintain a good quality exhibit.
- J. Only attached foliage is allowed in Division A. It is to your advantage to not have foliage in the water.
- K. The use of floral "oasis" to arrange exhibits in Division A is NOT permitted.
- L. All entries must be cleaned, groomed and free from garden pests and disease.
- $\label{eq:main_model} \textbf{M.} \quad \text{Only the indicated number of stems, spikes, blooms or plants should be exhibited.}$
- N. A stem may have more than 1 bloom, but it is to your advantage to remove blooms and keep the best blooms.
- Superintendents have the right to remove any exhibit once its appearance becomes unsuitable.
- P. Champion Exhibits will be selected from the blue-ribbon exhibits in Divisions A and B.
- Q. A Flowers and Plants Department Grand Champion Exhibit will be selected from the Champion exhibits of Divisions A and B.
- R. One "Judges Choice" ribbon will be given at the Judge's discretion to an outstanding exhibit in Division A or B.

Premiums for Divisions A - B:

1st - \$1.75 2nd - \$1.50 3rd - \$1.25 4th - \$1.00

### **OPEN CLASS DEPARTMENT 150 SPECIALS**

**Flowers and Plants** – 'Tails of Ribbon' – Construct a Flower Girl Bouquet with tails of ribbon (note the use of ribbon here is an exception to the general bouquet and arrangement rules. Other rules for Department 115, Division C will apply). All flowers must be grown by the exhibitor with the addition of purchased ribbons. Bouquet may be displayed in a water vessel or vase but must be bound so may be easily removed to be handheld. *Exhibit accepted Friday of fair week: 8AM – Noon in the Open Class Building* 

**Flowers and Plants** – 'Teacup Garden' – (search Pinterest for general idea) Prepare this exhibit like a Department 115, Division B mini dish garden. Must include at least one live plant potted in soil in a common sized teacup and saucer. May include additional flowers, plants, and/or accessories but all must be contained within the cup and/or saucer. Any and/or all materials in this exhibit may be purchased or from your own gardens or collections. *Exhibit accepted Tuesday of fair week: 2PM – 7PM in the Open Class Building* 

### **Division Letter: A - PERENNIALS AND ANNUALS**

Class #:

- 1. Amaranthus (Love Lies Bleeding), 3 stems
- 2. Amaryllis (including Surprise Lily), 1 stem
- 3. Aster, 3 stems
- 4. Baby's Breath, 3 stems
- 5. Bachelor Buttons, 3 stems
- 6. Black Eyed Susan, 3 stems
- 7. Cleome (spider flower), 3 stems
- 8. Cockscomb, 1 stem
- 9. Coleus, 1 stem
- 10. Coneflower, 3 stems
- 11. Cosmos, 3 stems
- 12. Dahlias, white or cream, 1 stem
- 13. Dahlias, yellow, 1 stem
- 14. Dahlias, orange, 1 stem
- 15. Dahlias, pink or salmon, 1 stem
- 16. Dahlias, red or burgundy, 1 stem
- 17. Dahlias, lavender or purple, 1 stem
- 18. Dahlias, bi-colored or blended, 1 stem
- 19. Dahlias, same, 3 stems
- 20. Dahlias, assorted colors, 3 stems

### **Osa "The Flower Lady" Memorial Award**

In loving memory of Osa Herreid, "The Flower Lady", a long-time exhibitor and superintendent of the Kenosha County Fair, a \$50.00 cash prize will be awarded to the outstanding Dahlia entry within Division A, class numbers #13 - 20. Sponsored by the family of Osa Herreid for her love of dahlias.

- 21. Daisies, 3 stems, any variety
- 22. Dianthus (pinks), 3 stems
- 23. Gaillardia (blanket flower), 3 stems
- 24. Geraniums, 3 stems
- 25. Gladiolus, single spike, white or cream
- 26. Gladiolus, single spike, yellow
- 27. Gladiolus, single spike, orange
- 28. Gladiolus, single spike, pink or salmon
- 29. Gladiolus, single spike, red or burgundy
- 30. Gladiolus, single spike, lavender or purple
- 31. Gladiolus, single spike, bi-color or blended
- 32. Gladiolus, 3 spikes, same color
- 33. Gladiolus, 3 spikes, assorted colors
- 34. Hibiscus, 1 stem
- 35. Hosta, one leaf over 9 in. width, green
- 36. Hosta, one leaf under 9 in. width, green
- 37. Hosta, one leaf over 9 in. width, variegated
- 38. Hosta, one leaf under 9 in. width, variegated
- $39. \ Hydrangea, mophead, 1 \ stem$
- 40. Hydrangea, panicle, 1 stem
- 41. Impatiens, 3 stems

- 42. Liatrus, 1 stem
- 43. Lily, (Day Lily or Asiatic Lily), 1 stem
- 44. Lisianthus, 3 stems
- 45. Marigolds, over 2 in. diameter, 3 stems
- 46. Marigolds, bi-color or blended, under 2 in. diameter, 3 stems
- 47. Marigolds, one solid color, under 2 in, diameter, 3 stems
- 48. Ornamental grasses, 3 stems, with or without seed head
- 49. Pansies, assorted, 3 stems
- 50. Petunias, one color, 3 stems
- 51. Petunias, bi-color or blended, 3 stems
- 52. Phlox, 3 stems
- 53. Salvia, red, 3 stems
- 54. Salvia, any other color, 3 stems
- 55. Straw Flower, 3 stems
- 56. Rose, one stem, white or cream
- 57. Rose, one stem, yellow
- 58. Rose, one stem, orange
- 59. Rose, one stem, pink or salmon
- 60. Rose, one stem, red or burgundy
- 61. Rose, one stem, lavender or purple
- 62. Rose, three stems, same color
- 63. Rose, three stems, assorted colors
- 64. Rose, shrub, one cluster, any color
- 65. Sedum. 3 stems
- 66. Snapdragons, 3 stems
- 67. Sunflowers, 3 stems
- 68. Tuberous begonia, 1 stem
- 69. Yarrow, 3 stems
- 70. Verbena, 3 stems
- 71. Zinnias, under 3 in. diameter, red, rose, pink, salmon, 3 stems of the same color
- 72. Zinnias, under 3 in. diameter, yellow, orange, white, green, 3 stems of the same color
- 73. Zinnias, under 3 in. diameter, blue, purple, lavender, 3 stems of the same color
- 74. Zinnias, over 3 in. diameter, red, rose, pink, salmon, 3 stems of the same color
- 75. Zinnias, over 3 in. diameter, yellow, orange, white, green, 3 stems of the same color
- 76. Zinnias, over 3 in. diameter, blue, purple, lavender, 3 stems of the same color

Two Champion Exhibits from Division A will be selected from the blue-ribbon exhibits. (One from classes #1 - 38 and one from classes #39 - 76)

### **Division Letter: B - POTTED PLANTS**

- A. Pots/containers must be clean.
- B. Classes #1-6: one plant of one variety per pot or container.
  Classes #7-11: May include one or more plants of one or more varieties or species in your one pot or container.
- C. Pots/containers must be under 12 in. in diameter. Potted plants may be no higher than 30 in. including the pots/containers

Premiums: 1st - \$2.25 2nd - \$1.75 3rd - \$1.50 4th - \$1.25 Class #:

- 1. African violet
- 2. Begonia
- 3. Coleus
- 4. Fern
- 5. Geranium
- 6. Orchid
- 7. Cactus or Succulent dish garden
- 8. Caladiums
- 9. Herb dish garden
- 10. Impatiens
- 11. lvy, vines or trailing plant

A Champion Exhibit of Division B will be selected from blue-ribbon exhibits.

### Division Letter: C - COMPOSITIONS AND ARRANGEMENTS AND BOUQUETS

- A. Check-in Time: (Division C) Friday between 8AM and Noon in the Open Class Building. See General Rules for All Exhibitors in the front of the book.
- B. Judging Time: (Division C) Friday 1PM in the Open Class Building
- C. Release Time: Sunday 7PM (walk out only) & 8PM (vehicles)
- D. If entry tag is NOT correct or the exhibit is entered in the wrong class, the entry will be disqualified. It is the exhibitor's responsibility to make sure the entry tags are correct before judging. No exceptions allowed.
- E. One entry will be allowed per exhibitor in any one class number. Garden Club members may exhibit in the name of the organization. However, only one exhibitor's number will be issued to the club.
- F. Compositions and Arrangements are placed in niches. Bouquets are NOT placed in niches. Colored backdrops for niches are provided by the Fair. Dimensions of the niches are 28 inches high by 24 inches wide. Compositions and Arrangements MUST BE placed within these dimensions. Exhibits that exheed these dimensions may be disqualified by the Judge.
- G. All plant material used must be grown by the exhibitor.
- H. No invasive flowers allowed, i.e. purple loosestrife, buckthorn, garlic mustard, etc.
- The use of the following is not permitted: Commercially grown purchased plant material, dyed and/or sprayed fresh flowers, artificial flowers or foliage, artificial fruit, prepared food or candy, cut fruit or vegetables, flatware, plants with roots, natural bird nests, the flag of the United States or any other country.
- J. The use of accessories in Compositions is allowed but not limited to: candles (flameless), draping, sea fans, coral, sponges, bones, antlers, naturally shed feathers (from non-endangered species).
- K. No accessories are allowed in Arrangements and/or Bouquets.

Premiums: 1st - \$3.75 2nd - \$3.00 3rd - \$2.25 4th - \$1.50

### Compositions Accessories permitted Class #

- 1. "Group Practice" Composition of 6 to 12 individual vases of flowers and/or greens or fillers
- "Vegetable Garden" Composition including something from your vegetable garden (as in vegetables themselves or vegetable greens remembering NO cut vegetables) as well as cut flowers and/or fillers from your flower gardens
- "The Woodlands" Composition in predominantly greens, and browns.
   Might include items such as potted plants (exception to stated rules), bark, wood, pinecones, and mosses
- "Rock Solid" Composition including one or more rocks. Rocks may be in or around or vases placed on rocks.

Arrangements Accessories not permitted Class #

"My Punkin" – Arrangement in a pumpkin. Pumpkin may be homegrown, artificial, or ceramic

- 6. "Floating Around" Arrangement of flowers and/or twigs and/or greens floating in a water filled, clear, glass bowl
- "Spring has Sprung" Arrangement in a basket with handle and must include one or more eggs (no raw eggs). Remember, the stated rule, no plants with roots.
- 8. "Hosta la Vista" Arrangement including Hosta leaves and/or Hosta flowers. May include other flowers or greens from your garden

### **Bouquets**

### Class #

- 9. Mini Bouquet not to exceed 6" in height, width and depth
- 10. Bouquet in a pint or quart canning jar
- 11. Bouquet of sunflowers. Homegrown. Fillers optional
- 12. Bouquet of predominantly pink and/or salmon flowers
- 13. Bouquet in a coffee cup or mug
- 14. Bouquet for winter or Christmas display

A Champion Exhibit of Division C will be selected from blue-ribbon exhibits. A Judges choice ribbon many be given at the judges discretion in Division C.

A Flowers and Plants Department Grand Champion Exhibit will be selected from the Champion exhibits of Divisions A and B.

### **OPEN CLASS DEPARTMENT 116 - NATURAL SCIENCES**

- A. Check-in Time: Tuesday between 2PM and 7PM in the Open Class Building. See General Rules for All Exhibitors in the front of the book.
- B. Judging Time: Friday at 10PM in the Open Class Building.
- C. Release Time: Sunday 7PM (walk out only & 8PM (vehicles). Claim checks must be presented to claim your exhibits.
- D. If entry is NOT correct or the exhibit is entered in the wrong division or class, the entry will be disqualified. It is the exhibitor's responsibility to make sure the entry tags are correct before judging and all changes to existing entry tags must be done by 6PM on Tuesday. No exceptions allowed.
- E. One entry will be allowed per exhibitor in any one class number.

### **Division Letter: A - HONEY**

Premiums: 1st - \$3.00 2nd - \$2.50 3rd - \$2.25 4th - \$1.50 Class #:

- 1. Sections, white, comb honey
- 2. Sections, white, cut comb honey
- 3. Three, one-pound jars, extracted white honey
- 4. Three, one-pound jars, extracted amber honey

### **Division Letter: B - BEESWAX**

Premiums: 1st - \$1.75 2nd - \$1.50 3rd - \$1.25 4th - \$1.00 Class #:

1. 1 - 3 pounds of beeswax

### Division Letter: C - OBSERVATION HIVE

Premiums: 1st - \$7.50 2nd - \$6.00 3rd - \$4.50 4th - \$3.00 Class #:

1. Observation hive

A Champion & Grand Champion Exhibit of Department 116 will be selected from blue-ribbon exhibits.

### **OPEN CLASS DEPARTMENT 118 - ARTS & CRAFTS**

- A. Check-in Time: Tuesday between 2PM and 7PM in the Open Class Building. See General Rules for All Exhibitors in the front of the book.
- B. Judging Time: Wednesday 9AM in the Open Class Building
- C. Release Time: Sunday 7PM (walk out only) & 8PM (vehicles) Claim checks must be presented to claim your exhibits.
- D. If entry tag is NOT correct or the exhibit is entered in the wrong division or class, the entry will be disqualified. It is the exhibitor's responsibility to make sure the entry tags are correct before judging and all changes to existing entry tags must be done by 6PM on Tuesday. No exceptions allowed.

- E. One entry will be allowed per exhibitor in any one class number.
- F. Entries must not have been in previous competitions at the Kenosha County Fair
- G. All entries must be original. Commercial kits or molds (or copies thereof) will not be accepted.
- H. Work must have been completed WITHIN THE LAST TWO YEARS.
- I. Framed art pieces cannot be larger than 24" x 24".
- Name of exhibitor must not appear on exhibit. Please cover signature with any tape or other method of your choosing.
- K. All entries must be ready for immediate display equipped to hang with screw eyes and wire. Please, no saw tooth brackets or woven adhesive hangers.
- L. We do not accept any "wet, unfinished, or unfired" craft or art forms including paintings, sculpture, clay, etc. Nothing over 20 lbs
- M. All oil and acrylic paintings must be framed and ready to hang. Paintings without a frame must have no staples showing and sides must be painted.
- N. All watercolors, pastels and drawings must be framed or matted under glass or other transparent protective covering and ready to hang.
- Any work not in harmony or good taste with the family-oriented Kenosha County Fair will be disqualified.
- P. A "Judge's Choice" ribbon may be given at the Judge's discretion to an outstanding exhibit in the Arts & Crafts Department.

### **CATEGORY: PROFESSIONAL**

Professional is defined as anyone who holds a degree in art and/or anyone who derives the major source of their income from teaching art or selling commercial illustrations, or fine artwork.

### **Division Letter: A**

Premiums: 1st - \$9.50 2nd - \$8.00 3rd - \$6.50 4th - \$5.00 Class #:

- 1. Oil painting, landscape
- 2. Oil painting, any subject
- 3. Acrylic painting, landscape
- 4. Acrylic painting, any subject
- 5. Transparent watercolor
- 6. Animal subject, oil or acrylic

### **Division Letter: B**

Premiums: 1st - \$6.00 2nd - \$4.50 3rd - \$3.00 4th - \$1.50 Class #:

- 1. Drawing, black & white
- 2. Drawing, color
- 3. Collage
- 4. Montage
- 5. Graphic, any print media including computer art
- Paste
- 7. Sculpture (ex. relief, metal, assemblage, etc.)

### **Division Letter: C**

Premiums: 1st - \$3.75 2nd - \$3.00 3rd - \$2.25 4th - \$1.50 Class #:

- 1. Mosaic
- 2. Ceramics (NO commercial molds accepted)
- 3. Pottery (ex. hand formed, thrown, slab, coil, etc.)

A Champion Exhibit of Divisions A, B and C will be selected from the blue-ribbon exhibits.

### CATEGORY - SEMI-PROFESSIONAL

Semi-Professional is defined as more than one year of formal art training after high school and must not derive the major source of income from teaching art or selling commercial illustrations or fine artwork. This class open to anyone except Professionals (as defined above).

### **Division Letter: D**

Premiums: 1st - \$7.50 2nd - \$6.00 3rd - \$4.50 4th - \$3.00 Class #:

- 1. Oil painting, landscape
- 2. Oil painting, any subject
- 3. Acrylic painting, landscape
- 4. Acrylic painting, any subject
- 5. Transparent watercolor
- 6. Animal subject, oil or acrylic

### **Division Letter: E**

Premiums: 1st - \$6.00 2nd - \$4.50 3rd - \$3.00 4th - \$1.50 Class #:

- 1. Drawing, black & white
- 2. Drawing, color
- 3. Collage
- 4. Montage
- 5. Graphic, any print media including computer art
- Paste
- 7. Sculpture (ex: relief, metal, assemblage, etc.)

### **Division Letter: F**

Premiums: 1st - \$3.75 2nd - \$3.00 3rd - \$2.25 4th - \$1.50 Class #:

- 1. Mosaic
- 2. Ceramics (NO commercial molds accepted)
- 3. Pottery (ex. hand formed, thrown, slab, coil, etc.)

A Champion Exhibit of Divisions D, E and F will be selected from the blue-ribbon exhibits.

### **CATEGORY - AMATEUR**

Amateur category is open to anyone except PROFESSIONAL OR SEMI-PROFESSIONAL (as defined above). To enter the Amateur Division, the exhibitor must satisfy the following two regulations: (1) Must have no formal art training above the high school level. (2) Must not derive the major source of their income from teaching art or selling commercial illustrations or fine artwork.

### **Division Letter: G**

Premiums: 1st - \$7.50 2nd - \$6.00 3rd - \$4.50 4th - \$3.00 Class #:

- 1. Oil painting, landscape
- 2. Oil painting, any subject
- 3. Acrylic painting, landscape
- 4. Acrylic painting, any subject
- 5. Transparent watercolor
- 6. Animal subject, oil or acrylic

The Kenosha Art Association will be awarding a \$100.00 cash prize to the Judge's Choice for an oil or acrylic painting in the AMATEUR CLASS. Rules of Open Class Department 118 will apply.

### **OPEN CLASS DEPARTMENT 150 SPECIALS**

**2024** Arts & Crafts – Draw a picture of a cow, with or without a hay bale and fill it in using "Zentangle". The exhibit should be no larger than 11" x 14", framed and ready to hang. Exhibit accepted Tuesday of fair week: 2PM – 7PM in the Open Class Building

**2025** Arts & Crafts – Make a garden stepping stone with a floral motif. Stone should be no larger than a 10" x 10" square or 10" circle. No kits allowed. Exhibit accepted Tuesday of fair week: 2PM – 7PM in the Open Class Building

### **Division Letter: H**

Premiums: 1st - \$6.00 2nd - \$4.50 3rd - \$3.00 4th - \$1.50 Class #:

- 1. Drawing, black & white
- 2. Drawing, color
- 3. Collage
- 4. Montage
- 5. Graphic, any print media including computer art
- 6. Pastel
- 7. Sculpture (ex. relief, metal, assemblage, etc.)

### **Division Letter: I**

Premiums: 1st - \$3.75 2nd - \$3.00 3rd - \$2.25 4th - \$1.50 Class #:

- 1. Mosaic
- 2. Ceramics (NO commercial molds accepted)
- 3. Pottery (ex. hand formed, thrown, slab, coil, etc.)

A Champion Exhibit of Divisions G, H and I will be selected from the blue-ribbon exhibits.

Premiums for Divisions J-N:

1st - \$3.75 2nd - \$3.00 3rd - \$2.25 4th - \$1.50

### Division Letter: J - NOVELTY (Anyone may enter this class)

Class #:

- Art made from feathers, paper, seeds, etc. pasted, glued or otherwise attached to a solid piece.
- 2. Painting on any item other than canvas, oil or acrylic
- 3. Decorated wooden birdhouse
- Garden Art Whimsical art creation for yard or garden. Original work, your choice of materials, nothing too heavy, one person must be able to lift entry.
- 5. Dried gourds painted or decorated
- 6. Glass stained, leaded, etched, or painted
- 7. Framed drawing using "Zentangle"
- 8. Folded book art
- 9. String art
- 10. Decoupaged Item
- 11. Quilling

A Champion Exhibit of Division J will be selected from the blue-ribbon exhibits.

### Division Letter: K - REPURPOSE, RECYCLE, REUSE

Class #:

- 1. Garden accessory/decoration one person must be able to lift entry
- 2. Home Furnishings item
- 3. Sculpture from recycled material one person must be able to lift entry
- 4. Wind chime
- Jewelry
- 6. Item for home made from fabric (ex: old jeans, dresses, skirts, etc.)

A Champion Exhibit of Division K will be selected from the blue-ribbon exhibits.

### **Division Letter: L - CRAFT AND WOODCRAFT**

All pieces must be made by the exhibitor. Please NO KITS.

### **CRAFT**

Class #:

- 1. Baskets and Mats woven using only reed
- Baskets and Mats woven using other fibers (cotton, yarn, fabric and no reed)
- Metal Objects produced by beating, casting, etching, engraving, soldering, or enameling. Objects merely hand decorated will not be acceptable.

- Textiles Loomed or hand-woven fabrics, printed or hand decorated items, batik and creative stitchery. Only items that show evidence of original design will qualify.
- 5. Ethnic Art Art that is indigenous to a certain country or nationality.
- Macramé Cord or rope, tied craft objects.

### WOODCRAFT

Class #:

- 7. Wood burning item
- 8. Hand carved bird
- 9. Hand carved fish
- 10. Hand carved animal

A Champion Exhibit of Division L will be selected from the blue-ribbon exhibits.

### Division Letter: M - JEWELRY

Classes 1-9: Jewelry created from any material. NO BEADS for embellishments. Class #:

Earrings
 Necklace
 Hair Clip
 Bracelet
 Rings
 Keychain

5. Necklace & Earrings (matching set)

Classes 10-17: Jewelry with beads

10. Earrings15. Pin11. Necklace16. Hair Clip12. Bracelet17. Lanyard13. Rings18. Keychain

14. Necklace & Earrings (matching set)

A Champion Exhibit of Division M will be selected from the blue-ribbon exhibits.

An Arts and Crafts Department Grand Champion will be selected from the Champion exhibits of Divisions A, B & C; Divisions D, E & F; Divisions G, H & I; Division J; Division K; Division L; Division M.

### **OPEN CLASS DEPARTMENT 120 – PHOTOGRAPHY**

- A. Check-in Time: Tuesday between 2PM and 7PM in the Open Class Building. See General Rules for All Exhibitors in the front of the book.
- B. Judging Time: Wednesday 9AM in the Open Class Building
- C. Release Time: Sunday 7PM (walk out only) & 8PM (vehicles) Claim checks must be presented to claim your exhibits.
- D. If entry tag is NOT correct or the exhibit is entered in the wrong division or class, the entry will be disqualified. It is the exhibitor's responsibility to make sure the entry tags are correct before judging and all changes to existing entry tags must be done by 6PM on Tuesday. No exceptions allowed.
- E. One entry will be allowed per exhibitor in any one class number. EXHIBITOR CAN ONLY ENTER IN ONE DIVISION, NOT ALL THREE.
- F. All photos must be MOUNTED on an 11" x 14" black or white mounting/matting board or foam board only (NO poster board and NO cut matting). Prints CANNOT be framed or covered with plastic. Using rubber cement to mount your photos is highly recommended. Photos may have matte or glossy finish. NOTE: Specials Dept 150 has different mounting requirements.
- G. Punch two holes on the top of your mounting board (1/4" diameter or larger) EXACTLY 9" apart and NO MORE THAN 1" from the top of the mounting board. Attach entry tag SECURELY with a loop of string through the hole in the upper right (front) corner of mounting board. String (no thread) must be white.
- H. No white borders around photo in any division.
- Photos must not have been in previous competitions at the Kenosha County Fair.
- J. Photos must have been taken by the exhibitor within the past 2 years (with the exception of Division C, Class 36 Archival). No dated photos will be allowed.
- K. Superintendent reserves the right to disqualify inappropriate photos based on the subject or enhancement.

- A Champion Exhibit will be selected from the blue-ribbon winners in Division A, Division B and Division C.
- M. A Photography Department Grand Champion Exhibit will be selected from the Champion exhibits winners of Division A, Division B or Division C.
- N. Each Judge awards a "Judges Choice" ribbon at the Judge's discretion to an outstanding exhibit in the Photography Department.

Premiums for all Divisions: 1st-\$6.00 2nd-\$4.50 3rd-\$3.00 4th-\$1.50

### Division Letter: A - AMATEUR

- A. Amateur means you have earned NO money and have not taken any classes in photography
- B. All photos in this class must be 8"x 10" or 8"x 12"
- C. All photos may be black & white, sepia, or color unless noted otherwise
- D. Photo can be made from traditional film or digital
- E. Digital enhancements limited to crop, contrast, conversion to black and white or sepia
- F. Photos deemed inappropriate or that have been enhanced in any way (including, but not limited to Lightroom or Photoshop) can and will be disqualified per the superintendent's decision.

### Class #

- 1. Kenosha County Fair from the previous year (2023/2024)
- 2. Seascape/Landscape
- 3. Trails/Paths
- 4. Nature study, plants or flowers
- 5. Nature study, living thing (not bird)
- 6. Nature study, bird
- 7. Animal, domestic
- 8. Animal, wild non-zoo
- 9. Animal or fish, zoo or aquarium
- 10. Children, one or more newborn to middle school
- 11. Persons, high school and older
- 12. People with pets
- 13. Portrait, head shot only
- 14. Sunrise or sunset
- 15. Close-up, any subject
- 16. Windows or doors
- 17. Weather (clouds, storms, etc.)
- 18. Still life 3 or more inanimate objects
- 19. Architectural (building or part of)
- 20. Transportation, any type
- 21. Seasonal photo, spring and summer
- 22. Seasonal photo, fall and winter
- 23. Bridges
- 24. Family photographs
- 25. Parade, Carnival, Festival
- 26. Food
- 27. Farm scene
- 28. Patterns and textures
- 29. Action
- 30. Night scene
- 31. My favorite photo, any subject
- 32. Reflections and/or shadows
- 33. Any subject, must be black & white

- 34. Any subject, must be sepia
- 35. Any subject, must be color

A Champion Exhibit of Division A will be selected from the blue-ribbon exhibits.

### Division Letter: B - ADVANCED AMATEUR

- A. Advance Amateur means, you may have taken classes in photography and have earned NO money for your photos. Or have entered and won a grand champion in photography at the Kenosha County Fair
- B. All photos in this class must be 8"x 8", 8"x 10"" or 8"x 12"
- C. All photos may be black & white, sepia or color unless noted otherwise
- D. Photo can be made from traditional film or digital
- E. Digital enhancements limited to crop, contrast, conversion to black and white or sepia, unless noted otherwise
- F. Photos deemed inappropriate or that have been enhanced in any way (including, but not limited to Lightroom or Photoshop) can and will be disqualified per the superintendent's decision.

### Class #

- 1. Kenosha County Fair from the previous year (2023/2024)
- 2. Seascape/Landscape
- 3. Nature study, plants or flowers
- 4. Nature study, living thing (not bird)
- 5. Nature study, bird or birds
- 6. Flags
- 7. Animal(s), no birds
- 8. Cityscape/Townscape
- 9. Children, one or more newborn to middle school
- 10. Persons high school and older
- 11. Portrait, head shot only
- 12. Stairs/Ladders
- 13. Sunrise or sunset
- 14. Close-up, any subject
- 15. Windows or doors
- 16. Tools of the Trade (items used on the job)
- 17. Still life 3 or more inanimate objects
- 18. Architectural (building or part of)
- 19. Transportation, any type
- 20. Nightscape
- 21. Seasonal photo, spring and summer
- 22. Seasonal photo, fall and winter
- 23. Bridges or fences
- 24. Group photo (3 or more people in photo)
- 25. Lights / Candlelight
- 26. Food
- 27. Farm scene
- 28. Patterns and textures
- 29. Action
- 30. My favorite photo, any subject
- 31. Computer enhanced (put a small "before" photo in the corner)
- 32. Reflections and/or shadows
- 33. Any subject, must be black & white
- 34. Any subject, must be sepia
- 35. Any subject, must be color

A Champion Exhibit of Division B will be selected from the blue-ribbon exhibits.

### **OPEN CLASS DEPARTMENT 150 SPECIALS**

- **2024 Photography** Appropriate "Tail End" of any subject. Must follow the rules in the Photography Department 120. Must be 8" x 10", mounted on a 14" x 14" black mounting board. *Exhibit accepted Tuesday of fair week: 2PM 7PM in the Open Class Building*
- **Photography** Series of 4 images (no less than 4" on any side) depicting stages of growth of any subject. Must follow the rules in the Photography Department 120. Must be 4 separate photos, mounted on a 14" x 14" black mounting board. *Exhibit accepted Tuesday of fair week: 2PM 7PM in the Open Class Building*

### Division Letter: C - SEMI PROFESSIONAL

- A. Semi professional means, you have earned money for your photos
- B. All photos in this class must be 8"x 8", 8"x 10" or 8"x 12", or 10"x 10"
- C. All photos may be black & white, sepia or color unless otherwise noted
- D. Photo can be made from traditional film or digital
- E. All photos may be in enhanced using Lightroom (or equivalent) but NOT Photoshop (except #25 and #32)
- F. Photos deemed inappropriate can and will be disqualified per the superintendent's decision.

### Class #

- 1. Kenosha County Fair from the previous year (2023/2024)
- 2. Seascape/Landscape
- 3. Minimalist
- 4. Nature study, plants or flowers
- 5. Nature study, living thing (no flower)
- 6. Animal, wild
- 7. Street/Lifestyle
- 8. Patterns & Textures in Nature
- 9. Children, one or more newborn to middle school
- 10. One or more persons high school and older
- 11. Light Painting
- 12. Action
- 13. Sunrise or sunset
- 14. Macro, any subject
- 15. Weather (clouds, storms, etc.)
- 16. Still life 3 or more inanimate objects
- 17. Architectural (building or part of)
- 18. Transportation, any type
- 19. Seasonal photo, spring and summer
- 20. Seasonal photo, fall and winter
- 21. Bridges
- 22. Group photo (3 or more people in photo)
- 23. Color (Tan/Beige (no sepia tint 2024 and Pearlescent/Iridescent 2025)
- 24. Food
- Composite photo (a photograph made by combining several distinct images - include small copy of all photos in composite). MAY USE PHOTOSHOP
- 26. Reflections and / or shadows
- 27. Town/Cityscape
- 28. Nightscape
- 29. Long exposure
- 29. Abstract
- 30. Silhouette effect photo
- 31. Computer enhanced (put a small "before" photo in the corner), MAY USE PHOTOSHOP
- 32. Any subject, must be black & white
- 33. Any subject, must be in color
- 34. Any subject, must be in sepia
- 35. My favorite photo, any subject
- 36. Archival best image taken any time (must not have been previously entered in the Kenosha County Fair)

A Champion Exhibit of Division C will be selected from the blue-ribbon exhibits.

A Photography Department Grand Champion Exhibit will be selected from the Champion exhibits of Division A, Division B or Division C.

### **OPEN CLASS DEPARTMENT 125 - FOODS AND NUTRITION**

- A. Check-in Time: (Divisions A-F) Wednesday between 2PM and 7PM in the Open Class Building. See General Rules for All Exhibitors in the front of the book.
- B. Check-in Time: Division G Food Preservation Tuesday between 2PM and 7PM and Wednesday between 2PM and 7PM in the Open Class Building. See General Rules for All Exhibitors in the front of the book.
- C. Judging Time: (Divisions A-G) Thursday 9AM in the Open Class Building
- D. Release Time: Sunday 7PM 9PM in the Open Class building 7PM (walk out only) & 8PM (vehicles). Perishable items will be disposed of at the end of the fair. Items must remain on display until 7PM on Sunday.
- E. Please read each entry description carefully. If entry tag is NOT correct or the exhibit is entered in the wrong division or class, the entry will be disqualified. It is the exhibitor's responsibility to make sure the entry tags are correct before judging and all changes to existing entry tags must be done by 6PM on Tuesday.
- F. One entry will be allowed per exhibitor in any one class number. All entries in the department MUST BE THE WORK OF THE EXHIBITOR.
- G. Classes designated as "any other" are for items that are not eligible for prizes in previously listed classes. Duplications or variations are not eligible for prizes. For example, if you enter in Division F, Decorated Cookies, you may NOT enter the same cookies as Decorated Holiday Cookies.
- H. Paper plates will be provided for all baking entries.
- I. No commercial mixes or doughs are allowed in this department.
- J. No frosting will be allowed on any food item in this department with the exception of those classes where frosting is explicitly called for.
- K. A Champion Exhibit will be selected from the blue-ribbon exhibits in Divisions A through G in this Department.
- L. A Foods and Nutrition Department Grand Champion Exhibit will be selected from the Champion exhibits of Divisions A through G in this Department.
- M. One "Judges Choice" ribbon may be given at the Judge's discretion to an outstanding exhibit in Divisions A through G in this Department.

Premiums for Division A-F:

1st - \$2.25 2nd - \$1.75 3rd - \$1.50 4th - \$1.25

### **Division Letter: A - YEAST BREADS & ROLLS**

\*\*Loaf must measure at least 4" by 7"

Class #:

Yeast Breads

- 1. White yeast bread, 1 loaf
- 2. Whole wheat bread over 25% whole wheat, 1 loaf
- 3. Machine bread, any, designate type, 1 loaf
- 4. Nationality bread, designate type, 1 loaf
- 5. Multiple Grain Yeast Bread, list grains on label, 1 loaf
- 6. Rye Bread, 1 loaf
- 7. Sourdough Bread, round loaf, 1 loaf
- 8. Gluten Free Bread, include recipe, 1 loaf
- 9. Bread Sticks, any flavor, designate type, each at least 6" long, Plate of 5
- 10. Stollen, Sweet Yeast Bread, unfrosted,  $\frac{1}{2}$  loaf OR piece to fit 8" plate
- 11. Kringle, unfrosted, ½ loaf OR piece to fit 8" plate
- 12. Any other yeast bread, designate type, 1 loaf

### Rolls

- 13. Cinnamon Rolls, unfrosted, Plate of 5
- 14. Pan Rolls, Plate of 5

### **OPEN CLASS DEPARTMENT 150 SPECIALS**

**2024** Foods & Nutrition – Hay Bales & Cow Tails — Chocolate chip coffee cake - designate kind. Exhibit accepted Wednesday of fair week: 2PM – 7PM in the Open Class Building

**2025** Foods & Nutrition – Let the Good Times Grow — Savory yeast bread with garlic, onion, or other savory herbs/spices - designate kind *Exhibit accepted Wednesday of fair week: 2PM – 7PM in the Open Class Building* 

- 15. Croissants, Plate of 5
- 16. Potato Rolls. Plate of 5
- 17. Whole Wheat Rolls, Plate of 5
- 18. Kolaches, unfrosted, Plate of 5
- 19. Soft Pretzel, Plate of 5
- 20. Raised yeast doughnut, plate of 5
- 21. Any other yeast roll, designate type, Plate of 5

A Champion Exhibit of Division A will be selected from the blue-ribbon exhibits.

### **Division Letter: B - QUICK BREADS / MUFFINS**

\*\*Small loaf, no larger than 6". Loaf will not be accepted if cut to meet size requirement.

No paper liners will be allowed on muffin entries.

### Class #:

- 1. Banana nut bread, 1 loaf
- 2. Apple bread, nuts optional, 1 loaf
- 3. Pumpkin bread, 1 loaf
- 4. Zucchini bread, 1 loaf
- 5. Date nut bread, 1 loaf
- 6. Any other fruit or vegetable bread, designate type, 1 loaf
- 7. Cornbread, 1 loaf
- 8. Gingerbread, 1 loaf
- Quick Coffee cake, Baking Powder or soda, No frosting, toppings, or filling, ½ Cake
- 10. Baking powder biscuits, Plate of 5
- 11. Scones, designate type, Plate of 5
- 12. Cream puffs, unfilled, Plate of 5
- Any other pastry without yeast or leavening agent, designate type, plate of 5
- 14. Plain muffins, white flour, Plate of 5
- 15. Bran muffins, designate type of Bran, Plate of 5
- 16. Fruit muffins, designate type, Plate of 5
- 17. Chocolate muffins, Plate of 5
- 18. Any other muffins, designate type, Plate of 5

A Champion Exhibit of Division B will be selected from the blue-ribbon exhibits.

### **Division Letter: C - CAKES**

\*\*NOT frosted. 1/2 Cake

### Class #:

- 1. Angel food cake
- 2. Holiday fruit cake
- 3. Chiffon cake
- 4. Chocolate cake
- 5. Rolled cake (no less than 5"), suitable filling, unfrosted
- 6. Pound cake
- 7. Spice cake
- 8. Carrot cake
- 9. Sponge cake
- 10. White cake
- 11. Cupcakes, light, Plate of 5, paper cups
- 12. Cupcakes, dark, Plate of 5, paper cups

Layered Cakes, 2 or more layers, frosted, 1/2 cake on a domed cake plate

- 13. Layered chocolate cake (any kind)
- 14. Layered coconut cake
- 15. Layered marble cake, suitable frosting
- 16. Any other layered cake, designate type

A Champion Exhibit of Division C will be selected from the blue-ribbon exhibits.

### Division Letter: D - COOKIES, BAR, CANDY

\*\*NO frosting

Drop Cookies - Plate of 5

### Class #:

- Sugar
   Chocolate chip
   Molasses, soft
   Macaroon
   Oatmeal, plain
   Molasses
- 4. Oatmeal with raisins or craisins 9. Any other drop cookie, designate
- 5. Chocolate type

### Rolled, Cutout, Molded Cookies - Plate of 5

10. Sugar13. Chocolate11. Gingerbread14. Shortbread12. Peanut butter15. Biscotti

### Sandwich, Filled Cookies – Plate of 5

- Macarons (2 macaron cookies sandwiched together), any flavor, may have any type of filling, designate type
- 17. Thumbprint cookie, may have any type of filling, designate type
- Any other sandwich or filled cookie, may have any type of filling, designate type

### No-bake, Refrigerator, Pressed Cookies - Plate of 5

- 19. Refrigerator cookie, e.g. Pinwheel, designate type
- 20. Pressed cookie, e.g. Spritz, designate type
- 21. No bake cookie, designate type

### Dietary needs Cookies - Plate of 5

- 22. Sugar free, designate type
- 23. Gluten free, designate type
- 24. Any other dietary needs cookies, designate type

### Bar Cookies - Plate of 5

- 25. Brownies, chocolate, with or without nuts
- 26. Brownies, blond, with or without nuts
- 27. Lemon bars
- 28. Any other fruit bars, designate type
- 29. Granola bars
- 30. Any other bar cookie, designate type

### Candies/Sweets - Plate of 5

- 31. Caramels
- 32. English Toffee
- 33. Fudge, any flavor, designate type
- 34. Peanut brittle, designate type
- 35. Turtles
- 36. Sugar free candy, designate type

A Champion Exhibit of Division D will be selected from the blue-ribbon exhibits.

### **Division Letter: E - PIES and CHEESECAKES**

- A. Pie crust must be homemade from scratch & rolled out, no graham cracker crust.
- B. Pies must be 8" or less in diameter at the inside top edge.
- C. Cheesecakes may have any type homemade crust

### Class #:

- 1. Apple Pie, 2 crust
- 2. Berry Pie, designate type
- 3. Cherry Pie
- 4. Lemon Meringue Pie
- 5. Peach Pie
- 6. Pecan Pie
- 7. Pumpkin Pie
- 8. Any other pie, designate type
- 9. Cheesecake, plain, baked, ½ cake
- 10. Cheesecake, plain, no bake, ½ cake
- 11. Any other baked cheesecake, designate type,  $1\!\!/_{\!2}$  cake
- 12. Any other no bake cheesecake, designate type, ½ cake

A Champion Exhibit of Division E will be selected from the blue-ribbon exhibits.

### Division Letter: F - DECORATED CAKES, COOKIES, CUPCAKES, ETC.

- A. A dummy cake must be used where specified
- B. Use any suitable frosting
- C. Exhibits must be on a sturdy base of covered cardboard

### Class #:

- 1. Decorated cake, any occasion, dummy cake
- 2. Decorated Tier cake, any occasion, dummy cake
- 3. Decorated cake with fondant frosting, dummy cake
- 4. Decorated cake, Current Year Fair Theme, dummy cake
- 5. Decorated cookies, any occasion, real cookies, Plate of 5
- 6. Decorated cupcakes, real cupcakes, Plate of 3
- 7. Decorated sculptured cake, real cake
- 8. Decorated gingerbread sculpture, real gingerbread
- 9. Decorated holiday cookies, 4 distinctly different cookie flavors, 2 cookies of each flavor, 8 total cookies
- 10. Decorated pull-apart cupcake cake

A Champion Exhibit of Division F will be selected from the blue-ribbon exhibits.

### **Letter: G - FOOD PRESERVATION**

- A. Each jar is to be properly labeled on the lid not on the ring as content, date of canning, and method used in preparation and processing. For example: Peaches, Jul/2024, Raw Pack, Thin Boiling Syrup, Boiling Water Bath, 25 Minutes.
- B. All canning is to be in standard type jars with a NEW 2-part lid including ring. All entries MUST have the ring left on the jar. No paraffin will be allowed.
- C. No refrigerator or freezer recipe products.
- D. All entries will be judged based on the most recent USDA guidelines (available from UW-Extension office). Refer to the Ball/Kerr Canning and Preserving Book and/or UW-Extension Publications.

Premiums: 1st - \$1.75 2nd - \$1.50 3rd - \$1.25 4th - \$1.00

### Class #:

Fruits (not to be opened unless judging requires opening)

- 1. Any Canned Fruit Pie Filling, labeled
- 2. Applesauce
- 3. Blackberries
- 4. Cherries, pitted
- 5. Peaches
- 6. Pears
- 7. Raspberries, red or black
- 8. Any Other Canned Fruit, labeled

Vegetables (not to be opened unless judging requires opening)

- 9. Asparagus
- 10. Beans, green, cut
- 11. Beans, wax, cut
- 12. Beets
- 13. Corn, whole kernel, cut from cob
- 14. Mixed Vegetables
- 15. Peppers
- 16. Red Tomato Juice
- 17. Sauerkraut, fermentation must be complete
- 18. Tomatoes, whole or quartered, canned in own juice
- 19. Any other canned vegetable, labeled

### Jellies, Jams, and Preserves

Jars may be opened for judging. Must include method of processing and minutes. No wax paraffin. Preserves are to be in pint or quart sized jars. Jellies and jams must be in jelly jars.

### Jellies

- 20. Crabapple or apple, labeled
- 21. Grape
- 22. Mint Jelly

- 23. Raspberry, red or black
- 24. Combination of Two Fruits, labeled
- 25. Any other jelly not listed, labeled

### Fruit Jams (cooked)

- 26. Cherry
- 27. Grape
- 28. Peach
- 29. Raspberry, red or black
- 30. Strawberry
- 31. Two or more fruit jams, labeled
- 32. Any other single fruit jam, labeled
- 33. Marmalade, labeled
- 34. Apple butter or other butter, labeled

### Preserves

- 35. Cherry
- 36. Peach
- 37. Plum
- 38. Raspberry, red or black
- 39. Strawberry
- 40. Any other fruit preserve not listed above, labeled

Pickles, Relishes, and Others (not to be opened unless judging requires opening)

- 41. Asparagus, pickled
- 42. Beets, pickled
- 43. Chutney, labeled
- 44. Corn relish
- 45. Dill Cucumbers, sliced pickles
- 46. Dill Cucumbers, spears
- 47. Dill Cucumbers, whole
- 48. Dilly Beans
- 49. Any fruit relish, labeled
- 50. Salsa, any variety, labeled
- 51. Sliced bread & butter pickles
- 52. Combination of two or more pickled vegetables, labeled
- 53. Any Other Pickle, not listed above, labeled
- 54. Any Other Vegetable Relish, not listed above, labeled

### **Dehydrated Foods**

Display in pint jars with label that includes the following:

Name of Product, Length of Dehydration, Dehydration process (commercial dehydrator or oven).

- 55. Apples
- 56. Bananas
- 57. Peaches
- 58. Pears
- 59. Cherries
- 60. Any Other Fruit, labeled
- 61. Fruit leather, labeled
- 62. Peppers
- 63. Potatoes
- 64. Mixed Vegetables for Soup or Stew, name vegetables on label
- 65. Other Vegetable, labeled
- 66. Herbs, labeled
- 67. Meat Jerky, whole meat, labeled, attach card explaining pre-treatment
- 68. Meat Jerky, ground meat, labeled, attach card explaing pre-treatment

A Champion Exhibits of Division G will be selected from the blue-ribbon exhibits.

A Foods and Nutrition Department Grand Champion Exhibit will be selected from the Champion exhibits of all divisions.

### **Division Letter: H - DAIRY PRODUCTS**

- A. A. Check-in Time: (Division H) Friday between 9AM and Noon in the Open Class Building. See General Rules for All Exhibitors in the front of the book.
- B. Judging Time: (Division H) Friday 1PM in the Open Class Building
- C. Release Time: Sunday 7PM (walk out only) & 8PM (vehicles)
- D. If entry tag is NOT correct or the exhibit is entered in the wrong class, the entry will be disqualified. It is the exhibitor's responsibility to make sure the entry tags are correct before judging. No exceptions allowed.
- E. Entry shall be labeled as to the category, type of entry and date that the entry was made.
- F. One entry will be allowed per exhibitor in any one class number.
- G. No commercial product may be entered.
- H. Paper plates will be provided for all entries.
- Entry should be transported in containers that are kept cold with ice or ice packs such that the temperature of the entry is maintained at 40 degrees or less.
- J. Entry must be made from pasteurized milk.
- K. Entry must be free from mold or other growth and discoloration, except in certain specialty cheeses (i.e. Bleu, Smoked Caraway, Cheddar, etc.).
- L. Cheese shall be displayed as either a 1/4 cup sample of soft cheese or 1/8th of a 2-pound wheel. Other pieces of larger cheese will be accepted, so long as they are approximately 1/2 pound.
- M. Depending on availability of refrigeration, entry will either be on display or pictures of the winning entry will be displayed for the duration of the Fair
- N. A "Judges Choice" ribbon may be given at the Judge's discretion to an outstanding exhibit in this division.

Premiums for Divisions H:

1st - \$3.00 2nd - \$2.50 3rd - \$2.25 4th - \$1.50

### Class #:

- Hard Cheese, made from the milk of a cow, goat, sheep or a blend of milk, with or without flavoring. Examples include but are not limited to: Cheddar, Parmesan, Asiago, Swiss
- Soft Cheese, made from the milk of a cow, goat, sheep or a blend of milk, with or without flavoring. Examples include but are not limited to: Cheese Curds, Cottage Cheese, Brie, Cream Cheese
- 3. Hard Fruit and Cheese, must contain fruit. Examples include but are not limited to: Cheddar and Apple
- 4. Soft Fruit and Cheese, must contain fruit.
- 5. Cultured Butter, non-commercial grade, handmade butter without flavoring
- 6. Cultured Butter, non-commercial grade, handmade butter with flavoring
- 7. Yogurt, any type, with flavor
- 8. Yogurt, any type, without flavor

A Champion of Division H will be selected from the blue-ribbon winners and the judge's choice ribbon.

### \*\*NEW OPEN CLASS DEPARTMENT 125 SPECIAL\*\* Division Letter: I - CHARCUTERIE BOARD FOR 2

- A. Check-In Time: Friday 10:30AM-12:30PM. A photo will be taken of you and your entry to be on display throughout the fair.
- B. Judging Time: Friday following Department 125 Division H Dairy Products judging in the Open Class Building.
- C. Release time: Can be picked up directly following judging or will be used for sampling.
- D. Judging criteria:
  - a. Appearance, taste,
  - b. Must meet the following requirements:
    - i. Must use a board no larger than 10" x 10"
    - ii. Must include 3"x 5" note card with your entry indicating all components including type of product, weight (for meat/cheese), and if purchased/made

### Class #:

- 2024 Theme: A Picnic in the Hay Field for 2 (Main Course Charcuterie)
   2025 Theme: Let the Good Times Grow for 2 (Main Course Charcuterie)
- 2. Holiday Theme (ex: Christmas, Thanksgiving, Easter, etc.)

### **OPEN CLASS DEPARTMENT 126 - CLOTHING**

- A. Check-in Time: Tuesday between 2PM and 7PM in the Open Class Building. See General Rules for All Exhibitors in the front of the book.
- B. Judging Time: Wednesday 9AM in the Open Class Building
- C. Release Time: Sunday 7PM (walk out only) & 8PM (vehicles) Claim checks must be presented to claim your exhibits.
- D. If entry tag is NOT correct or the exhibit is entered in the wrong division or class, the entry will be disqualified. It is the exhibitor's responsibility to make sure the entry tags are correct before and all changes to existing entry tags must be done by 6PM on Tuesday. No exceptions allowed.
- E. One entry will be allowed per exhibitor in any one class number.
- F. Attach entry tag to the upper right hand corner of the entry as you look at it using a safety pin.
- G. Items must be clean and ready for exhibiting. (No animal hair, spots, etc.)
- H. Entries must not have been in previous competitions at the Kenosha County Fair.
- I. Entries must have been finished within the last 2 years.
- J. Unless specified, entries are NOT to be store bought.
- K. Embellishments must be washable and sewn.
- L. A Champion Exhibit will be selected from the blue-ribbon exhibits in Division A and Division B.
- M. A Clothing Department Grand Champion Exhibit will be selected from the Champion exhibits of Division A and Division B.
- N. A "Judges Choice" ribbon may be given at the Judge's discretion to an outstanding exhibit in the Clothing Department.

### **ADULT CLOTHING**

### Division Letter: A

Premiums: 1st - \$3.00 2nd - \$2.50 3rd - \$2.25 4th - \$1.50 Class #:

- 1. Lined Coat or Blazer
- 2. Unlined Jacket, Coat, Blazer not Fleece
- 3. Suit or Pant Suit 2 or more pieces
- 4. Bridal Gown/Dress
- 5. Special Occasion Dress or Pant Dress not Bridal
- 6. Adult Costume
- 7. Dress or Jumper
- 8. Any garment featuring Hand Stitchery Smocking, Embroidery (garment to be homemade)
- 9. Any garment featuring Machine Embroidery (garment to be homemade)
- 10. Any patchwork garment (garment to be homemade)
- 11. Accessory to be worn ties, scarf, collar
- 12. Head Covering bridal veil, cap, hat
- 13. Sleeveless or Strapless Top
- 14. Sweatshirt or T-Shirt
- 15. Blouse or Shirt with Collar
- 16. Any Lingerie
- 17. Robe or Housecoat
- 18. Sleepwear
- 19. Pants any length with zipper
- 20. Pants any length without zipper
- 21. Skirt
- 22. Vest
- 23. Tote Bag
- 24. Purse
- 25. Fleece, any garment
- 26. Purchased Garment Machine Embroidered
- 27. Purchased Garment Hand Embroidered
- 28. Purchased Garment Embellished
- 29. Garment, recycled, washable and wearable
- 30. Denim Garment

- 31. Any other women's garment not listed above
- 32. Any other men's garment not listed above
- 33. Any clothing item made by a special needs adult

A Champion Exhibit of Division A will be selected from the blue-ribbon exhibits.

### CHILD'S CLOTHING (2-12 YEARS OLD)

### **Division Letter: B**

Premiums: 1st - \$3.00 2nd - \$2.50 3rd - \$2.25 4th - \$1.50 Class #:

- 1. Cap or Hat
- 2. Sleepwear
- 3. Sweatshirt or T-Shirt
- 4. Top with Collar
- 5. Pants with Zipper
- 6. Overalls
- 7. Dress
- 8. Pants any length without zipper
- 9. Fleece, any child's garment
- 10. Outfit 2 Pieces
- 11. Child's Costume
- 12. Garment for Special Occasion
- 13. Child & Doll Coordinating Outfit
- 14. Purchased Garment Machine Embroidered
- 15. Purchased Garment Hand Embroidered
- 16. Purchased Garment Embellished
- 17. Any garment featuring Hand Stitchery Smocking, Embroidery (garment to be homemade)
- 18. Any garment featuring Machine Embroidery (garment to be homemade)
- 19. Any other children's garment not listed above

### **INFANT & TODDLER (UP TO 2-YEAR-OLD)**

- 20. Infant, bonnet, cap or hat
- 21. Bib
- 22. Sleepwear
- 23. Dress
- 24. Fleece, any garment
- 25. Snowsuit/Bunting
- 26. Costume
- 27. Overalls
- 28. 2 or more piece outfit
- 29. Special Occasion outfit
- ${\bf 30.\ Purchased\ Garment-Machine\ Embroidered}$
- 31. Purchased Garment Hand Embroidered
- 32. Purchased Garment Embellished
- 33. Any garment featuring Hand Stitchery Smocking, Embroidery (garment to be homemade)
- 34. Any garment featuring Machine Embroidery (garment to be homemade)
- 35. Any other infant or toddler garment not listed above

A Champion Exhibit of Division B will be selected from the blue-ribbon exhibits. A Clothing Department Grand Champion Exhibit will be selected from the Champion exhibits of Division A and Division B

### **OPEN CLASS DEPARTMENT 127 - QUILTING**

- A. Check-in Time: Tuesday between 2PM and 7PM in the Open Class Building. See General Rules for All Exhibitors in the front of the book.
- B. Judging Time: Wednesday 9AM in the Open Class Building
- C. Release Time: Sunday 7PM (walk out only) & 8PM (vehicles) Claim checks must be presented to claim your exhibits.

- D. If entry tag is NOT correct or the exhibit is entered in the wrong division or class, the entry will be disqualified. It is the exhibitor's responsibility to make sure the entry tags are correct before judging and all changes to existing entry tags must be done by 6pm on Tuesday. No exceptions allowed.
- E. One entry will be allowed per exhibitor in any one class number.
- F. Items must be clean and ready for exhibiting. (No animal hair, spots, etc.)
- G. Entries must not have been in previous competitions at the Kenosha County Fair.
- H. Entries must have been finished within the last 2 years.
- I. Attach all entry tags on the bottom right side of the quilt front.
- J. Coverall quilt labels with masking tape or equivalent.
- K. Exhibitors are able to donate their quilts to the Pie Auction. Please let us know at check-in if you would like to donate your quilt.
- L. A Champion exhibit will be selected from the blue-ribbon exhibits in Division E, Division F, Division G, Division H and Division I.
- M. A Home Furnishings-Quilting Department Grand Champion exhibit will be selected from the Champion winners of Division E, Division F, Division G, Division H or Division I.
- N. A "Judges Choice" ribbon may be given at the Judge's discretion to an outstanding exhibit in the Home Furnishings-Quilting Department.

### Division Letter: A – QUILT MADE BY EXHIBITOR AND HAND QUILTED BY EXHIBITOR

Premiums for Division E-H:

1st - 6.00 2nd - \$4.50 3rd - \$3.00 4th - \$1.50

Class #

- 1. Baby Quilt, no larger than 58", may be rectangle
- 2. Pieced Quilt, any size\*\*
- 3. Whole Cloth Quilt, any size
- 4. Quilt made by a special needs adult, any size
- 5. Quilt made by a First Time Quilter, any size

\*\*In loving memory of Amalie Michajlak, a Kenosha County Fair Exhibitor for 57 years, a ribbon and a \$50.00 check will be awarded to the blue-ribbon winner of Division A, Class #2. Sponsored by the family of Amalie Michajlak.

A Champion Exhibit of Division A will be selected from the blue-ribbon exhibits.

### Division Letter: B – QUILT MADE BY EXHIBITOR AND QUILTED ON HOME SEWING MACHINE BY EXHIBITOR

- 1. Baby Quilt, no larger than 58", may be a rectangle
- 2. Pieced Quilt, Lap to Full
- 3. Pieced Quilt, Queen to King
- 4. Appliquéd Quilt, Lap to Full
- 5. Appliquéd Quilt, Queen to King
- 6. Hand Work Quilt, any size
- 7. Scrap Quilt, Lap to Full\*\*\*
- 8. Scrap Quilt, Queen to King\*\*\*
- 9. Log Cabin Quilt, Lap to Full
- 10. Log Cabin Quilt, Queen to King
- 11. Flannel Quilt, Lap to Full
- 12. Flannel Quilt, Queen to King
- 13. Sampler Quilt, any size
- 14. Machine Embroidery Quilt, any size
- 15. Quilt made by a special needs adult, any size
- 16. Quilt made by first time quilter, any size
- 17. Original Design Quilt, any size
- 18. Quilt made by two or more people, any size

### **OPEN CLASS DEPARTMENT 150 SPECIALS**

2024 Clothing – Black and White Apron. Exhibit accepted Tuesday of fair week: 2PM – 7PM in the Open Class Building

**2025 Clothing** – Child's clothing item with a feature to allow for growth. *Exhibit accepted Tuesday of fair week: 2PM – 7PM in the Open Class Building* 

 Art Quilt, any size. May include piecing, appliqué, embroidery or embellishments. May depict a person, place or thing in realistic or abstract manner.

\*\*\*Southport Quilters Guild will sponsor a ribbon and a \$50.00 check to the blue-ribbon winner of Division B, Class #16

A Champion Exhibit of Division B will be selected from the blue-ribbon exhibits.

### Division C – QUILT MADE BY EXHIBITOR AND QUILTED BY EXHIBITOR ON A LONG ARM MACHINE

- 1. Baby Quilt, no larger than 58", may be rectangle
- 2. Scrap Quilt, Lap to Full
- 3. Scrap Quilt, Queen to King
- 4. Pieced Quilt, Lap to Full
- 5. Pieced Quilt, Queen to King
- 6. Appliquéd Quilt, Lap to Full
- 7. Appliquéd Quilt, Queen to King
- 8. Hand Work Quilt, any size
- 9. Log Cabin Quilt, Lap to Full
- 10. Log Cabin Quilt, Queen to King
- 11. Flannel Quilt, Lap to Full
- 12. Flannel Quilt, Queen to King
- 13. Sampler Quilt, any size
- 14. Machine Embroidery Quilt, any size
- 15. Original Design Quilt, any size
- 16. Quilt made by two or more people, any size
- Art Quilt, any size. May include piecing, appliqué, embroidery or embellishments. May depict a person, place or thing in realistic or abstract manner
- 18. Quilt made by a first time guilter, any size
- 19. Quilt made by a special needs adult, any size

A Champion Exhibit of Division C will be selected from the blue-ribbon exhibits.

### Division D - QUILT MADE BY EXHIBITOR AND COMMERCIALLY QUILTED

- 1. Baby Quilt, no larger than 58", may be rectangle
- 2. Scrap Quilt, Lap to Full\*\*\*
- 3. Scrap Quilt, Queen to King\*\*\*
- 4. Appliquéd Quilt, Lap to Full
- 5. Appliquéd Quilt, Queen to King
- 6. Hand Work Quilt, any size
- 7. Log Cabin Quilt, Lap to Full
- 8. Log Cabin Quilt, Queen to King
- 9. Flannel Quilt, Lap to Full
- 10. Flannel Quilt, Queen to King
- 11. Sampler Quilt, any size
- 12. Machine Embroidery Quilt, any size
- 13. Pieced Quilt, Lap to Full
- 14. Pieced Quilt, Queen to King
- 15. Original Design Quilt, any size
- 16. Quilt made by a first time exhibitor, any size
- 17. Quilt made by a special needs adult, any size
- 18. Quilt made by two or more people, any size
- Art Quilt, any size. May include piecing, appliqué, embroidery or embellishments. May depict a person, place or thing in realistic or abstract manner

A Champion Exhibit of Division D will be selected from the blue-ribbon exhibits.

### Division Letter: E - QUILTING, MISCELLANEOUS

Premiums: 1st - 6.00 2nd - \$4.50 3rd - \$3.00 4th - \$1.50

- 1. Quilted Wall Hanging, Not Holiday
- 2. Quilted Wall Hanging, Holiday
- 3. Quilted Christmas Tree Skirt
- 4. Quilted Christmas Stocking

- 5. Quilted Table Runner, Not Holiday
- 6. Quilted Table Runner, Holiday
- 7. Quilted Pillow
- 8. Quilted Hot Pads, set of two attached together
- 9. Quilted Place Mats, set of 4 attached together
- 10. Table Topper, not rectangular
- 11. Any item made by a special needs adult, not previously mentioned
- 12. Any item not previously mentioned

A Champion Exhibit of Division E will be selected from the blue-ribbon exhibits. A Quilting Department Grand Champion Exhibit will be selected from the Champion blue-ribbon exhibits.

### OPEN CLASS DEPARTMENT 128 - KNITTING AND CROCHETING

- A. Check-in Time: Tuesday between 2PM and 7PM in the Open Class Building. See General Rules for All Exhibitors in the front of the book.
- B. Judging Time: Wednesday 9AM in the Open Class Building
- C. Release Time: Sunday 7PM (walk out only) & 8PM (vehicles). Claim checks must be presented to claim your exhibits. Items must remain on display until 7PM on Sunday.
- D. Please read each entry description carefully. If entry tag is NOT correct or the exhibit is entered in the wrong division or class, the entry will be disqualified. It is the exhibitor's responsibility to make sure the entry tags are correct before judging and all changes to existing entry tags must be done by 6pm on Tuesday. No exceptions allowed. Each exhibitor must put entry tags securely on their own exhibits.
- E. One entry will be allowed per exhibitor in any one class number. All entries in the department MUST BE THE WORK OF THE EXHIBITOR.
- F. Items must be clean and ready for exhibiting. (No animal hair, spots, etc.)
- G. Entries must not have been in previous competitions at the Kenosha County Fair
- H. Entries must have been finished within the last 2 years.
- I. Do not bring furniture for decorative use. Only bring entry to be judged.
- J. In this department, classes which say "any other" are only for items that are not eligible for prizes in other listed classes.
- K. NEW REQUIREMENT: Label Fiber content of yarn used per exhibit on entry tag.
- L. A Champion Exhibit will be selected from the blue-ribbon winners in each Division (A through I).
- M. A Knitting and Crocheting Department Grand Champion Exhibit will be selected from the Champion exhibits in the Knitting and Crocheting Department.
- N. A "Judges Choice" ribbon may be given at the Judge's discretion to an outstanding exhibit in the Knitting and Crocheting Department.

### Division Letter: A - KNITTING FOR INFANTS AND CHILDREN'S (Newborn to 10 years)

Premiums: 1st - \$2.00 2nd - \$1.75 3rd - \$1.50 4th - \$1.25 Class #:

- 1. Afghan or Blanket for baby or toddler
- 2. Cap or Hat
- 3. Dress
- 4. Infant set, 2 or more pieces
- 5. Mittens
- 6. Footwear, Slippers, or Booties
- 7. Stuffed toy or doll
- 8. Sweater or Coat, for infant
- 9. Children's hat and scarf set
- 10. Socks
- 11. Any other knitted item for newborn to 10 years, NOT listed above

### **Division Letter: B - KNITTING FOR ADULTS**

Class #:

- 1. Adult Set (scarf, hat, and mittens)
- 2. Cap or Hat
- 3. Mittens
- 4. Scarf
- 5. Slippers or socks
- 6. Socks
- 7. Shawl, Poncho, or Cape
- 8. Any other knitted item for adult NOT listed above

### **Division Letter: C - MISCELLANEOUS KNITTING**

Class#

- 1. Any Finger knitted item
- 2. Any Arm knitted item
- 3. Holiday decoration
- 4. Kitchen Ensemble Set, 2 or more pieces
- 5. Doily
- 6. Edging or Lace, 2 yards
- 7. Dog coat or sweater
- 8. Doll or teddy bear clothing displayed on a doll or teddy bear, one outfit
- 9. Purse or tote bag
- 10. Stuffed toy or doll
- 11. Any other knitted item for the home, NOT listed elsewhere

### **Division Letter: D - KNITTING - SWEATERS AND HOME ITEMS**

Premiums: 1st - \$3.00 2nd - \$2.50 3rd - \$2.25 4th - \$2.00

- 1. Cardigan or coat, one color (or multi-color skeins), age up to 10 years
- 2. Cardigan or coat, one color (or multi-color skeins), Adult
- 3. Pullover, one color (or multi-color skeins), age up to 10 years
- 4. Pullover, one color (or multi-color skeins), Adult
- 5. Sleeveless sweater or vest, Adult
- 6. Pullover or Cardigan, mixed colors, carrying yarn or bobbins, age up to 10 years
- 7. Pullover or Cardigan, mixed colors, carrying yarn or bobbins, Adult
- 8. Afghan, 48" x 60" or larger (not including fringe)
- 9. Afghan, lap size, at least 36" x 30" but less than 40" x 48" (not including fringe)

### Division Letter: E - CROCHETING FOR INFANTS AND CHILDREN (Newborn to 10 years)

Premiums: 1st - \$2.00 2nd - \$1.75 3rd - \$1.50 4th - \$1.25

Class #:

- 1. Afghan or Blanket for baby or toddler
- 2. Cap or Hat
- 3. Dress
- 4. Infant set, 2 or more pieces
- 5. Mittens
- 6. Footwear, Slippers, or Booties
- 7. Stuffed toy or doll
- 8. Sweater or coat, for infant
- 9. Children's hat and scarf set
- 10. Socks
- 11. Any other crocheted item for newborn to 10 years NOT listed above

### Division Letter: F - CROCHETING FOR ADULTS

Class #:

- 1. Adult set (scarf, hat, and mittens)
- 2. Cap or Hat
- 3. Mittens or gloves
- 4. Scarf
- 5. Slippers
- 6. Socks
- 7. Shawl, Poncho, or Cape
- 8. Any other crocheted item for adult NOT listed above

### **Division Letter: G - Miscellaneous Crochet**

Class #:

- 1. Holiday decoration
- 2. Kitchen Ensemble Set, 2 or more pieces
- 3. Doily, more than 10" across
- 4. Edging or Lace, 2 yards
- 5. Doll or teddy bear clothing displayed on doll or teddy bear, one outfit
- 6. Purse or tote bag
- 7. Stuffed toy or doll
- 8. Pillow
- 9. Any other crocheted item for the home, NOT listed above

### **DIvision Letter: H - CROCHETING - SWEATERS AND HOME ITEMS**

Premiums: 1st - \$3.00 2nd - \$2.50 3rd - \$2.25 4th - \$2.00

- 1. Cardigan or coat, age up to 10 years
- 2. Cardigan or coat, Adult
- 3. Pullover, age up to 10 years
- 4. Pullover, Adult
- 5. Sleeveless sweater or vest, adult
- 6. Afghan, 48" x 60" or larger (not including fringe)
- Afghan, lap size, at least 36" x 30" but less than 40" x 48" (not including fringe)

### Division Letter: I - FELTING AND HAND SPUN YARNS

Premiums: 1st - \$2.00 2nd - \$1.75 3rd - \$1.50 4th - \$1.25 Class #:

Felting - Hand Knitted or Crocheted and Felted

- 1. Hat
- 2. Mittens
- 3. Purse or tote
- 4. Slippers
- 5. Any other hand knit or crocheted and felted item

### Hand Spun Yarn

- 6. 1 oz. skein of hand spun yarn, lace weight with a 4" swatch using the yarn, label with fiber content
- 7. 2 oz. skein of hand spun yarn, worsted weight with a 4" swatch using the yarn, label with fiber content
- 8. Knitted or crocheted item made with yarn spun by exhibitor, label with fiber content

A Champion Exhibit of each Division will be selected from the blue-ribbon exhibits.

A Knitting and Crocheting Department Grand Champion exhibit will be selected from the Champion exhibits of all Divisions.

### **OPEN CLASS DEPARTMENT 150 SPECIALS**

**2024 Knitting and Crocheting** – Knit or crochet a stuffed animal toy cow suitable for a toddler. *Exhibit accepted Tuesday of fair week:* 2PM – 7PM in the Open Class Building

**2025 Knitting and Crocheting** – Knit or crochet a scarf at least 60" long (not including length of any fringe). *Exhibit accepted Tuesday of fair week: 2PM – 7PM in the Open Class Building* 

### **OPEN CLASS DEPARTMENT 129 - HOME FURNISHINGS**

- A. Check-in Time: Tuesday between 2PM and 7PM in the Open Class Building. See General Rules for All Exhibitors in the front of the book.
- B. Judging Time: Wednesday 9AM in the Open Class Building
- C. Release Time: Sunday 7PM (walk out only) & 8PM (vehicles). Claim checks must be presented to claim your exhibits.
- D. If entry tag is NOT correct or the exhibit is entered in the wrong division or class, the entry will be disqualified. It is the exhibitor's responsibility to make sure the entry tags are correct before judging and all changes to existing entry tags must be done by 6PM on Tuesday. No exceptions allowed
- E. One entry will be allowed per exhibitor in any one class number.
- F. Attach entry tag to the upper right hand corner of the entry as you look at it using a safety pin.
- G. Items must be clean and ready for exhibiting. (No animal hair, spots, etc.)
- H. Entries must not have been in previous competitions at the Kenosha County Fair.
- I. Entries must have been finished within the last 2 years.
- J. Do not bring furniture for decorative use. Only bring entry to be judged.
- K. Unless specified, entries are NOT to be store bought.
- L. Embellishments must be washable and sewn.
- M. A Champion Exhibit will be selected from the blue-ribbon exhibits in each Division.
- N. A Home Furnishings Department Grand Champion Exhibit will be selected from the Champion exhibits of all Divisions.
- A "Judges Choice" ribbon may be given at the Judge's discretion to an outstanding exhibit in the Home Furnishings Department.

### **Division Letter: A - NEEDLEWORK**

Premiums for Division A-C:

1st - \$2.25 2nd - \$2.00 3rd - \$1.75 4th - \$1.50

### Class #:

- 1. Napkins, hand or machine embroidered, set of 4
- 2. Napkins, plain, set of 4
- 3. Pillowcases, hand embroidered, 2
- 4. Pillowcases, lace trimmed, no embroidery, 2
- 5. Pillowcases, plain, no embroidery, 2
- 6. Pillowcases, machine embroidered, 2
- 7. Any other hand embroidered home furnishing linen, not a garment
- 8. Any other machine embroidered home furnishing linen, not a garment
- 9. Decorated Kitchen Hand or Dish Towels set of (2) applique, embroidery by hand or machine
- 10. Hot Pads set of (2) attach together
- 11. Placemats, not quilted (4)
- 12. Counted Cross-Stitch any article, 14 count or fewer stitches per inch
- 13. Counted Cross-Stitch any article, 16 count or more stitches per inch
- 14. Printed Cross-Stitch Picture (in frame)
- 15. Novelty Needlework
- 16. Crewel Picture Wool Embroidery
- 17. Needlepoint Picture
- 18. Wall Hanging holiday decoration
- 19. Wall Hanging, wool, no larger than 30"
- 20. Table Runner not quilted
- 21. Table Topper not quilted (no bigger than 24" x 24")
- 22. Pillow Cross-Stitch
- 23. Pillow Embroidered
- 24. Pillow Crewel

- 25. Pillow Needlepoint
- 26. Pillow Latch Hook
- 27. Stuffed Toy
- 28. Handmade Fabric Doll
- 29. Doll Clothes, single item (no doll)

A Champion Exhibit of Division A will be selected from the blue-ribbon exhibits.

### **Division Letter: B - MISCELLANEOUS**

### Class #:

- 1. Holiday Door Hanger
- 2. Seasonal Door Hanger
- 3. Any Tree Ornament (no kits)
- 4. Gift Wrapping, shirt sized box, Seasonal Holiday
- 5. Gift Wrapping, shirt sized box, Baby/Wedding Shower
- 6. Gift Wrapping, shirt sized box, Child's Birthday
- 7. Homemade soap (no kits)
- 8. Homemade Candle, poured or molded
- 9. Four different homemade cards for special occasion
- 10. Scrapbook Page any occasion and placed in plastic sleeve
- Scrapbook Double Page any occasion, placed in plastic sleeves and tied together
- 12. Wreath for any season
- 13. Any Fleece Blanket, crib to lap, not larger than 60" x 78"

### Division Letter: C - ARTIFICIAL FLOWERS

### Class #

- 1. Corsage
- 2. Flower arrangement, spring, no taller than 20"
- 3. Flower arrangement, summer, no taller than 20"
- 4. Flower arrangement, fall, no taller than 20"
- 5. Flower arrangement, winter, no taller than 20"
- 6. Flower arrangement, special occasion, not holiday, no taller than 20"
- 7. Flower arrangement, holiday, no taller than 20"

A Champion Exhibit of Divisions B & C will be selected from the blue-ribbon exhibits.

### Division Letter: D - WOODWORKING - FURNITURE (no kits allowed)

Premiums: 1st - \$7.50 2nd - \$6.00 3rd - \$4.50 4th - \$3.00

### Class #

- 1. Small piece of furniture (chair, stool, table, etc.)
- 2. Large piece of furniture (table, chest, etc.)

### Division Letter: E - WOODWORKING - OTHER WOOD ITEMS (no kits allowed)

Premiums: 1st - \$3.75 2nd - \$3.00 3rd - \$2.25 4th - \$1.50

### Class #:

- 1. Clock for shelf or wall hanging
- 2. Wood, hand carved, dish
- 3. Wood, turned, dish
- 4. Doll House
- 5. Any small article, not furniture
- 6. Painted wood item
- 7. Decorated doll furniture, made by exhibitor, Item must be under 20"
- 8. Birdhouse
- 9. Yard/Garden decoration
- 10. Trivet, any style

A Champion Exhibit of Divisions D & E will be selected from the blue-ribbon exhibits.

### **OPEN CLASS DEPARTMENT 150 SPECIALS**

**2024 Home Furnishings** – Wreath representing the Fair Theme - Hay Bales and Cow Tails. *Exhibit accepted Tuesday of fair week: 2PM – 7PM in the Open Class Building* 

**2025 Home Furnishings** – Set of Four Different Homemade Birthday cards, one each for the following age groups: toddler, child, adult, senior adult. *Exhibit accepted Tuesday of fair week: 2PM – 7PM in the Open Class Building* 

### **Division Letter: F - TABLE SETTINGS**

Premiums: 1st - \$4.50 2nd - \$3.00 3rd - \$2.50 4th - \$1.50

Class #

2024

- 1. Informal Picnic in the Pasture
- 2. Dinner Black and White Colors
- 3. Children Rustic Cabin

2025

- 1. Informal All American County Fair
- 2. Holiday Lunch Lakehouse Luncheon
- 3. Birthday Marvelous Monochrome

**Note:** Card tables will be furnished for two table settings per exhibitor. Exhibitor may enter more table settings, however, it is requested you furnish the additional card tables. Each exhibit must iniclude the following items: tablecloth and/or placemat, napkin, plate, glass and/or mug and/or cup and saucer and a floral or decorative arrangement. No cut fruit, dehydrated food is acceptable. Plan the arrangement, cloth, etc. in keeping with the kind of setting rather than in proportion to the tables provided. Table must be set with only one place setting.

Champion Exhibit of Division D will be selected from the blue-ribbon exhibits.

A Home Furnishings Department Grand Champion Exhibit will be selected from the Champion exhibits of Division A, Division B, Division C, Division D.

### **OPEN CLASS DEPARTMENT 156 - YOUTH**

- A. Check-in Time: Wednesday from 2PM 5PM in the Open Class Building.
   See General Rules for All Exhibitors in the front of the book.
- B. Judging Time: Wednesday at 6PM in the Open Class Building
- C. Release Time: Sunday 7PM (walk out only) & 8PM (vehicles)
- D. If entry tag is NOT correct or the exhibit is entered in the wrong division or class, the entry will be disqualified. It is the exhibitor's responsibility to make sure the entry tags are correct before judging and all changes to existing entry tags must be done by 6PM on Tuesday. No exceptions allowed.
- E. One entry will be allowed per exhibitor in any one class number.
- F. All exhibitors are required to pay an entry fee based upon their age (see entry form for details. Allows entry for all five days of the fair).
- G. Entries shall be the result of the exhibitor's own labor.

Premiums for Divisions S: 1st - \$1.75 2nd - \$1.50 3rd - \$1.25 4th - \$1.00

### **Division Letter: A - PHOTOGRAPHY** (5-8 year old)

5" x 7" color photo, mounted on 8" x 10" black or white poster board or foam board, ready to hang.

Class #:

- 1. Any kind of animal
- 2. A person
- 3. Nature
- 4. Any photo taken by special needs child

### **Division Letter: B - BAKING** (5-8 year old)

Class #:

- 1. Chocolate chip cookies, 3
- 2. Brownies, frosted, 3
- 3. Cupcakes, decorated, 3
- 4. Cut out sugar cookies, decorated, 3
- 5. Small pie amde inn a mini tart pan (5 inches), any kind
- 6. Muffins, any kind, 3
- 7. Item made by child with special needs

### Division Letter: C - ARTS AND CRAFTS (5-8 year old)

Class #:

- 1. Any media picture/drawing, no larger than 12" x 18", framed & ready to hang
- 2. Novelty art, mosaic, collage/montage, sculpture
- Woodworking made by exhibitor (ex: birdhouse, picture frame, clock, trivet, etc.)

- 4. Decorated wood item
- 5. Lego sculpture no taller than 12" or wider than 12"
- 6. Tree ornament for any holiday
- 7. Jewelery necklace
- 8. Jewelery bracelet
- 9. Macrame (ex. keychain, plpany hanger, necklace, etc.)
- 10. Item made by child with special needs

### Division Letter: D - CLOTHING (5-8 year old)

Class #:

- 1. Any garment for a person
- 2. Tie-dyed, any garment, may be purchased
- 3. Embellished garment, must be washable, may be purchased
- 4. Scarf, headband, or hat
- 5. Doll clothes
- 6. Item made by a child with special needs

### **Division Letter: E - KNITTING AND CROCHETING** (5-8 year old) Class #:

- 1. Any knitted or crocheted item
- 2. Item made by a child with special needs

### **Division Letter: F - HOME FURNISHINGS**

Class #:

5 - 8 year-old

- 1. Quilt
- 2. Any fleece blanket, crib to lap, not larger than 60" x 78"
- 3. One special occasion card
- 4. Scrapbook page in plastic insert
- 5. Potholder
- 6. Decorated flower pot
- 7. Decorated picture frame, no larger than 8" x 10"
- 8 Any other home furnishings article
- 9. Item made by a child with special needs

### Division Letter: G - PHOTOGRAPHY (9 - 12 YEARS OLD)

5" x 7" color photo, mounted on 8" x 10" black or white poster board or foam board, ready to hang

Class #:

- 1. Any kind of animal
- 2. A person
- 3. Nature
- 4. Any photo taken by a child with special needs

### **Division Letter: H - BAKING (9 - 12 YEARS OLD)**

Class #:

- 1. Chocolate chip cookies, 3
- 2. Brownies, frosted, 3
- 3. Cupcakes, decorated, 3
- 4. Cut out sugar cookies, decorated, 3
- 5. Small pie made in a mini tart pan (5"), any kind
- 6. Muffins, any kind, 3
- 7. Item made by a child with special needs

### **Division Letter: I - ARTS AND CRAFTS (9 – 12 YEARS OLD)**

Class #:

- 1. Any media picture/drawing, no larger than 12" x 18", framed & ready to hang
- 2. Novelty art mosaic, collage/montage, sculpture
- Woodworking made by exhibitor (ex: birdhouse, picture frame, trivet, clock, etc.)
- 4. Decorated wood item
- 5. Lego sculpture no taller than 12" or wider than 12"
- 6. Tree ornament for any holiday
- 7. Jewelry necklace

- 8. Jewelry bracelet
- 9. Macrame (ex: keychain, plant hanger, necklace, etc.)
- 10. Item made by a child with special needs

### **Division Letter: J - CLOTHING** (9 – 12 YEARS OLD)

### Class #:

- 1. Any garment for a person
- 2. Tie-dyed, any garment, may be purchased
- 3. Embellished garment, must be washable, may be purchased
- 4. Scarf, headband, or hat
- 5. Doll clothes
- 6. Item made by a child with special needs

### Division Letter: K - KNITTING AND CROCHETING $(9-12\ \text{YEARS OLD})$ Class #:

- 1. Any knitted or crocheted item
- 2. Item made by a child with special needs

### **Division Letter: L - HOME FURNISHINGS** (9 –12 YEARS OLD)

### Class #:

- 1. Quilt
- 2. Any fleece blanket, crib to lap, not larger than 60" x 78"
- 3. One special occasion card
- 4. Scrapbook page in plastic insert
- 5. Potholder
- 6. Decorated flower pot
- 7. Decorated picture frame, no larger than 8" x 10"
- 8. Any other home furnishings article
- 9. Item made by a child with special needs

### Division Letter: M - PHOTOGRAPHY (13 - 17 YEARS OLD)

 $5\mbox{"}\ x\ 7\mbox{"}\ color$  photo, mounted on  $8\mbox{"}\ x\ 10\mbox{"}\ black or white poster board or foam board, ready to hang$ 

### Class #:

- 1. Any kind of animal
- 2. A person
- 3. Nature
- 4. Any photo taken by a child with special needs

### Division Letter: N - BAKING (13 - 17 YEARS OLD)

### Class #:

- 1. Chocolate chip cookies, 3
- 2. Brownies, frosted, 3
- 3. Cupcakes, decorated, 3
- 4. Cut out sugar cookies, decorated, 3
- 5. Small pie made in a mini tart pan (5"), any kind
- 6. Muffins, any kind, 3
- 7. Item made by a child with special needs

### Division Letter: 0 - ARTS AND CRAFTS (13 - 17 YEARS OLD)

### Class #:

- Any media picture/drawing, no larger than 12" x 18", framed & ready to hang
- 2. Novelty art mosaic, collage/montage, sculpture
- Woodworking made by exhibitor (ex: birdhouse, picture frame, trivet, clock, etc.)
- 4. Decorated wood item
- 5. Lego sculpture not taller than 12" or wider than 12"
- 6. Tree ornament for any holiday
- 7. Jewelry necklace
- 8. Jewelry bracelet
- 9. Macrame (ex: keychain, plant hanger, necklace, etc.)
- 10. Item made by a child with special needs

### **Division Letter: P – CLOTHING** (13 - 17 YEARS OLD)

### Class #:

- 1. Any garment for a person
- 2. Tie-dyed, any garment, may be purchased
- 3. Embellished garment, must be washable, may be purchased
- 4. Scarf, headband, or hat
- 5. Doll clothes
- 6. Item made by a child with special needs

### **Division Letter: Q - KNITTING AND CROCHETING** (13 - 17 YEARS OLD) Class #:

- 1. Any knitted or crocheted item
  - 2. Item made by a child with special needs

### Division Letter: R - HOME FURNISHINGS (13 - 17 YEARS OLD)

### Class #:

- 1. Quilt
- 2. Any fleece blanket, crib to lap, not larger than 60" x 78"
- 3. One special occasion card
- 4. Scrapbook page in plastic insert
- 5. Potholder
- 6. Decorated flower pot
- 7. Decorated picture frame, no larger than 8" x 10"
- 8. Any other home furnishings article
- 9. Item made by a child with special needs

### **Division Letter: S - FAIR THEME**

### Class #:

- 1. 2024 Theme Draw a picture of a cow, no larger than 8" x 10", framed and read to hang.
- 2025 Theme Make three flowers out of anything but food and display in a container.

### Class #:

- 1. Ages 5 8
- 2. Ages 9 12
- 3. Ages 13 17



## JUNIOR FAIR CHECK IN AND SHOW SCHEDULE

			Judging Location
1 – Dairy Cattle	Tuesday, 5 – 9PM	Friday, approx. 10AM	Show & Sale Arena
,	Wednesday, until 8AM	(following Open Show)	
2 – Beef Cattle	Tuesday, 12 – 8PM	Thursday, approx. 10AM (following Open Show)	Show & Sale Arena
3 – Swine	Tuesday, by 3PM	Wednesday, approx. 9AM (following Open Show)	Show & Sale Arena
4-Sheep	Tuesday, by 6PM	Wednesday, approx. 3:30PM (following Open Show)	Show & Sale Arena
5 – Goats	Tuesday, by 9PM	Thursday, approx. 3PM (following Beef Show)	Show & Sale Arena
6 – Horse & Pony	Wednesday, before 8AM	Friday, 8AM	Horse Show Ring
7 – Poultry	Tuesday, 5 – 9PM	Thursday, 8:30AM	Tent north of Poultry Barn
8 – Rabbits	Tuesday, 4 – 9PM	Friday, 8:30AM	Tent north of Rabbit Barn
9 – Dogs	Wednesday, prior to 9AM	Wednesday, 9AM	Grass area east of Fair Office
10 – Animal and Veterinary Science	Tuesday, Noon – 7PM	Tuesday, Noon – 7PM	Gold 4-H Building
13 – Cats	Tuesday, prior to 7PM	Tuesday, 7:30PM	Discovery Barnyard Building
14 – Plant & Soil Sciences	Tuesday, Noon – 7PM	Tuesday, Noon – 7PM	Gold 4-H Building
15 – Flowers and House Plants	Tuesday, Noon – 7PM	Tuesday, Noon – 7PM	Gold 4-H Building
16 - Natural Science, Environment, Recycling	Tuesday, Noon – 7PM	Tuesday, Noon – 7PM	Gold 4-H Building
17 – Cloverbuds	Tuesday, Noon – 7PM	Tuesday, Noon – 7P	Gold 4-H Building
18 – Arts & Crafts (formerly Cultural Arts)	Monday, Noon – 7PM	Monday, Noon – 7PM	Blue 4-H Building
20 – Photography, Computers	Tuesday, Noon – 7PM	Tuesday, Noon – 7PM	Gold 4-H Building
22 – Woodworking	Tuesday, Noon – 7PM	Tuesday, Noon – 7PM	Gold 4-H Building
23 – Electricity	Tuesday, Noon – 7PM	Tuesday, Noon – 7PM	Gold 4-H Building
24 – Mechanics	Tuesday, Noon – 7PM	Tuesday, Noon – 7PM	Gold 4-H Building
25 – Foods and Nutrition	Tuesday, Noon – 7PM	Tuesday, Noon – 7PM	Blue 4-H Building
26 – Clothing and Sewing	Tuesday, Noon – 7PM	Tuesday, Noon – 7PM	Blue 4-H Building
27 – Knitting and Crocheting	Monday, Noon – 7PM	Monday, Noon – 7PM	Blue 4-H Building
28 – Home Environment	Monday, Noon – 7PM	Monday, Noon – 7PM	Blue 4-H Building
29 – Family Living, Child Development	Monday, Noon – 7PM	Monday, Noon – 7PM	Blue 4-H Building
32 – Youth Group Scrapbooks & Banners	Tuesday, Noon – 7PM	Tuesday, Noon – 7PM	Gold 4-H Building
33 – Youth Leadership	Tuesday, Noon – 7PM	Tuesday, Noon – 7PM	Gold 4-H Building
34 – Health, Social and Political Science	Tuesday, Noon – 7PM	Tuesday, Noon – 7PM	Gold 4-H Building

### JUNIOR FAIR DEPARTMENT

### **Junior Fair Regulations**

- A. Junior Fair entries are due to Club General Leader before June 30th of the exhibit year. Club General Leaders are responsible for delivering entries to the Kenosha County Fair Office, no later than July 1st of the exhibit year. Please check with the General Leader of your organization/club for exact deadline date for your club.
- B. All exhibitors in the Junior Fair must be members in 4-H, FFA, FHA or any other youth organization having adult leadership in Kenosha County. Adult leaders must be confirmed by their organization and must show educational plan from their organization to the Kenosha County Fair Executive Board prior to February 1st of the year the organization wishes to participate in the Fair. The Executive Board has the authority to approve organizations participation into the Fair. Junior Fair members in kindergarten, 1st and 2nd grade will be judged with 4-H Cloverbuds only. Exhibitors in the abovementioned groups are required to be in Grade 3 as of January 1 of the exhibit year and through one year past high school.
- C. Entries by youth will be disallowed from showing at the Kenosha County Fair if there is not a record of their enrollment in one of the county youth organizations with their address. 4-H youth entries will be disallowed if the youth does not have an approved enrollment in 4-H Online by May 1st. A 4-H Club Leader will certify entrants are registered for countywide projects and are members in good standing. Project certification for entries outside of county wide level projects is not necessary.
- D. Exhibits in the Junior Fair must be a result of the exhibitor's project or projects in which he or she is currently enrolled, and must be the result of the member's own labor during the current school or enrollment year.
- E. The Kenosha County Fair Executive Board has the right to disqualify any Junior Exhibitor from the Kenosha County Fair at any time.
- F. The Kenosha County Fair Executive Board will set the rules regarding tag-in dates, weights, tagging, tattooing, rate of gain and other rules regarding the Kenosha County Fair book exhibits.
- G. Any Junior Fair exhibitor that has been disqualified from any county fair for a project and/or behavioral violation will not be eligible to enter the Kenosha County Fair for three (3) years from the time the violation has taken place.
- H. No exhibitor shall make more than one entry in any one class number (exceptions are livestock exhibits).
- All Junior Fair exhibits are judged by Danish system unless otherwise indicated. When divisions in the Junior and Education Departments are judged according to the Danish system, 4 group placings will be awarded.
- J. First Prize (Blue Ribbon), Second Prize (Red Ribbon), Third Prize (White Ribbon), Fourth Prize (Pink Ribbon)
- K. Exhibitor's ticket. All exhibits in the Junior Fair will be required to purchase an exhibitor's ticket costing \$12.00, except Cloverbud exhibitors. Cloverbuds are exempt from the exhibitor's ticket and therefore have free admission into the Fair.
- L. Health certificates for livestock. See Health Regulations in the front of the book.
- M. Registration papers on livestock exhibited as registered MUST be checked by superintendent before judging begins.
- N. Junior Fair exhibitors may exhibit (if they so choose) in the Open Class. However, if they exhibit in the Open Class, they may not exhibit the same animals, article, or product in the Junior Fair. A Junior Fair Exhibitor wishing to enter Open Class can upgrade their Junior Exhibitor Ticket to a Dual Exhibitor ticket for an additional \$5.00. An entry form for both the Junior Fair and Open Class must be submitted by the respective deadline dates.
- Any exhibitor showing in a division that designates a specific grade, for example, showmanship contests, will be considered on the basis of his or her grade as of January 1 of the present year.
- P. Junior Fair and Open Class livestock shall be housed separately and any Junior Fair exhibitor who fails to house his or her livestock in the area assigned by the superintendent shall forfeit his/her premiums. Mechanical ventilation in the livestock buildings will be used at the discretion of the superintendent.
- Q. When there are 16 or more animals entered in any Junior Fair division at the discretion of the fair superintendents - the division may be divided into approximately equal groups and each group judged as a division. (Swine will split at 10 or more)

- R. No commercial or farm names may be worn by Junior Fair exhibitors while in show or sale ring. Proper and clean attire must be worn in the show and sale ring.
- S. Members staying overnight with livestock must register with the Fair Office, present written permission signatures from parent and superintendent to Fair Police before 9:00 PM of the current day and obtain Police wrist band.
- T. All entry tags must be attached to the projects (non-animal) and filled out properly before the project can be judged. The bottom stub is to be removed and used when picking up the project on Sunday night.
- U. All Junior Fair exhibits must be brought to the judge by the exhibitor. Please see the schedule of judging on Page 34. Each exhibit will receive an evaluation and placing at the time of entry. If it is impossible for an exhibitor to be available at this time, their representative may bring the exhibit to the judge. Youth are strongly urged to participate in the fair face-to-face judging. Youth who do not participate in the face-to-face judging will have their entry automatically lowered one placing. In addition, the judge will have the right to further lower the exhibit placing if the judge is in doubt that it is indeed the youth's project.
- V. No exhibits are to be released before 7PM (walk out only) & 8PM (vehicles) Sunday. Exhibits should be picked up before 9pm on Sunday.
- W. Special care will be exercised in the care of exhibits, but the exhibits are displayed at the owner's risk. Once the item has been judged, in order to receive premium money, it must be left as an exhibit for the duration of the fair, no exceptions. The Department is not responsible for exhibits left on the fairgrounds after the close of the Fair.
- X. Rules specific to individual departments are listed at the beginning of each department section. Also refer to "Rules for Livestock Show at Kenosha County Fair".
- Any youth may participate in Junior Fair regardless of where they live in relation to Kenosha County.
- Z. All animals must be housed in Kenosha County for the duration of project to be eligible for sale at the Fair. If an exception is requested, follow this procedure: Prior to starting a livestock project, a youth must send an email to the Kenosha County Fair Manager (fairmanager@kenoshacofair.com) explaining the need for housing animals outside of Kenosha County. The request will be reviewed by the Kenosha County Fair Executive Board and a decision will be reached and communicated to the youth within 30 days.
- AA. Animal Project Standard Sheets must be signed every year and must be strictly adhered to.
- BB. Participation in Kenosha County Fair events, pre-fair judging, meetings of related activities implies parental/exhibitor permissionn regarding the use and distribution of your image, including but not limited to your name, voice and likeness (image). By attending the events you acknowledge and agree that photographs, video and/or audio recordings may be taken of the exhibitor and the exhibitor grants Kenosha County Fair the right to use the images in electronic and/or print distribution both now and in the future.
- CC. The Kenosha County Fair requires that all exhibitors grades 3 through one year past high school exhibiting an animal in the Beef, Dairy, Goat, Poultry, Rabbit, Sheep, or Swine projects participate in Youth for the Quality Care of Animals (YQCA), a national program focusing on food safety, animal well-being and character development. This program will allow youth to learn about other species of animals; not just the species they show. YQCA content and modules will demonstrate a progression of topic knowledge in designated categories based on youth ages as of January 1: Junior (ages 8-11), Intermediate (ages 12-14), Senior (ages 15-18), and Young Adult (ages 19-21). Exhibitors must be in 4th grade or older to sell in Swine project.
- DD. No cell phones are allowed in the Show & Sale ring while showing.
- EE. All Junior Fair Exhibitors will be held to the Kenosha County Fair Code of Conduct located on page 5 of the Premium Book.

### **JUNIOR FAIR**

### JUNIOR DEPARTMENT 1 - DAIRY CATTLE

- A. Day of Judging: Friday immediately following Open Class Dairy show.
- B. All entries must be in assigned dairy barns on Wednesday before 8AM. Superintendent will begin animal check-in Tuesday evening for animals already present at the fairgrounds and must be completed by 8AM on Wednesday. A representative must be present at the time of check-in.
- C. For age classifications, see State Rules and Regulations in the front of the book.
- D. First and second in the Blue-Ribbon group in the registered divisions will be eligible to show for junior breed championships.
- E. Exhibitors must be in 3rd grade to show dairy cattle.
- F. First year members may only exhibit one animal. Second year members and beyond may exhibit one or more animals. Exhibitors will be held responsible for all animals they choose to exhibit at the fair.
- G. The breed judging order will begin with Holsteins, alternating with Brown Swiss, Ayrshire, Guernsey, etc.
- H. Exhibitors are required to clip and groom their own animals for the Junior Dairy Show.
- Members will conduct themselves at all dairy events in a manner reflecting the positive ideals and goals reflected by the Junior Program.
- J. In order to earn the Special Dairy Premium, ALL dairy project members are required to complete one of the following service options:
  - Work one, two-hour shift at the Kenosha County Dairy Breakfast and one, two-hour shift in the Dairy Promotions Milk Booth at the Kenosha County Fair before NOON on Sunday.
  - Work two, two-hour shifts in the Dairy Promotions Milk Booth at the Kenosha County Fair before NOON on Sunday.
  - Clean clothes and a good attitude are expected.
- K. All animals must be shown by the project member who is exhibiting the animal. If the project exhibitor is unable to show the animal another dairy project member may show the animal. The superintendent is to be notified before the start of the specified dairy division in order to receive the superintendent's approval.
- L. Proper show attire (white pants and white shirt with no commercial advertisement) is expected to be worn by all members at any exhibition of their project animals. (At his or her discretion the show official may prevent an exhibitor from showing until proper show attire is worn.)
- M. ALL Dairy Project members are required to complete "Thank You" cards to businesses or individuals who donated money to the Special Dairy Premium. Members are to complete these "Thank You Cards" and turn them in to the superintendents by the designated time in order to receive their Special Dairy Premium Money. If the "Thank You" cards are not turned in, the project members will not receive their money. Club "Thank You" cards or Project "Thank You" cards are accepted. Any unclaimed money will be returned to the Special Dairy Premium fund.
- N. There is to be NO furniture in the dairy barns (i.e. couches, futons, or benches from outside the barn). Lawn chairs or one picnic table per club will be permitted as long as the space stays clean. Show boxes are to be put on the outside of barn.
- O. All animals must be housed in Kenosha County.

### **Division Letter:**

A. Holstein/Red-White D. Brown Swiss B. Guernsey E. Ayrshire

C. Jersey F. Milking Shorthorn

Premiums: 1st - \$10.50 2nd - \$9.00 3rd - \$7.50 4th - \$5.00 Class #:

1. Bull calf, Spring

4. Heifer calf, Fall

2. Heifer calf, Spring

5. Heifer calf, Summer Yearling

3. Heifer calf, Winter

6. Heifer calf, Spring Yearling

Premiums: 1st - \$13.50 2nd - \$10.50 3rd - \$9.00 4th - \$7.50

- 7. Heifer calf, Winter Yearling
- 8. Heifer calf, Fall Yearling
- 9. Unfreshened Two-Year old

Premiums: 1st - \$15.00 2nd - \$12.00 3rd - \$9.00 4th - \$6.00

10. Junior Two-Year old 15. Cow, 6 years

11. Senior Two-Year old12. Cow, 3 years15. Cow, 7 years & older16. Cow, 7 years & older17. Dry Cow - Three-Year old

13. Cow, 4 years 18. Dry Cow - Four-Year old

14. Cow, 5 years 19. Dry cow, Five-Years & older

Trophies and Awards

Champion Male (Holstein only)

Junior Champion (for each breed exhibited)

Senior Champion (for each breed exhibited)

Grand Champion (for each breed)

Supreme Champion Overall (all breed winners compete) - Traveling Trophy

Premiums for Divisions G - I:

1st - \$12.00 2nd - \$9.00 3rd - \$6.00 4th - \$3.00

### **Division Letter: G - DAM AND OFFSPRING**

- A. Open to any Junior Fair exhibitor showing a dam, exhibited at the Fair this year in either Open Class or Junior Fair, and one of her offspring
- B. All breeds compete in the same division.

Best Dam and Offspring --- Trophy

### **Division Letter: H - PRODUCE OF DAM**

- A. Must be animals shown by one exhibitor
- B. All breeds compete in the same division
- C. 2 animals, any age, any sex, and produce of one cow
- D. Animals need not be owned by same exhibitor

Best Produce of Dam - Trophy

### **Division Letter: I - GET OF SIRE**

A. Three animals or any age (not more than one may be a bull) which are the offspring of the same bull. The name of the sire shall be designated by the exhibitor. The animals need not be owned by a single exhibitor.

Best Get of Sire - Trophy

### **Division Letter: J - CLUB HERD**

Premiums:

1st - \$10.00 2nd - \$8.00 3rd - \$6.00 4th - \$4.00 5th - \$2.00

 Four animals shown by not less than three members of one junior dairy group. Any breed, any age and either sex. Only one herd per club eligible for prize money. Not Danish system. Heeler to be a junior exhibitor.

### BEST FITTED DAIRY ANIMAL

Show halters to the best fitted in each of the Beginning, Junior, Intermediate, and Senior Showmanship classes.

### **Division Letter: K - DAIRY SHOWMANSHIP**

- A. Entrant must show his or her own calf unless otherwise approved by the Dairy Superintendents
- B. To be judged on showmanship and the way the animal is fitted for showing
- C. The top four individuals will receive premium money as listed below, however, all entries will receive ribbon

Premiums: 1st - \$3.75 2nd - \$3.00 3rd - \$2.25 4th - \$1.50 Class #:

- 1. Beginning Showmanship (3rd-4th grade on January 1 or 1st year showing)
- 2. Junior Showmanship (5th-6th grade on January 1)
- 3. Intermediate Showmanship (7th-8th grade on January 1)
- 4. Senior Showmanship (9th grade and above as of January 1. Previous first place winners in the Senior Showmanship are not eligible to show in the above showmanship classes but will show in the Champion Showman class.)

Champion Showman - The winning showman from each age division will compete for Champion Showman.

Top showman in each of the showmanship classes (Award)

#### ALUMNI SHOWMANSHIP

Any former Fair parent or participant may enter alumni class judging for Showmanship. Entrants must show an animal which is being exhibited in Junior Fair or Open Class. Judging will take place after the Champion Showman.

#### JUNIOR DEPARTMENT 2 - BEEF CATTLE

- A. Day of judging: Thursday at 10 AM following Open Class judging
- B. All entries must be in assigned beef barn on Tuesday between 12-8 PM
- C. All beef project members must be in the 5th grade by January 1st of the current year to be able to show and sell at the fair. EXCEPTION- any beef project member who has shown in Open Class beef while in 2nd AND 3rd grade is eligible to show and sell at the fair beginning in 4th grade (if in 4th grade by January 1st of the current year). 4th grade can only sell and show ONF animal.
- D. All exhibitor beef project market steers must be tagged in by superintendent team. Any tag that is not a KCB tag must be removed before fair.
- E. All beef project animals (steers and heifers) must be in the project member's possession by the November weigh-in date with the exception of a junior calf, which is born after January 1st of the exhibit year.
- F. All animals must be housed in Kenosha County and the beef superintendent has the right to "spot check" at any time. Superintendent team must be notified any time your fair steer leaves designated address where animal is housed and again upon animal's return.
- G. All animals must be shown by the Junior Fair member who is exhibiting the animal. In cases of extreme hardship where the project exhibitor is unable to show the animals, another project member may show the animals.
- H. Wild and uncontrollable animals, as declared by the superintendent and/or judge, shall be removed from the fair and showing rights revoked.
- No steer can be shown that was born before January 1st, two years preceding fair. Steers will be mouthed by fair veterinarian to determine age and the first pair of incisor teeth cannot be in wear.
- J. Horns are NOT allowed on steers or market heifers.
- K. No blindfolds, nose leads, breaking halters, etc. will be allowed at the fair.
- L. All steers must be weighed on the Wednesday of fair week beginning at 2 PM. Minimum weight for colored steers is 1100 lbs and for dairy breeds are 1300 lbs.
- M. The beef show will be a blow and go show with no hair length limit. In regard to fitting, blow and go will be defined as NO adhesives, waxes, coloring agents, paints, natural or synthetic fibers, or any other items that would change the basic appearance of any animal. No adding of artificial tail heads, switches, polls, hair, or heels allowed.
- N. To maintain a high degree of confidence and integrity in the show and sale, there will be NO injection of a gas, solid, or liquid to alter the normal conformation or degree of firmness of any animal.
- O. All fitting and grooming will be done in designated fitting area between 5 10 AM each day. No tying of steers outside of the barns (NO EXCEPTIONS). Kenosha County Fair exhibitors are required to fit their own animals for the Junior Show once they are on the fairgrounds. They may be assisted by immediate family members or by another current Kenosha County Fair beef exhibitor.
- P. All beef chutes must be taken down daily by 10 AM.
- Q. Animals must be stalled in barns and pens cleaned by 10 AM. Animals may not leave for remainder of the day/night without superintendent approval.
- R. We reserve the right to request samples on any animal. If there is a question on any animal, we shall request a post mortem tissue sample at the expense of the Livestock Sales Team. A signed market animal drug history form is required for all livestock entries.
- S. No dismantling of decorations or equipment in the barns without superintendent approval.
- Failure to comply with superintendent's interpretation of rules could result in removal from the show and/or sale.

#### **Division Letter: Heifers**

A. Angus E. Simmental
B. Charolais F. All Other Breeds
C. Hereford G. Crossbred

D. Shorthorn

Base dates for beef heifers:

**Junior Calf:** Born on or after January 1 of exhibit year. Must be at least

four months old at time of exhibit.

Senior Calf: Born during the period of September 1 to December 31 of

year preceding fair.

Summer Yearling: Born during the period of May 1 to August 31 of year

preceding fair.

Junior Yearling: Born during the period of January 1 to April 30 of year

preceding fair.

Senior Yearling: Heifer born during the period of September 1 to December

31 two years preceding fair.

Premiums: 1st - \$10.50 2nd - \$9.00 3rd - \$7.50 4th - \$5.00

Class #:

1. Heifer, Junior Calf

Premiums: 1st - \$13.50 2nd - \$10.50 3rd - \$9.00 4th - \$7.50

2. Heifer, Senior Calf

3. Heifer, Summer Yearling

4. Heifer, Junior Yearling

5. Heifer, Senior Yearling

Premiums: 1st - \$9.00 2nd - \$7.50 3rd - \$6.00 4th - \$5.00

6. Cow, 2 years old and older (Cow only)

Champion female of all breeds (Ribbon & Trophy)

Champion Heifer - Ribbon

#### **MARKET BEEF**

#### **Division Letter:**

- H. Anaus
- I. Hereford
- J. Shorthorn
- K. Simmental
- L. Maine-Anjou
- M. English Crossbred both parents are of English breeds (no exotics). i.e. Herefored, Angus, Shorthorn.
- N. Exotic Crossbred one parent of exotic breed. i.e. Simmental, Charolais, Santa Gertrudis, etc.
- 0. Dairy Beef Crossbred- one parent is beef breed and one parent is dairy breed
- P. Dairy Steer- both parents are dairy breeds
- Q. Any Other Breed will follow breed association guidelines. Red Angus, Chi, and Charolais will fall in this class.
- R. Maintainer

#### Champion (Ribbon)

No state aid shall be paid for more than one premium awarded to an exhibitor under one weight class, except 2 may be awarded in the highest weight class. The champion animal from each of the above market beef divisions will compete for:

Grand Champion & Reserve Champion (Ribbons) One Champion market steer from each Division (H-Q) - Trophies Grand Champion & Reserve Champion Market Steer - Trophies

#### **Division Letter: S - BEEF SHOWMANSHIP (MANDATORY)**

Entrants must show his or her own beef to be judged on showmanship and the way the animal is presented for showing. Only the top four individuals receive premium money as listed below, however, all entries will receive ribbons.

Premiums: 1st - \$3.75 2nd - \$3.00 3rd - \$2.23 4th - \$1.50 Class #:

- 1. Junior Showmanship (4th 6th grade on January 1 of exhibit year)
- Intermediate Showmanship (7th 8th grade on January 1 of exhibit year)
   Previous first place winners in Junior and Intermediate Showmanship must show in the NEXT level up of showmanship class.
- Senior Showmanship (9th grade and above as of January 1 of exhibit year) Previous first place winners in the Senior Showmanship are not eligible to show in the above showmanship classes, but will show for Champion Showman.
- 4. Champion Showman- Open to this year's first place winners in the Junior, Intermediate, and Senior Showmanship classes and first place winners of previous years in the Senior Showmanship who are exhibiting in the Junior Beef Department this year.

An award will be presented to the top showman in each of the above classes. In addition, an award for the top showmen of Polled Hereford cattle in the Junior Fair, FFA organizations, and Junior, Intermediate, and Senior classes will be awarded.

#### **JUNIOR DEPARTMENT 3 - SWINE**

- A. Day of judging: Wednesday at 9:00 AM (immediately following the Open Class show)
- B. All entries must be in assigned pens by Tuesday at 3 PM.
- C. For age classifications, see State Rules and Regulations in the front of the book.
- D. Any swine project member (3rd grade and older) may enroll in the swine project. However, if they don't meet the age/grade requirement for selling at the auction, they may show in the Open Class at the Fair. In short, only swine project members in the 4th grade or above may show Junior Fair market swine. 4th graders and any first-year project member in 4th grade or above may sell two (2) market swine or up to two (2) large animals.
- E. We will follow the Wisconsin State Fair Health Rules, subject to change. Health papers must be presented to barn superintendent before animals are unloaded. No faxed papers are allowed.
- F. All pigs will be tagged and registered by May 1st. Exhibitor can tag up to and register up to four (4) pigs.
- G. All animals must be shown by the Junior Fair member who is exhibiting the animal. If the exhibitor is unable to show the animal, another project member may show the animal with consent of the superintendent.
- H. Sampling to be done by the Livestock Sales Team for the Champion and Reserve Champion will be at the expense of the Livestock Sales Team. We do reserve the right to request samples of any animal. On any animal that there is a question about, we shall request a post mortem tissue sample at the expense of the Livestock Committee. A signed market animal drug history form is required for all livestock entries.
- I. Any surgical procedure or injection of any foreign substance or drug or the external application of any substance (irritant, counterirritant, or similar substance) which could affect the animal's performance or alter its natural contour, confirmation, or appearance, except external applications of substances to the hoofs or horns of animals which affect appearance only and except for surgical procedures performed by a duly licensed veterinarian for the sole purpose of protecting the health of the animal, is prohibited.
- J. Use of wood shavings is mandatory at the Fair. The exhibitor must have all pens cleaned and feed pans out by 9AM each day of the fair.
- K. The only scale allowed on the fairgrounds is the official swine scale.
- L. Ear tag numbers must be listed on health papers.
- M. All animals must be housed in Kenosha County or as approved by the Kenosha County Fair Executive Board.
- N. The Swine Show is a terminal, or all kill show. Any hog that is on the fairgrounds will be bound for slaughter.

- 0. The barrow or gilt must weigh between 225 and 290 pounds.
- P. Junior Exhibitors must have attended at least 3 4H project meetings or made arrangements with the Junior Swine Education Team
- Q. Junior Exhibitors must be registered as an active 4H member through the UW-Extension 4H office for Kenosha County.

#### **Division Letter: A Market Stock**

- 1. Market Duroc
- 2. Market Chester White
- 3. Market Poland China
- 4. Market Spot
- 5. Market Hampshire
- 6. Market Yorkshire
- 7. Market Berkshire
- 8. Market All Other Breeds
- 9. Market Crossbred

MARKET SWINE SHOW: Only single market animals will be shown. There will be separate divisions for all breeds. Each exhibitor can show two single market hogs. Example: You may show 1 purebred & 1 crossbred or 2 purebred or 2 crossbreds. Each will be broken into their own weight class. There must be at least 10 entries per class before superintendents will consider splitting classes. Identification registry papers of registered pigs must be turned in at the time of weigh in to the superintendent and their staff. Telephone calls and other communications from the breed associations certifying application for registration will not be accepted. All animals shown in the junior swine department shall be owned by the junior exhibitor.

To prove ownership, youth must provide evidence that junior exhibitor is part of family or farm operation as legal owners on registration papers as verified by letter from Breed Association or notarized statement signed by parent/ legal guardian, junior exhibitor and notary public. Litter recording or individual registration will be accepted if they comply with the specific Breed Association regulations or rules. Duroc Breed Association does not provide litter recording service. The identification and ear notching indicated on the registration certificate must correspond with the animal to be exhibited. All pigs must comply with the acceptable ear notch system. Purebred market hogs must have an individual registration paper. Market hogs without purebred papers will be shown as crossbreds.

Grand Champion, Reserve Champion, & Champions of Each Breed (Awards)

#### **Division Letter: S - SWINE SHOWMANSHIP**

Exhibitor must show his/her own hog. To be judged on basis of appearance of the showman, showmanship and the fitting of the animal. Only the top four individuals receive premium money in each division as listed below, however, all entries will receive ribbons. Exhibitors that win their class must move up to the next class the next year.

Premiums: 1st - \$3.75 2nd - \$3.00 3rd - 2.25 4th - \$1.50 Class #:

- Beginning Showmanship 3rd-4th grade members as of January 1 of exhibit year and any first year member of the swine project regardless of age. All returning members will be placed in age appropriate bracket.
- Junior Showmanship 5th-6th grade members as of January 1 of exhibit year (Champion Junior Showman Award)
- Intermediate Showmanship 7th-8th grade members as of January 1 of exhibit year. (Champion Intermediate Showman Award)
- 4. Senior Showmanship 9th grade and above members as of January 1 of exhibit year. (Champion Senior Showman Award)
- Open to this year's first place winners in the Beginning Junior, Intermediate and Senior Showmanship classes and first place winners of previous years Senior Showmanship, who are exhibiting in the Junior Swine Department this year.
  - Champion Showman (Award) & Reserve Showman Award

#### **JUNIOR DEPARTMENT 4 - SHEEP**

- A. Day of judging: Wednesday at 3:30 PM, after Open Class Sheep
- B. All animals must be in place by 6 PM Tuesday night of the fair. The weigh-in will be Tuesday of the Kenosha County Fair after 6 PM.
- C. Any Junior Fair exhibitor (3rd grade or older) may show in the Sheep Project.
- D. See additional requirements listed under Market Lambs.

#### **Division Letter:**

- A Shropshire
- B Hampshire
- C Suffolk
- D Corriedale
- E Natural Colored
- F Oxford
- G Dorset
- H Southdown
- I Crossbred
- J Dorset Advantage
- K All Other Breeds

Premiums: 1st - \$6.00 2nd - \$4.50 3rd - \$3.00 4th - \$2.00 Class #:

- 1. Ram, spring lamb (born in year of fair)
- 2. Ram, fall lamb
  - 3. Ram, 1 year & under 2
  - 4. Ewe, spring lamb (born in year of fair)
  - 5. Ewe, fall lamb
  - 6. Ewe, 1 year & under 2
- 7. Mature ewe
- 8. Ewe, pen of 2 ewe lambs bred & owned by exhibitor

Champion & Reserve Champion ram of each breed (Ribbons)
Champion & Reserve Champion ewe of each breed (Ribbons)
Champion ram of all breeds & Champion ewe of all breeds (Trophies)

#### **MARKET LAMBS**

- Sheep Project exhibitors 4th grade and above may show and sell market lambs, but any sheep project member may show breeding stock.
- 2. Market lambs must be born on or after January 1st of the current fair year. All male market lambs must be castrated, all female market lambs are eligible. Ewe lambs to be shown as breeding stock do not need to be tagged.
- 3. No one can contact WLIC for tags as all the tags can only come from Kenosha County.
- 4. The only ear tags that will be allowed are the Kenosha County Fair tag, Wisconsin State Fair tag, and Scrapie tag. All other tags will be removed at identification. If a lamb loses an ear tag, the exhibitor must notify Kenosha County Fair Sheep Superintendents immediately so the tag can be replaced. If a lamb is missing a tag upon a visit or arriving at the fair and a Superintendent was not notified, this lamb will be disqualified.
- 5. Exhibitors may identify up to four (4) market lambs at the initial identification. Lambs must be identified by exhibitor or family. A lamb may not be shown at another fair or be shown by another exhibitor other than an immediate family member. Exhibitors that are going to show market lambs must have the lambs tagged by the date set by Kenosha County Fair Superintendent. Exhibitors may only sell two (2) large animals.
- 6. All lambs must physically be at the tag-in, unless specified by Superintendent.
- 7. All lambs must be owned and housed at the location stated on the signed identification form. The Superintendent must be notified prior to moving the lambs in the event of a change in residency. If a project animal is moved from the location stated on the identification form, for any reason or length of time, the exhibitor must notify the Sheep Superintendent prior to taking the animals.
- 8. Kenosha County Sheep Superintendent may make a surprise inspection after contacting a member or a member's parent/guardian to accompany them on their visit to the location where the animal is housed. Superintendent will check to make sure the animal has its proper tag and is receiving care and feed.

- All market lambs must be slick sheared seven (7) days or less before the fair date. No patch shearing will be allowed in the show or sale ring.
- 11. All shearing, grooming, and handling of sheep at the Kenosha County Fair will only be done by people actively involved in the Kenosha County Sheep Project.
- 12. Lambs not displaying proper breed character will be shown in the AOB class as determined by the Superintendent. Pens will be shown based on the criteria of: 50% similarity of finish, weight, and phenotype, 50% overall quality of lambs.
- 13. Pens will be shown first at Kenosha County Fair. An exhibitor is allowed to show two singles, not of the same breed. That exhibitor must show those two singles as a pen to be eligible to show both singles. Pens will be shown by weight and singles by breed, with classes divided at the discretion of Superintendent.
- 14. On Show Day, two hours prior to the beginning of the show, and the ½ hour following the conclusion of the show, the barn will be closed to anyone other than exhibitor, immediate family, and Sheep Project Leaders.
- 15. All sheep are required to stay within a designated area during Show Day and Grand Champion and Reserve Champion market lambs will only be allowed to leave the show ring after the show if accompanied by a Superintendent. All sheep will have DNA pulled.
- 16. Designated areas will consist of the area by the sheep barn, creek, and wash racks and must be visible to Superintendent at all times, until classes are called.
- 17. Lambs showing signs of distress due to unusual handling methods or symptoms of health distress from possible use of drugs or steroids will not be allowed to show. Cool-toweling of lambs is permitted, holding of ice or any frozen object against the lamb is prohibited.
- Each exhibitor will be required to perform barn duty. All pens and feed pans must be removed from the pens by 10AM each day.
- 19. Exhibitors must adhere to proper dress code and must follow drug, alcohol, profanity, and misconduct policy as stated in the fair book.
- 20. All thank you notes for trophy sponsors and buyers must be turned in by 1PM on Sunday to Sheep Superintendent. All pens must be cleaned before leaving the fair on Sunday night.
- 21. Any infraction of the rules and expectations will result in consequences as described in the Kenosha County Fair Code of Conduct policy.

#### **Division Letter: K - PEN OF TWO MARKET LAMBS**

Pens of market lambs are NOT shown by breed. Classes are separated based on the combined weights of both pen lambs.

Premiums: 1st - \$6.00 2nd - \$4.50 3rd - \$3.00 4th - \$2.00 Class #:

1. Pen of two market lambs

-Light Weight -Medium Weight -Heavy Weight

Champion & Reserve Champion Pen of 2 Market Lambs (Trophies)

All market lambs weighed in May of exhibit year, are a part of the Rate of Gain contest. Award will be determined on the basis of the average daily rate of gain from the day of preliminary weighing to the weigh-in at Fair.

#### **Division Letter: Single Market Lambs**

- L Shropshire
- M Hampshire
- N Suffolk
- 0 Corriedale
- P Natural Colored
- Q Oxford
- R Dorset
- S Southdown
- T Dorset Advantage
- U All Other Breeds (AOB) Purebred
- V Crossbred

Premiums: 1st - \$6.00 2nd - \$4.50 3rd - \$3.00 4th - \$2.00

#### Class #:

- 1. Single market lamb (will be shown by breed)
  - Light Weight
  - Medium Weight
  - Heavy Weight

Champion & Reserve Champion Market Lamb (Trophies)

#### **Division Letter: V - SHEEP SHOWMANSHIP**

- A. All exhibitors in grades 3rd-5th as of January 1 of the exhibit year must participate in showmanship classes.
- B. Entrants must show his/her own animal.
- C. Exhibitor is judged on the basis of appearance of the showman, showmanship and the fitting of the animal.
- D. Only the top four individuals receive premium money in each class as listed below, however, all entries will receive ribbons.

Premiums: 1st - \$3.75 2nd - \$3.00 3rd - \$2.25 4th - \$1.50 Class #:

- 1. Junior Showmanship, 3rd-5th grade on January 1 of exhibit year.
- 2. Intermediate Showmanship, 6th-8th grade on January 1 of exhibit year.
- 3. Senior Showmanship, 9th grade or over as of January 1 of exhibit year.
- Open to current year's first place winner and first place winners of previous years in the Senior Showmanship, who are exhibiting in the Junior Sheep Department in the current year.

#### **JUNIOR DEPARTMENT 5 - GOATS**

- A. Day of judging: Thursday afternoon following Beef Show in Show & Sale Arena (approximately 3PM). Champion Goat classes will run Friday following the Dairy Cow Show in the Show & Sale Arena.
- B. All animals must be in place by Tuesday at 9PM.
- C. Members must have met the Kenosha County Goat Project requirements to be eligible to show at the Kenosha County Fair, all animals must be housed in Kenosha County. Exhibitors must be 3rd grade or older to show dairy/pet/ market breeding doe class and 4th grade or older to auction market animals
- D. Goats with full natural horns may be entered in MARKET and COMPANION CLASSES ONLY. Dairy goats must be neatly disbudded or dehorned per AGDA standards (if not naturally polled) and scurs should be less than 2 inches. Goat Superintendent reserves the right to disqualify, remove or isolate goats deemed unsafe.
- E. All MALE goats (wethers) must be castrated.
- F. Youth Show order is as follows: Market Show, Senior Dairy Does, Junior Dairy Does, Showmanship, and Fiber.
- G. In dairy and market breeding stock classes, exhibitors may enter a maximum of 5 animals per class number but will only receive premiums on one entry. (Exhibitor must arrange enough Junior Fair member handlers prior to the start of the show.)
- H. Superintendent may consolidate age classes in the Junior Dairy Doe show if there are fewer than 5 animals entered for that breed.
- Appropriate show attire is required. (All white attire for Dairy Show, must have closed toe shoes.)
- J. Goats should be body clipped BEFORE the fair. Body clipping of goats at fair is strongly discouraged, touch up is allowed.
- K. Dry Does (not in milk) but have freshened in the past may be shown in their respective age classes. Dry milkers over 24 months of age that have never freshened may only be exhibited in the companion goat division.
- L. Pen cleaning and milking must be completed by 10AM each day of the fair.

DAIRY BREEDING DIVISIONS (After each breed, a champion of breed will be chosen) **Division Letter:** 

- A Alpine
- B Lamancha
- C Nigerian Dwarf
- D Nubian
- E Toggenburg
- F Oberhasli
- G Saanen

- H Sable
- I Recorded Grade (Crossbred Dairy Breed)
- J Any Other Breed (Guernsey, Pygmy, Mini Breeds)

Premiums: 1st - \$6.00 2nd - \$4.50 3rd - \$3.00 4th - \$2.00

#### **JUNIOR DAIRY DOE SHOW**

Class #:

Animals in classes 1-5 must not have ever freshened

- 1. Junior Doe Kid (born May of current year or after)
- 2. Intermediate Doe Kid (born March April of current year)
- 3. Senior Doe Kid (born January February of current year)
- Junior Yearling Doe (born August 1 December 31 of two preceding exhibit years)
- 5. Senior Yearling Doe (born before August 1, two years preceding exhibit year and less than 24 months of age)

A Champion and Reserve Champion will be chosen from each breed. An overall Grand and Reserve Champion of the Junior Doe Show will be chosen to compete for Supreme Champion of the Dairy Show.

#### **SENIOR DAIRY SHOW**

Class #:

Animals in classes 6-11 must have freshened including dry milkers

- 6. Yearling Milker Doe, under 2 years in milk
- 7. Junior Milker Doe, 2 years and under 3
- 8. Senior Milker Doe, 3 years and under 4
- 9. Mature Milker Doe, 4 years and under 5
- 10. Senior Aged Does, 5 years and over

A Champion and Reserve Champion will be chosen from each breed. An overall Grand and Reserve Champion of the Senior Doe Show will be chosen to compete for Supreme and Reserve Supreme Champion of the Dairy Show (the fair awards a champion and reserve champion ribbon to the dairy goat show).

#### **GROUP CLASSES**

- A. Group classes will follow the Junior and Senior Breed Classes
- B. Group classes will be grouped by class, not by breed
- C. Exhibitors must identify individual animals in each group and submit this list to the Superintendent prior to the start of the show.

Premiums: 1st - \$6.00 2nd - \$5.00 3rd - \$4.00 4th - \$3.00

#### **Division Letter: K**

Class #:

- 11. Senior Get of Sire 3 does, all by the same sire, one (1) must be in milk, ALL must be in the senior goat classes (they do not need to be owned by the same exhibitor)
- 12. Junior Get of Sire 3 does not in milk with the same sire, under 2 years (they do not need to be owned by the same exhibitor).
- 13. Produce of Dam 2 does, any age, both must have the same mother, both animals owned by the same exhibitor.
- 14. Dam and Daughter 1 doe and Its offspring (offspring can be any age)
- 15. Exhibitor's Herd ALL animals must be owned by the same exhibitor 1 doe under the age of 1 year, 1 doe between 1-2 years, and 1 doe over 2 years of age

#### **MARKET BREED DIVISIONS**

- A. Any infraction of the rules may result in the loss of show/sale rights.
- B. Any Junior Fair Member (3rd grade and above) may exhibit breeding stock. Only members in the 4th grade and above may show market goats for auction.
- C. Markets must have been born after January 1st of current year and be castrated and dehorned before May weigh-in.
- D. A full-sized market goat must be capable of reaching a minimum market weight of 50 pounds and be of appropriate body grade (as determined by the appointed grader at Fair) before fair time to be eligible for auction.

- E. Maximum of 4 market goats may be weighed in May and a maximum of 2 market animals may be brought to the Fair. Exhibitors may only sell two (2) large animals total at the auction.
- F. All animals must be housed in Kenosha County. They must be housed at the location stated on the signed Identification form. The superintendents must be informed in the event of a change of residency prior to moving the animals.
- G. Kenosha County Goat Superintendent reserves the right to make an inspection after notifying the exhibitor and his or her parent/guardian to see the location where the animal is housed. A tag and wellness check will be performed.
- H. The only ear tags that will be allowed at the Kenosha County Fair are the Kenosha County Fair tag and a Scrapie Identification tag. All other tags will be removed at identification. If a goat loses its ear tag, the Goat Project Superintendent needs to be notified immediately so that it can be replaced. If a tag is missing upon arrival to the Fair, the goat will be disqualified.
- Weigh-in at the Fair will be Tuesday following the market lambsin an area designated by the Livestock Sales Team.
- J. All market goats must be slick shorn in order to qualify for show and auction.
- K. Female market breeding stock goats are allowed horns per the breed standard. Goat Superintendent reserves the right to disqualify, remove or isolate goats deemed unsafe.
- L. No Female Dairy Breed Goats will be eligible for auction.
- M. Appropriate show/sale attire is required. (Jeans and plaid long sleeved shirt, closed toe shoes)
- N. Members auctioning animals must hand in a thank you card by the end of the day Saturday of the Fair to the Goat Superintendent to receive their auction check. The card must have a properly addressed and stamped envelope.

#### MARKET CLASS DIVISION:

Premiums: 1st - \$6.00 2nd - \$4.50 3rd - \$3.00 4th - \$2.00

- L Boer
- M Any other Market Breed or Crossbred of Market Breeds (to include: Kiko, Spanish, Boer, Texmaster/Genemaster, Kinder, Boer, Tennessee Meat Goat, Savannah, Myotonic)
- N Crossbred Market/Dairy Breed (up to 50% dairy breed allowed)
- 0 Dairy Wether (castrated male dairy breed)

#### **MARKET CLASS BREEDING DOE DIVISION:**

- P Boer
- Q Any other Market Breed (Kiko, Spanish, Boer, Texmaster/Genemaster, Kinder, Tennessee Meat Goat, Savannah, Myotonic)
- R Any other Crossbred Market (up to 50% dairy breed allowed)

#### Class #:

- 1. Breeding Doe Doeling (under 12 months)
- 2. Breeding Doe Yearling (12-24 months)
- 3. Breeding Doe Aged Doe (24 months and above)

Reserve Grand Champion & Grand Champion (Ribbon)

#### **Division Letter: S - FIBER GOATS**

This division includes: Angora, Cashmere, Pygora, and any crossbred fiber type.

Premiums: 1st - \$6.00 2nd - \$4.50 3rd - \$3.00 4th - \$2.00 Class #:

- 1. Junior Doe Kid (born in current year)
- 2. Yearling Doe (born Jan 1 Dec 1 of previous year)
- 3. Adult Doe (born before Dec 31 of previous year)
- 4. Wether (any age)

#### **Division Letter: T - GOAT SHOWMANSHIP**

Exhibitors are encouraged to participate in showmanship. They will be judged on the basis of appearance of the showman, showmanship, and the fitting of the animal. Only the top four individuals will receive premium money as listed below. All entries will receive ribbons. All entries are as of January 1st of the current year.

Premiums: 1st - \$3.75 2nd - \$3.00 3rd - \$2.25 4th - \$1.50 Class #:

- 1. Novice Showmanship (any age, 1st year members ONLY)
- 2. Junior Showmanship (3rd-5th grade)
- 3. Intermediate Showmanship (6th-8th grade)
- 4. Senior Showmanship (9th grade and above)
- Champion Showman Open to this year's first place winners in the Novice, Junior, Intermediate and Senior Showmanship classes and first place winners of previous years Senior Showmanship, who are exhibiting in the Junior Goat Department this year.

Overall Champion Showman (Ribbon and Award sponsored by the Goat Project Leaders)

#### **Division Letter: U - COMPANION GOAT**

All Companion Goat Classes will run in the Show & Sale Arena following the Dairy Cow Show on Friday.

- Pack and Cart Goats: Exhibitor will be judged on their knowledge of pack or cart goats and how well the handler and animal work as a team. This class is ribbons only.
- Pet Goat: Class is judged on animal's responsiveness to exhibitor (ex: ease of handling, response to name) and exhibitor's general goat project knowledge. Pet animals are NOT judged on confirmation. This class is ribbons only.
- Goat Costume: Class is judged on creativity of exhibitors and goat's costume. This class is ribbons only.
- 4. Goat Obstacle Course: Class is judged on the speed and accuracy in which the goat completes the course. This class is ribbons only.

#### JUNIOR FAIR LIVESTOCK SALE

Chairman: Randall Rossi

#### **ELIGIBILITY OF EXHIBITOR:**

There will be no discrimination of any exhibitor at the show because of race, creed, color, or national origin.

- 1. All entry and weigh-in deadlines SHALL be followed. No exceptions.
- Each exhibitor must be in at least 4th grade and not more than the year following high school graduation as of January 1 of the current calendar year.
- All animals shown in market classes shall be owned and under the daily care of the Junior Fair exhibitor. Other housing and care situations will be approved by the Livestock Sales Team. ALL ANIMALS SHALL BE IDENTIFIED & WEIGHED AT THE STATED TIME ACCORDING TO COUNTY LIVESTOCK SALES TEAM POLICY.
- All forms must be completed and signed by 6PM Thursday of the fair to be eligible for the Livestock Auction on Saturday

#### **ELIGIBILITY OF ANIMALS:**

- Market steers, sheep, swine, goats, and baskets for dairy (champion & reserve champion) will be sold at the Junior Fair Livestock Sale, beginning Saturday at 1PM.
- 2. To be eligible for the sale, animals must meet the following requirements:
  - (a) Steers Minimum weight 1,100 lbs. Holstein steer must be a minimum weight of 1,300 lbs.
  - (b) All eligible animals will be sold.
  - (c) All eligible Grand Champions and Reserve Grand Champions will be sold for slaughter.
  - (d) Market hogs Weights between 225 lbs. 290 lbs. only.
  - (e) Market lambs Must weigh 100 lbs. or over with the exception of purebred Dorpers and Southdowns which must weigh 90 lbs. or more. All lambs must grade prime or choice.
  - (f) Market goats must weigh a minimum of 70 lbs. and grade prime or choice.
- 3. Animals not making weight requirements, grading of finish as determined by the Livestock Sales Team representative (judges or other designated evaluator) will not be sold at the sale. Any and all questions regarding weights, grades or eligibility must be resolved by the evaluator at the time of the initial grading. All decisions are final.

- Animals must be identified by tag or tattoo given at official weigh-in date or its verified replacement.
- 5. All eligible Grand and Reserve Champions sell. A maximum of two animals may be sold by one exhibitor. No exceptions. The Livestock Sales Team reserves the right to determine which 2 champions will sell if more than 2 champions are shown per exhibitor. Exhibitors selling animals in the sale must be present to offer his or her animal in the sale ring. Another club member may sell animals for an owner in cases of extreme hardship. Prior approval from sale chairperson is necessary.
- 6. All sale animals must be clean in order to be eligible for sale.
- 7. Only approved show halters of animals will be allowed. NO other accessories allowed on animal. Ribbon won at the fair may be attached to show halter or exhibitor. NO advertising of farm, company, or firm on clothing or hat.
- 8. All species will have a re-weigh immediately after their prospective shows. The top two placing animals in each breed class will be re-weighed at the discretion of the Livestock Sales Team. A 5% variance from the original fair weigh-in will be allowed. Any other weights will result in immediate disqualification of sale rights.
- All animal weights accepted and eligible for auction must be Kenosha County weights. No weights from any other source will be accepted.
- 10. Any animal pulled from the sale must be withdrawn by 6PM on the day of the show. Notice is to be given to the department superintendent.
- 11. Exhibitors are responsible for market livestock sold, until the exhibitor has turned the animals over to a Livestock Superintendent on Sunday evening at the close of the Fair. Buyers must make arrangements for all livestock to be removed from the fairgrounds on Sunday of the Fair and no later than midnight. No livestock will be allowed on the fairgrounds after midnight. The Fair and Sale Committee will assume no responsibility for lost or missing livestock. Five percent of sale receipts will be withheld by the Livestock Sale Team to be used for promotion.
- 12. No reserve of show rights. No buy backs.
- 13. The mandatory beef, pork and sheep check-off program will be in effect. Beef: \$1 per head sold. Pork: 0.35 of 1% gross value. Sheep: 0.005 per weight.
- 14. All trucking is arranged by the packing houses and Livestock Sales Team.
- 15. Youth project member(s) must grant a member of the Livestock Sales Team access to premise where any animal intended for sale is housed or youth forfeits rights of sale.

#### **JUNIOR DEPARTMENT 6 - HORSE AND PONY**

- A. Written veterinarian proof of tetanus, East/West sleeping sickness and original negative Coggins is required and must be dated within the calendar year of the Fair. Proof of Flu and Rhino immunization is also required and must be dated 2 weeks prior but within 6 months of the Fair opening. If administering your own shots, proof of purchase and/or veterinarian proof (letter head) of shots is required. No phone verification will be accepted. This paperwork must be turned in to the barn superintendent before your horse is unloaded from the trailer and will be held until your horse is released on Sunday evening. Any out-of-state animal requires a valid 30-day health certificate. Horses can be checked by the Fair veterinarian at any time during the duration of the Fair. Sick horses will be sent home.
- $B. \quad \hbox{Current Wisconsin Junior Fair Horse Project class rules and check sheet apply.}$
- C. No stallions over one year as of fair time are eligible to enter.
- D. Grade of exhibitor will be 3rd grade as of the current Junior Fair year. Youth under 3rd grade (of the current Junior Fair year) may not participate.
- E. Junior Fair horses to be owned or managed by exhibitor no later than May 1st, of the current Junior Fair year. In hardship cases, exhibitor, with a signed statement from veterinarian, must appear before the Horse Project Superintendents for ruling. Hardship classes will show ONLY in the specified hardship classes. ID sheets must be received at the Fair office by May 1st for both Horse and Horseless Horse.
- F. All horses and ponies will be kept on the Fairgrounds for the duration of the Fair. Horseless Horse buddies supporting the Horse project may be excluded from the mandatory barn housing rule (approval must be requested to Superintendent prior to May 1 of the Fair year).

- G. Horses must be in place by 8AM on Wednesday and will be released on Sunday at 7PM (walk out) or 8PM (vehicle access). No exceptions.
- H. Stalling arrangements will be made on a first-come, first-served basis. Contact the Superintendent before July 1st.
- Each exhibitor must participate in a showmanship class to be eligible to ride that same day.
- J. An exhibitor may show no more than two (2) horses per show.
  - No exhibitor may take part in more than eight (8) classes; to include not more than one (1) English showmanship, one (1) Western showmanship, one (1) Western pleasure, one (1) Western riding, one (1) English pleasure, one (1) Western horsemanship, one (1) English equitation, one (1) Country Pleasure Driving, one (1) reinsmanship and two (2) trail classes. This rule does not apply to championship classes, the fun classes, the horseless horse classes or exhibition classes.
- L. The same horse may be shown by more than one exhibitor unless they are in the same age group. The only exception is trail. If there is a conflict to meet the show requirements, the state non-qualifying open classes are added to allow for the member to meet their requirement.

#### M. Attire:

**Friday Junior Fair Show:** Proper Western or English attire required for respective classes (exception for exhibition classes).

**Fun Classes:** Long pants, boots, and a full-length shirt are required. (Tucked in t-shirts will be allowed, provided that they are unaltered. They must be plain solid colors or contain the Junior Fair logo. NO CONCERT T-SHIRTS ALLOWED.)

SEI Helmets must be worn whenever mounted.

**Boots:** Riding boots or hard sole work type shoes will be worn by the exhibitor at all times around the barns and while handling and riding horses for the duration of the fair.

- N. Ponies will measure fifty-six (56) inches and under. All horse breeds will be considered ponies, with the exception of the miniature horse.
- O. Horseless Horse members are limited to eight (8) classes to include one (1) each (Western Horseless Horse Showmanship, English Horseless Horse Showmanship, Western Horseless Horse Walk Trot Pleasure, English Horseless Horse Walk Trot Pleasure, Western Horseless Horse Walk Trot Horsemanship, English Horseless Horse Walk Trot Equitation, Horseless Horse Walk Trot Trail, and In-Hand Trail. Horseless Horse members may also participate in the costume class which is not one of the 8 class limitations.
- P. Members grade 6 and over as of the current Junior Fair year, are eligible for horse and pony classes at the State Junior Fair Horse Expo.
- Q. No professional trainers are allowed on the rail during the Friday Junior Fair Show. For questions, see Superintendant.
- R. Adult Class Participants must use a horse that has been exhibited that day. Proper Western or English attire is required - SEI Helmets are required. Participant must complete a liability sheet prior to the adult class. This class will be held on Friday.
- S. Trail will be held on Friday (Can ride English or Western). A minimum of 7 riders is required to run the Trail class. Novelty riding will be after Gymkhana.
- T. No hitting of horses in front of the saddle. This is cause for disqualification.
- U. Some horse displays can be entered under Veterinary Science or Exploring if the member is enrolled in that project.

#### 4-H ENGLISH AND WESTERN HORSE & PONY SHOW

Friday - 8AM SHARP (This show will be moved to Saturday in the case of rain at the Superintendent discretion.)

#### **Division Letter: A - WESTERN SHOWMANSHIP AT HALTER**

Friday - 8AM SHARP (This show will be moved to Saturday in the case of rain at the Superintendent discretion.)

Premiums: 1st - \$8.00 2nd - \$7.00 3rd - \$6.00 4th - \$5.00 Class #:

- 1. Pony Member 13th grade 6th grade
- 2. Pony Member 5th grade 3rd grade
- 3. Horse Member 13th grade 12th grade
- 4. Horse Member 11th grade 10th grade
- 5. Horse Member 9th grade 8th grade

- 6. Horse Member 7th grade 6th grade
- 7. Horse Member 5th grade 3rd grade
- 8. Horseless Horse Member 13th grade 6th grade
- 9. Horseless Horse Member 5th grade 3rd grade
- Hardship Showmanship English or Western Pony or Horse.
   Member any age (open only to hardship cases approved by the Fair Superintendents.
- Open Western Showmanship: This class is added for specific cases only.
   Registration will be day of fair. Determined by the Superintendent
- 12. Championship Western Showmanship (1st & 2nd blue from classes 1 9)
- 13. Ranch Showmanship Exhibition All ages (Ribbons only)

#### **Division Letter: B - ENGLISH SHOWMANSHIP AT HALTER**

- A. Must show in bridle
- B. The Danish System will be used

Premiums: 1st - \$8.00 2nd - \$7.00 3rd - \$6.00 4th - \$5.00 Class #:

- 1. Pony Member 13th grade 6th grade
- 2. Pony Member 5th grade 3rd grade
- 3. Horse Member 13th grade 12th grade
- 4. Horse Member 11th grade 10th grade
- 5. Horse Member 9th grade 8th grade
- 6. Horse Member 7th grade 6th grade
- 7. Horse Member 5th grade 3rd grade
- 8. Horseless Horse Member 13th grade 6th grade
- 9. Horseless Horse Member 5th grade 3rd grade
- Open English Showmanship Non State qualifying: This class is added for specific cases only. Registration will be day of fair. Determined by the Superintendent.
- 11. Championship English Showmanship (First & Second blue from classes 1 9)

#### **Division Letter: C - ENGLISH PLEASURE**

- A. Horse or pony judged to its performance as a pleasure mount
- B. Trophies and ribbons only

#### Class #:

- Pony Hunter Under Saddle or Saddle Seat Pleasure Member 13th grade - 6th grade
- Pony Hunter Under Saddle or Saddle Seat Pleasure Member 5th grade - 3rd grade
- Championship Pony English Pleasure (1st & 2nd blue ribbons from classes 1- 2)
- 4. Horse Hunter Under Saddle Member 13th grade 12th grade
- 5. Horse Hunter Under Saddle Member 11th grade 10th grade
- 6. Horse Hunter Under Saddle Member 9th grade 8th grade
- 7. Horse Hunter Under Saddle Member 7th grade 6th grade
- 8. Horse Hunter Under Saddle Member 5th grade 3rd grade
- Championship Horse English Pleasure (1st & 2nd blue ribbons from classes 4-8)
- 10. Saddle Seat Pleasure Member 13th grade 6th grade
- 11. Saddle Seat Pleasure Member 5th grade 3rd grade
- 12. Championship Saddle Seat Pleasure (1st & 2nd blue ribbons from classes 10-11)
- 13. English Walk-trot Member any age. Judged 50% Pleasure, 50% Equitation. Non-qualifying for the State Expo. Cannot cross enter with any cantor or lope class. Exhibitor must enter their respective showmanship class.
- Horseless Horse English Walk-Trot Pleasure Member 13th grade -6th grade
- 15. Horseless Horse English Walk-Trot Pleasure Member 5th grade 3rd grade
- Open English Pleasure Non-State Qualifying: This class is added for specific cases only. Registration will be day of fair. Determined by Superintendent.

- 17. English Pleasure Driving Member 13th grade 6th grade
- 18. English Pleasure Driving Member 5th grade 3rd grade
- 19. Championship English Pleasure Driving (1st & 2nd blue ribbons from classes 17-18)

#### **Division Letter: D - ENGLISH EQUITATION**

A. Judged on the exhibitor's ability to ride a horse or pony under saddle

Premiums: 1st - \$8.00 2nd - \$7.00 3rd - \$6.00 4th - \$5.00 Class #:

- 1. Reinsmanship Member 13th grade 6th grade
- 2. Reinsmanship Member 5th grade 3rd grade
- 3. Championship Reinsmanship (1st & 2nd blue from classes 1-2)
- 4. Pony Equitation Hunt or Saddle Seat Member 13th grade 6th grade
- 5. Pony Equitation Hunt or Saddle Seat Member 5th grade 3rd grade
- 6. Championship Pony Equitation (1st & 2nd blue ribbons from classes 4-5)
- 7. Horse Hunt Seat Equitation Member 13th grade 12th grade
- 8. Horse Hunt Seat Equitation Member 11th grade 10th grade
- 9. Horse Hunt Seat Equitation Member 9th grade 8th grade
- 10. Horse Hunt Seat Equitation Member 7th grade 6th grade
- 11. Horse Hunt Seat Equitation Member 5th grade 3rd grade12. Championship Hunt Seat Equitation (1st & 2nd blue ribbons from
- classes 7-11)
- 13. Horse Saddle Seat Equitation Member 13th grade 6th grade
- 14. Horse Saddle Seat Equitation Member 5th grade 3rd grade
- 15. Championship Saddle Seat Equitation (1st & 2nd blue ribbons from classes 13-14)
- Open English Equitation Non-State Qualifying: This class is added for specific cases only. Registration will be day of fair. Determined by superintendents.
- 17. Horseless Horse Walk-Trot English Equitation Member 13th grade 6th grade
- Horseless Horse Walk-Trot English Equitation Member 5th grade 3rd grade

#### **Division Letter: E - WESTERN PLEASURE**

- A. Horse or pony judged to its performance as a pleasure mount
- B. Trophies and ribbons only

- 1. Pony Member 13th grade 6th grade
- 2. Pony Member 5th grade 3rd grade
- 3. Championship Pony (1st & 2nd blue ribbons from classes 1-2)
- 4. Horse Member 13th grade 12th grade
- 5. Horse Member 11th grade 10th grade
- 6. Horse Member 9th grade 8th grade
- 7. Horse Member 7th grade 6th grade
- 8. Horse Member 5th grade 3rd grade
- 9. Championship Horse (1st & 2nd blue ribbons from classes 4-8)
- 10. Western Walk-trot Member any age. Judged 50% Pleasure, 50% Equitation. Non-qualifying for the State Expo. Cannot cross enter with any cantor or lope class. Exhibitor must enter their respective showmanship class.
- 11. Horseless Horse Western Walk-Trot Pleasure Member 13th grade 6th grade
- 12. Horseless Horse Western Walk-Trot Pleasure Member 5th grade 3rd grade
- Open Western Pleasure Non-State Qualifying: This class is added for specific cases only. Registration will be day of fair. Determined by Superintendent.
- 14. Country Pleasure Driving Member 13th grade 6th grade
- 15. Country Pleasure Driving Member 5th grade 3rd grade
- Championship Country Pleasure Driving (1st & 2nd blue ribbons from classes 14-15)

#### **Division Letter: F - WESTERN HORSEMANSHIP**

A. Judged on the exhibitor's ability to ride a horse or pony under saddle.

Premiums: 1st - \$8.00 2nd - \$7.00 3rd - \$6.00 4th - \$5.00 Class #:

- 1. Reinsmanship Member 13th grade 6th grade
- 2. Reinsmanship Member 5th grade 3rd grade
- 3. Championship Reinsmanship (1st & 2nd blue from classes 1 3)
- 4. Pony Member 13th grade 6th grade
- 5. Pony Member 5th grade 3rd grade
- 6. Championship Pony (1st & 2nd blue ribbons from classes 4-5)
- 7. Horse Member 13th grade 12th grade
- 8. Horse Member 11th grade 10th grade
- 9. Horse Member 9th grade 8th grade
- 10. Horse Member 7th grade 6th grade
- 11. Horse Member 5th grade 3rd grade
- Championship Western Horsemanship (1st & 2nd blue from classes 7 –
   11)
- Open Western Horsemanship Non-State qualifying: This class is added for specific cases only. Registration will be day of fair. Determined by Superintendents.
- 14. Horseless Horse Walk-Trot Western Horsemanship Member 13th grade 6th grade
- Horseless Horse Walk-Trot Western Horsemanship Member 5th grade
   3rd grade
- 16. Hardship Horsemanship English or Western Pony or Horse Member any age. (Open only to hardship cases approved by Fair Superintendents. Non-qualifying for the State Expo.)

#### **Division Letter: G - TRAIL / WESTERN RIDING**

- A. Will take place after the final show on Friday
- B. Can ride English or Western
- C. Western Riding will be held immediately following the Western show
- D. Trophies and ribbons only

#### Class #:

- 1. Trail Class Member 13th grade 3rd grade
- 2. Horseless Horse Trail Class Member 13th grade 3rd grade
- 3. In hand trail Member 13th grade 3rd grade
- 4. Western Riding Member 13th grade 3rd grade
- 5. Ranch Rail Pleasure Exhibition Member 13th grade 3rd grade
- 6. Ranch Horsemanship Pattern Exhibition Member 13th grade 3rd grade

#### **Division Letter: H - ADULT**

- A. Must use a horse that is already on the fair grounds
- B. Only held on Friday
- C. Trophies and ribbons only

#### Class #:

1. Adult Class

#### Division Letter: I - JUNIOR GYMKHANA FUN SHOW

- A. Trophies & Ribbons only. Day of Judging: Saturday or Sunday at 8:30AM (at the Superintendent's discretion)
- B. Long sleeve shirts, pants and boots must be worn.
- C. Classes shall include all grades from 3rd 13th with no class split with regard to grade in school or size of horse or pony.
- D. In all classes, a first-place medal will be awarded and ribbons down to place #6.
- E. All participants must complete 2 workouts and earn certification by designated clinician for 2 consecutive years (Horse/Rider Combination). Requirements must be completed by August 1 of the current year and must be validated by a Kenosha County Horse Project Leader.

#### Class #:

- 1. Barrel Race
- 2. Flag Race

- 5. Keyhold Race
- 6. LT Special

- 3. Plug Race
- 4. Pole Bending

#### **Division Letter: J - NOVELTY RIDING**

(Trophies & Ribbons only. For classes 1 - 2, Walk-Trot participants are not eligible to participate.)

#### Class #:

- 1. Egg & Spoon
- 2. Water Race
- 3. Bribe Your Horse
- 4. Costume All costumes must be safely secured on the horse & rider. This is a safety factor. No loose articles. All exhibitors must wear SEI approved helmets when mounted & riding boots to participate in this class. Non-lope class. This will include walk-trot participants.

#### **JUNIOR DEPARTMENT 7 - POULTRY**

- A. All entries must be brought between 5-9 PM on Tuesday and caged.
- B. Day of Judging: Thursday, 8:30 AM (Poultry showmanship classes will be iudged in the morning).
- C. Required proper show attire of long sleeves and appropriate long pants must be worn. Exhibitor should be present 1/2 hour before the class starts.
- D. All entrants MUST HAVE a certificate stating that their birds have come from a flock designated as U.S. Pullorum-Typhoid clean, or have a negative Pullorum-Typhoid test within 90 days of movement to public exhibition. See Animal Health Regulations near the front of the fair book, also in Poultry, Department 107 (Open Class). All regulations will be strictly enforced. BIRDS WILL NOT BE PENNED WITHOUT PAPERS.
- E. All turkeys, ducks, geese, poultry, Guinea hens, & peacocks must be tested.
- F. All meat birds which have been pre-registered for the Sale and qualify will be weighed on Thursday afternoon following the show. Junior Fair member and parent are responsible for weigh-in. Weigh-in Committee decisions will be final. If not present for weigh-in, animals will be scratched.
- G. Attendants will feed and water all birds. Water cup and feed cup will be assigned to exhibitors of standard and bantam chickens only. Exhibitors are required to periodically check on their exhibits. All exhibitors are required to sign up for barn duty when their birds are brought in.
- H. All fowl are to be in the possession of the Junior Fair member before April 15th of the current year or from birth.
- I. Review the State Rules & Regulations in the front of the Fair book for guidelines. (Page 11 Cat. G)
- J. It is suggested that exhibitors band each bird for identification. All birds preregistered for the sale will be banded on Thursday.
- K. All animals must have clean bedding by 10AM or result in discipline infraction.
- L. All animals must be shown by the youth member who is exhibiting the animal. If the project exhibitor is unable to show the animal, another project member may show the animal subject to the Superintendent's approval. Required proper show attire of long sleeves and appropriate long pants must be worn. Exhibitor should be present 1/2 hr. before the class starts. Closed toe shoes must be worn.
- M. All varieties are as recognized and defined by the Standard of Perfection except market classes. All birds will be checked for health.
- Only exhibitor, judge and clerks will be allowed in the show ring during show. An area will be provided for spectators.
- 0. Poultry will be released at 7PM (walk out only) & 8PM (vehicles).
- P. Only small animals in Small Animal Auction released after auction.
- Q. Exhibitors may only show a maximum of 3 turkeys.
- R. No cell phone usage in the show ring at any time.
- S. To be eligible to sell, all animals must be housed in Kenosha County. See page 35 letter Z for exceptions.
- T. Judge's decisions are final once awards are presented to the exhibitor.

					um Typhoid free rinary Inspection	Heavy Weight		Q	Л	African
	is well as a Pr	emise ib and	a 9-3 F0	ini or a vete	rmary inspection	<u> </u>	2	3	4	
Certificate.						5	6	7	8	Embden
	d grade and al					9	10	11	12	Toulouse
l. Age classifi	ications. The	date of hato	ching for	determinin	g the distinction	13	14	15	16	Any Other Heavy Weig
-	-	-		xhibit year. /	Age classification					
and Poultry	categories ar					Medium Weig				
		OLD		YOUN	IG	17	18	19	20	Buff
	Male	Female		Male	Female	21	22	23	24	Pilgrim
hickens	Cock	Hen	Co	ockerel	Pullet	25	26	27	28	Saddleback Pomerania
ucks	Old Drake	Old Duck	You	ng Drake	Young Duck	29	30	31	32	Sebastopol
	Old Gander	Old Goose		-	Young Goose	33	34	35	36	·
leese				ng Gander	-	აა	34	33	30	Any Other Medium Weig
urkeys	Old Tom	Old Hen		ung Tom	Young Hen					
igeons	Old Cock	Old Hen	You	ıng Cock	Young Hen	Light Weight		00	40	Obi b
iniciam A THE	DVEV					37	38	39	40	Chinese, brown
ivision: A TUF	KKEY					41	42	43	44	Chinese, white
lass No.						45	46	47	48	Canada
Premiums: 1	1st - \$2.25	2nd - \$1.7	'5 3r	d - \$1.50	4th - \$1.25	49	50	51	52	Egyptian
Old Tom	Old Hen Yo	ung Tom Yo	ung Hen			53	54	55	56	Tuffed Roman
1	2	3	4	Beltsvil <sup>1</sup>	e Small White	57	58	59	60	Any Other Light Weigh
5	6	7	8	Black		-				,
9	10	, 11	12	Bourboi	n Red	Division: D M	IVBKET / II.	TII ITV		
					i i lou			IILIII		
13	14	15	16	Bronze		Cockerel	Pullet			
17	18	19	20	Narraga		1	2			gg types (white ear lobe)
21	22	23	24	Royal P	alm	3	4	Hybrid	Crossbred N	Meat Types (red ear lobe)
25	26	27	28	Slate		5	6	Broiler	s (2 birds. 2	1/2 lbs 4 1/2 lbs. each)
29	30	31	32	White H	lolland	7	8			each over 5 lbs.)
20	00	01	02	(Commerc	cially known as Broad	•	Ü	Hodoto	10 (Z bii do, c	suom over o ibe.)
				White or I	arge Whites)	District F I	ADOL LOW			
33	34	35	36	Any Oth	er Turkey	Division: E L	ARGE FUW	L		
						Class No.				
ivision: B DU	ICKS					Premiums:	1st - \$2.25	5 2nd - \$	31.75 3r	d - \$1.50 4th - \$1.25
Class No.						Cock	Hen	Cockerel	Pullet	
Premiums: 1	lst - \$2 25	2nd - \$1.7	′5 3r	d - \$1.50	4th - \$1.25	American				
				α ψ1.00	πι ψ1.20	1	2	3	4	White Plymouth Rock
	Old Duck Tol	ıng Drake You	ilig Duck							
leavy Weight						5	6	7	8	Any other color
1	2	3	4	Aylesbu	-					Plymouth Rock
5	6	7	8	Muscov	У	9	10	11	12	Wyandotte – White
9	10	11	12	Pekin		13	14	15	16	Wyandotte – Any other
13	14	15	16	Rouen		17	18	19	20	Rhode Island Red
17	18	19	20		er Heavy Weight	21	22	23	24	Jersey Giants
17	10	13	20	Ally Ott	ici ricavy weigin		26	27		New Hampshire
ledium Weight	+					25			28	-
_		00	24	Counce		29	30	31	32	Any other APA
21	22	23	24	Cayuga						recognized American
25	26	27	28	Buff						(examples: Dominiques,
29	30	31	32	Swedisl	h					Buckeyes, Javas)
33	34	35	36	Crested		Asiatic				
	38	39	40	Anv Oth	er Medium	33	34	35	36	Light Brahmas
37			-	Weight		37	38	39	40	Buff Brahmas
37				worgiit				43	44	Any other color Brahma
						41	4/			, ca.c. color braining
						41 45	42 46		48	Cochine
	42	43	44	Runner		45	46	47	48 52	Cochins
Light Weight 41	42				e	45 49	46 50	47 51	52	Langshan
Light Weight 41 45	42 46	47	48	Campbe		45	46	47		Langshan Any other color APA
Light Weight 41 45 49	42 46 50	47 51	48 52	Campbe Magpie		45 49	46 50	47 51	52	Langshan
Light Weight 41 45 49 53	42 46 50 54	47 51 55	48 52 56	Campbe Magpie Welsh F	larlequin	45 49 53	46 50	47 51	52	Langshan Any other color APA
Light Weight 41 45 49	42 46 50	47 51	48 52	Campbe Magpie Welsh F		45 49 53 English	46 50 54	47 51 55	52 56	Langshan Any other color APA recognized Asiatic
ight Weight 41 45 49 53 57	42 46 50 54	47 51 55	48 52 56	Campbe Magpie Welsh F	larlequin	45 49 53 English 57	46 50 54 58	47 51 55 59	52 56 60	Langshan Any other color APA recognized Asiatic Orpingtons
Light Weight 41 45 49 53 57 Santam Duck	42 46 50 54 58	47 51 55 59	48 52 56 60	Campbe Magpie Welsh F Any Oth	Harlequin er Light Weight	45 49 53 English 57 61	46 50 54 58 62	47 51 55 59 63	52 56 60 64	Langshan Any other color APA recognized Asiatic Orpingtons Australorps
Light Weight 41 45 49 53 57 Bantam Duck 61	42 46 50 54 58	47 51 55 59	48 52 56 60	Campbe Magpie Welsh I Any Oth Call, wh	darlequin er Light Weight uite	45 49 53 English 57 61 65	46 50 54 58 62 66	47 51 55 59 63 67	52 56 60 64 68	Langshan Any other color APA recognized Asiatic  Orpingtons Australorps Cornish
Light Weight 41 45 49 53 57 Santam Duck	42 46 50 54 58 62 66	47 51 55 59 63 67	48 52 56 60 64 68	Campbe Magpie Welsh F Any Oth	darlequin er Light Weight uite	45 49 53 English 57 61	46 50 54 58 62	47 51 55 59 63	52 56 60 64	Langshan Any other color APA recognized Asiatic  Orpingtons Australorps Cornish Any other APA
Light Weight 41 45 49 53 57 Santam Duck 61	42 46 50 54 58	47 51 55 59	48 52 56 60	Campbe Magpie Welsh I Any Oth Call, wh	darlequin er Light Weight nite er Call	45 49 53 English 57 61 65	46 50 54 58 62 66	47 51 55 59 63 67	52 56 60 64 68	Langshan Any other color APA recognized Asiatic  Orpingtons Australorps Cornish
Light Weight 41 45 49 53 57 Santam Duck 61 65	42 46 50 54 58 62 66 70	47 51 55 59 63 67 71	48 52 56 60 64 68 72	Campbo Magpie Welsh I Any Oth Call, wh Any oth Mallard	darlequin ner Light Weight nite er Call	45 49 53 English 57 61 65 69	46 50 54 58 62 66 70	47 51 55 59 63 67	52 56 60 64 68	Langshan Any other color APA recognized Asiatic  Orpingtons Australorps Cornish Any other APA
Light Weight 41 45 49 53 57 Santam Duck 61 65 69 73	42 46 50 54 58 62 66 70 74	47 51 55 59 63 67 71 75	48 52 56 60 64 68 72 76	Campbo Magpie Welsh I Any Oth Call, wh Any oth Mallard East Inc	darlequin her Light Weight hite er Call	45 49 53 English 57 61 65 69	46 50 54 58 62 66 70	47 51 55 59 63 67 71	52 56 60 64 68 72	Langshan Any other color APA recognized Asiatic  Orpingtons Australorps Cornish Any other APA recognized English
Light Weight 41 45 49 53 57 Santam Duck 61 65	42 46 50 54 58 62 66 70	47 51 55 59 63 67 71	48 52 56 60 64 68 72	Campbo Magpie Welsh I Any Oth Call, wh Any oth Mallard East Inc	darlequin ner Light Weight nite er Call	45 49 53 English 57 61 65 69 Mediterranear	46 50 54 58 62 66 70	47 51 55 59 63 67 71	52 56 60 64 68 72	Langshan Any other color APA recognized Asiatic  Orpingtons Australorps Cornish Any other APA recognized English  White Leghorns
Light Weight 41 45 49 53 57 Santam Duck 61 65 69 73	42 46 50 54 58 62 66 70 74 78	47 51 55 59 63 67 71 75	48 52 56 60 64 68 72 76	Campbo Magpie Welsh I Any Oth Call, wh Any oth Mallard East Inc	darlequin her Light Weight hite er Call	45 49 53 English 57 61 65 69 Mediterranear 73 77	46 50 54 58 62 66 70 n 74 78	47 51 55 59 63 67 71 75 79	52 56 60 64 68 72 76 80	Langshan Any other color APA recognized Asiatic  Orpingtons Australorps Cornish Any other APA recognized English  White Leghorns Brown Leghorns
Light Weight 41 45 49 53 57 Bantam Duck 61 65 69 73 77	42 46 50 54 58 62 66 70 74 78	47 51 55 59 63 67 71 75	48 52 56 60 64 68 72 76	Campbo Magpie Welsh I Any Oth Call, wh Any oth Mallard East Inc	darlequin her Light Weight hite er Call	45 49 53 English 57 61 65 69 Mediterranear 73 77 81	46 50 54 58 62 66 70 74 78 82	47 51 55 59 63 67 71 75 79 83	52 56 60 64 68 72 76 80 84	Langshan Any other color APA recognized Asiatic  Orpingtons Australorps Cornish Any other APA recognized English  White Leghorns Brown Leghorns Minorcas
Light Weight 41 45 49 53 57 Bantam Duck 61 65 69 73	42 46 50 54 58 62 66 70 74 78	47 51 55 59 63 67 71 75	48 52 56 60 64 68 72 76	Campbo Magpie Welsh I Any Oth Call, wh Any oth Mallard East Inc	darlequin her Light Weight hite er Call	45 49 53 English 57 61 65 69 Mediterranear 73 77	46 50 54 58 62 66 70 n 74 78	47 51 55 59 63 67 71 75 79	52 56 60 64 68 72 76 80	Langshan Any other color APA recognized Asiatic  Orpingtons Australorps Cornish Any other APA recognized English  White Leghorns Brown Leghorns Minorcas Any other APA
ight Weight 41 45 49 53 57  antam Duck 61 65 69 73 77	42 46 50 54 58 62 66 70 74 78	47 51 55 59 63 67 71 75	48 52 56 60 64 68 72 76 80	Campbo Magpie Welsh I Any Oth Call, wh Any oth Mallard East Inc	darlequin her Light Weight hite er Call	45 49 53 English 57 61 65 69 Mediterranear 73 77 81	46 50 54 58 62 66 70 74 78 82	47 51 55 59 63 67 71 75 79 83	52 56 60 64 68 72 76 80 84	Langshan Any other color APA recognized Asiatic  Orpingtons Australorps Cornish Any other APA recognized English  White Leghorns Brown Leghorns Minorcas

Continental				
89	90	91	92	Polish
93	94	95	96	Hamburg
97	98	99	100	Campine
101	102	103	104	Any other APA recog-
All Other Stand	ard Breeds			nized Continental Class
105	106	107	108	Sumatra
109	110	111	112	Phoenix
113	114	115	116	Ameraucana
117	118	119	120	Any other APA reco-
				nized Standard Breeds
				(example: Yokohamas)
Division: F - B	ANTAM CH	IICKENS		
Class No.				
Premiums:	1st - \$2.25	2nd - \$	1.75	3rd - \$1.50 4th - \$1.25
Game Bantam				
Cock	Hen	Cockerel	Pullet	
1	2	3	4	Modern
5	6	7	8	Old English
9	10 14	11 15	12	American Game
13			16	Any Other Game
Single Comb Cl				
17	18	19	20	Leghorns
21	22	23	24	Japanese
25	26	27	28	New Hampshire
29	30	31	32	Plymouth Rocks
33	34	35	36	Rhode Island Red
37 41	38 42	39 43	40 44	Austrolorp
41	42	43	44	Any other APA recognized SCCL
				(example: Dutch, Delawares)
Rose Comb Cle			40	Dalaian Dagudad D/Anyraya
45 40	46 50	47 51	48	Belgian Bearded D'Anvers
49 53	50 54	51 55	52 56	Leghorns Rhode Island Red
53 57	5 <del>4</del> 58	59	60	Rosecombs
61	62	63	64	Sebrights
65	66	67	68	Wyandottes – Black
69	70	71	72	Wyandottes – White
73	74	75	76	Wyandottes – Any other
77	78	79	80	Any other APA
				recognized RCCL
Any other Com	h Cloan Lo	hand		(example: Hamburgs)
81	b Glean Lei	yyeu 83	84	Ameraucana
85	86	87	88	Cornish
89	90	91	92	Polish
93	94	95	96	Any other APA
				recognized AOCCL
				(example: Sumatras,
Feather Legged	1			Houdans, Araucanas)
97	98	99	100	Brahmas
101	102	103	104	Cochins, white
105	106	107	108	Cochins, black
109	110	111	112	Cochins, buff
113	114	115	116	Any other Cochins
117	118	119	120	Silkies, whites
121	122	123	124	Any other Silkies
125	126	127	128	Langshans
129	130	131	132	Belgian D 'Uccle,
400	404	40=	400	Mille Fleur
133	134	135	136	Any other
107	100	100	440	Belgian D 'Uccle
137	138	139	140	Any other APA reco- nized Feather Legged
				(example: Faverolles, Sultans)
4.4				,,

#### **Division: G - PIGEONS**

Class No.

Premiums:	1st - \$2.2	5 2nd - \$	\$1.75	3rd - \$1.50	4th - \$1.25
Old Tom	Old Hen	Young Tom	Young He	en	
1	2	3	4	Perforn	ning or Sporting
				Breeds	
5	6	7	8	Utility E	Breeds
9	10	11	12	Fancy I	Breeds

#### **Division: H - HELMETED GUINEA FOWL**

Class No.

Premiums:	1st - \$2.25	2nd -	\$1.75	3rd - \$1.50	4th - \$1.25
Cock	Hen	Cockerel	Pullet		
1	2	3	4	Lavend	er
5	6	7	8	White	
9	10	11	12	Pearl	

#### Division: I - SHOWMANSHIP

In the morning - during ring show.

Exhibitors must show his or her own bird. Exhibitor Is judged on the basis of the appearance of the animal, the appearance and attitude of the exhibitor, showing the animal and knowledge of the animal. The top four individuals receive premium money in each class as listed, however, all entries will receive ribbons. If an exhibitor has won a showmanship level, they must move up to the next level, regardless of grade.

#### Class No.

Premiums: 1st - \$3.75 2nd - \$3.00 3rd - \$2.25 4th - \$1.50

- 1. Novice (any 1st time show exhibitor)
- 2. Beginner (3rd to 5th grade as of January 1 of exhibit year)
- 3. Junior (6th 8th grade as of January 1 of exhibit year)
- 4. Senior (9th grade and above as of January 1 of exhibit year)
- 5. Champion Showman this will be made up of all the age champions along with any previous year Senior Champion winners
- 6. Parent / Alumni Showmanship (no premium awarded)

#### **Division: J - POULTRY PRODUCTS**

Class No.

Premiums: 1st - \$2.25 2nd - \$1.75 3rd - \$1.50 4th - \$1.25

- 1. Any standard layer hen and one dozen of her own eggs
- 2. Eggs, one dozen, in egg carton
- 3. Eggs, one dozen, any color in decorative basket
- 4. Single egg, etched, painted or embellished in any artistic way

#### **Division: K - PHOTOGRAPHY**

Class No. 1 - Photos of Poultry

Premiums: 1st - \$2.25 2nd - \$1.75 3rd - \$1.50 4th - \$1.25 Photography Rules:

- A. Photos must be of domestic poultry only which includes: ducks, geese, turkeys, pigeons, chickens and Guineas. No photos of wild poultry, birds or game will be considered.
- B. Entries must be  $8" \times 10"$  and mounted on heavy, stiff background, cut to  $11" \times 14"$ .
- C. Punch two holes (minimum 1/4" in diameter) at the top of the mounting board exactly 9" apart. Attached your name and club on the back of the mounting board.
- D. Entry deadline is Tuesday of Fair Week during bird check-in at 9PM.
- E. Photos will be judged on quality, clarify and composition. The bird must be the main subject.
- F. Entries taken by a person that are similar or nearly identical to that person's winning photo the previous year will not be considered. Please avoid the same/similar bird in the same/similar background.
- G. All eligible entries will be privately judged and displayed in the Poultry Barn during the Kenosha County Fair.

#### **Division: L - BEST DARN BARN AWARD**

Premiums: 1st - \$15.00 2nd - \$10.00 3rd - \$5.00 4th - HM This award will be based on the following criteria:

1. Cleanliness in the care of exhibits and animals maintained

- 2. Club name displayed
- 3. Shavings changed daily by 10AM

Prizes for the Best Darn Barn Award are sponsored by the Small Animal Team. Prizes will be awarded at the Junior Fair Awards Banquet in October. Awards for overall champions will be provided by the Kenosha County Junior Fair Small Animal Team.

#### **JUNIOR DEPARTMENT 8 - RABBITS**

- A. Day of Judging: Friday, 8:30 AM
- B. Rabbit showmanship will be judged from 8:30 AM NOON on Friday.
- C. All entries should be brought between 4-9 PM on Tuesday and caged.
- Unlimited exhibits per exhibitor. (Breed of rabbit must be given on entry tag.)
   (Only one entry per class number.)
- E. All barn duty shift exhibitors will keep barn swept and refresh the rabbits water. All exhibitors are required to sign up for barn duty when their rabbits are brought in.
- F. All rabbits must be in possession of a Junior Fair member from birth or before April 15 of the current 4-Hyear.
- G. All rabbits must be tattooed by July 31st.
- H. All varieties are as recognized and defined by the standard of perfection except market classes.
- All animals must be shown by the Junior Fair member who is exhibiting the animal. If the project exhibitor is unable to show the animal, another project member may show the animal subject to the superintendent's approval.
- J. All exhibitors must be present 1/2 hour before judging begins. Required proper show attire of long sleeves and appropriate long pants must be worn. Closed toe shoes must be worn.
- K. No rabbits are to be sold during the Fair except at the Poultry and Rabbit Sale.
- L. Rabbits will be released Sunday at 7PM (walk out only) & 8PM (vehicles)
- M. No health certificates required. Rabbits housed outside of Wisconsin must have a state certified health certificate from a Wisconsin veterinarian.
- N. Thank you cards must be turned in at the Rabbit Barn starting at 5PM Sunday.
- 0. All fur breeds show first on the day of the show.
- P. Only exhibitors, judges, and clerks will be allowed at the show table during show.
- Q. No cell phone usage will be allowed in the show ring. Any infraction will result in immediate forfeit of the remaining show and sale rights.
- R. To be eligible to sell, all animals must be housed in Kenosha County.

- S. All animals must be placed on show table by the exhibitor.
- T. Youth in 3rd grade and above may sell their rabbit(s).
- U. All exhibitors need to provide their own feed. Feed can be stored in Rabbit barn in a small-medium sized container with lid.
- V. No rabbits under three months old may be exhibited except for the market class.

Premiums for Divisions A - E:

1st - \$2.25 2nd - \$1.75 3rd - \$1.50 4th - \$1.25

#### Division: A - WOOLY

Buck	Doe	Buck	Doe	
Over 6mo.	Over 6 mo.	Under 6 mo.	Under 6 mo.	
1	2	3	4	Angora
5	6	7	8	Fuzzy Lop
9	10	11	12	Lionhead
13	14	15	16	Wooly Jersey

#### **Division: B - FANCY**

Buck	Doe	Buck	Doe	
Over 6mo.	Over 6 mo.	Under 6 mo.	Under 6 mo.	
1	2	3	4	Britania Petite
5	6	7	8	Czech Frosty
9	10	11	12	Dutch
13	14	15	16	Dwarf Hotot
17	18	19	20	English Spot
21	22	23	24	Florida White
25	26	27	28	Harlequin
29	30	31	32	Havana
33	34	35	36	Himalayan
37	38	39	40	Holland Lops
41	42	43	44	Mini Lops
45	46	47	48	Mini Rex
49	50	51	52	Mini Satin
53	54	55	56	Netherland Dwarf
57	58	59	60	Polish
61	62	63	64	Rex
65	66	67	68	Rhinelander
69	70	71	72	Standard Chinchilla
73	74	75	76	Silver Martin
77	78	79	80	Tans
81	82	83	84	Thrianta
85	86	87	88	Any other Fancy
				(not cross)

Best and Reserve Fancy (ribbon)

Division: C – CO Buck Over 8 months	MMERCIAL Doe Over 8 months	Intermediate Buck 6 - 8 months	Intermediate Doe 6 - 8 months	Buck Under 6 months	Doe Under 6 months	
1	2	3	4	5	6	American Chinchilla
7	8	9	10	11	12	Californian
13	14	15	16	17	18	Cinnamon
19	20	21	22	23	24	Champange d'Argent
25	26	27	28	29	30	Crème d'Argent
31	32	33	34	35	36	English Lop
37	38	39	40	41	42	Flemish Giant
43	44	45	46	47	48	French Lop
49	50	51	52	53	54	New Zealand
55	56	57	58	59	60	Palomino
61	62	63	64	65	66	Silver Fox
67	68	69	70	71	72	Satin
73	74	75	76	77	78	Any other commercial (not cross)

Best and Reserve Commercial (Ribbon)

<sup>\*</sup> Ribbons will be awarded to the Best of Breed and Best Opposite in each breed listed above.

<sup>\*</sup> Champion ribbons will be awarded to the rabbits judged to be the Best of Show and Best Opposite of Show.

<sup>\*</sup> Trophies will be awarded.

<sup>\*</sup> Awards donated through the effort and hard work of the Small Animal Project members.

#### **Division: D - RABBIT FOR MEAT**

Class #:

- 1. Single fryer Crossbred or purebred. Not over 69 days of age, must weigh between 3 5 lbs., either sex, not to be shown in any other class.
- Roaster rabbit Crossbred or purebred, between 70 and 180 days of age, over 5 lbs., either sex, not to be shown in any other class.
- Stewer rabbit Must be over 6 months of age and over 8 lbs. May be of either sex and not shown in any other class.

#### **Division: E - MEAT PEN**

Class #:

 Three rabbits of the same breed, color, and variety; crossbred or purebred. No rabbit may be over 69 days old and must weigh between 3 - 5 lbs. Not to be shown in any other class.

Awards for overall champions will be provided by the Kenosha County Junior Fair Small Animal Team.

#### **Division: F - RABBIT SHOWMANSHIP**

Entrants must show his or her own rabbit. To be judged on the basis of carrying the animal, showing the animal, and appearance, action and general rabbit knowledge of exhibitor. The top four individuals receive premium money in each class as listed, however, all entries will receive ribbons. If an exhibitor has won a showmanship level, they must move up to the next level, regardless of grade.

Premiums: 1st - \$3.75 2nd - \$3.00 3rd - \$2.25 4th - \$1.50 Class #:

- 1. Novice (any 1st time show exhibitor)
- 2. Beginner (3rd to 5th grade as of January 1 of exhibit year)
- 3. Junior (6th 8th grade as of January 1 of exhibit year)
- 4. Senior (9th grade and above as of January 1 of exhibit year)
- Champion Showman this will be made up of all the age champions along with any previous year Senior Champion winners. These exhibitors will compete for the Nancy Nienhaus Top Showman plaque.

#### Division: G - GET OF SIRE / PRODUCE OF DAM

Exhibit will consist of one animal which is the offspring of a rabbit shown (not bought) at the previous year's Kenosha County Fair. Only one rabbit or both may have been shown at the previous year's Fair. Exhibitor must be able to furnish a parent to the rabbit being shown. Rabbits may be shown in another rabbit class. (Ribbons Only)

Class #:

- 1. Buck, any age or breed
- 2. Doe, any age or breed

An award will be presented for the best Get-of-sir / Produce of Dam exhibit of all breeds, ages and sexes.

#### **Division Letter: H - JUDGING COMPETITION**

Competition for judging will be on Friday with announcement of winners at the end of the show, Prizes TBA.

Class #

1. Judging Contest

#### **Division Letter: I - CLUB EDUCATIONAL DECORATIONS**

Premiums: 1st - \$15.00 2nd - \$10.00 3rd - \$5.00 4th - HM Prizes for educational display and rabbit decorations. Must have some educational component to educate the general public. Evaluated on educational and decorative value. Sponsored by the Small Animal Team and awarded at the Small Animal Sale on Sunday.

#### **Division: J-PHOTOGRAPHY**

Class No. 1 - Photo of a Rabbit

Premiums: 1st - \$2.25 2nd - \$1.75 3rd - \$1.50 4th - \$1.25

#### Photography Rules:

- A. Photos must be of domestic rabbits only. No photos of wild rabbits will be considered.
- B. Entries must be 8" x 10" and mounted on heavy, stiff background, cut to 11" x 14".
- C. Punch two holes (minimum 1/4" in diameter) at the top of the mounting board exactly 9" apart. Attached your name and club on the back of the mounting board. The Grand Prize winner will also need the .jpeg file.
- Entry deadline is Tuesday of Fair Week during rabbit check-in from 5PM -9PM
- E. Photos will be judged on quality, clarity and composition. The rabbit must be the main subject.
- F. Entries taken by a person that are similar or nearly identical to that person's winning photo the previous year will not be considered. Please avoid the same/similar rabbit in the same/similar background.
- G. The Grand Prize photograph will become property of the Kenosha County Fair and will be reproduced to be hung in the Rabbit barn.
- H. All eligible entries will be privately judged and displayed in the Rabbit Barn during the Kenosha County Fair

#### **JUNIOR FAIR SMALL ANIMAL SALE**

Co-Chairmen: Sue Kaminski & Colleen Knapp

- Chickens, Bantams, Market Chickens, Ducks, Geese, Turkeys and Rabbits will be sold at the Junior Fair Small Animal Sale, Sunday at 1PM.
- To be eligible for the Sale, all animals must have received a blue or red ribbon during judging and be within the breed requirements of the Standard of Perfection for the particular breed. All meat birds or rabbits must be of market weight and condition. Final eligibility will be determined by the judge and superintendent of the respective department.
- Exhibitor may pre-register 3 animals and sell a maximum of two. If selling a pen, it will be considered as one entry. All animals in the pen will be sold together and will not be split. No animals which were not pre-registered will be sold.
- 4. Exhibitors selling animals in the Small Animal Sale must be present to offer his or her animal in the sale ring. Another Junior Fair member may sell animals for an owner in cases of extreme hardship. Prior approval from sale chairpersons is necessary.
- 5. Required proper show attire of long sleeves, appropriate long pants and closed toed shoes must be worn.
- No rabbits or poultry will be sold during the Fair except at the Small Animal Sale.
- 7. Only pullets and cockerels may be sold at auction, no hens or cocks allowed.
- 8. Exhibitors selling at the sale are required to be present at 12PM. All exhibitors selling in the Small Animal Sale are required to help with the Sale, during the Sale and after the Sale. All animals will be left in the ring until after the Sale. If exhibitors do not return animals to pens after the Sale, Sale checks and Sale rights could be affected.
- 9. Exhibitors are responsible for animals sold along with deliery after the sale. Animals sold at the sale are to be claimed by the purchaser before 7 PM on the last day of the fair. The Kenosha County Fair is not responsible for any animals lost, strayed or stolen. Five percent (5%) of a member's gross sale receipts will be assessed and used for sale promotion.
- 10. Thank you cards must be turned in by 5 PM Sunday.
- 11. All sale sheets must be received by July 31st to Sue Kaminski for eligibility.

#### **JUNIOR DEPARTMENT 9 - DOG CARE AND OBEDIENCE**

- A. Day of Judging: Wednesday at 9AM
- B. Dogs are to be brought to the Fair on the day of show and removed from the grounds the same day. All dogs must remain in the designated area. If found in any other place, it will result in removal from the Fair.
- C. All dogs must have required shots.
- D. Dogs not permitted off leash except when requested by judge.

- E. Exhibitor must have been enrolled in the Kenosha County Junior Fair Dog Project the current year and meet the requirements of attendance, training and exhibiting.
- F. A Junior Fair dog also being trained outside of the Junior Fair program may not enter Beginner or Pre-Novice classes.
- G. Dogs in Beginners or CGC non-regular classes are not eligible for High Scoring Dog in trial. Dogs must have a qualifying score to receive High Scoring Dog in Trial.
- H. Any dog with qualifying score received in Junior Fair or in outside show may not enter Pre-Novice with a new handler.
- BITCHES IN SEASON will be judged LAST in Obedience & Rally Obedience.
   Report to the ring steward that you are there BUT DO NOT BRING YOUR DOG TO RING SIDE until judge or steward notifies you. Bitches in season may not be shown in Showmanship and Agility or Versatility.

#### **Division Letter: A - SHOWMANSHIP**

Showmanship is judged on ability of the handler to train, groom and show their dog. Dogs may be purebred or mixed. The four highest individuals in each class will receive rosettes. The Dutch System will be used for all placements in each ribbon group.

Premiums: 1st - \$3.75 2nd - \$3.00 3rd - \$2.25 4th - \$1.50 Class #:

- 1. Beginning Showmanship Members in first year of showmanship training
- 2. Intermediate Junior. Showmanship 4th 8th grade and second year or more of showmanship training
- 3. Intermediate Senior. Showmanship 9th grade and above and second year or more of showmanship training
- 4. Open Junior. 4th-8th grade
- 5. Open Senior. 9th grade and above
- \* Classes 4 & 5 from Division A Eligible handlers will be placed in these classes at the discretion of the instructor.
- \* Champion Showmanship For Best Junior Handlers from previous years.
- \* The above classes will compete for Best Junior Handler.
- \* Masters Class For handlers who have won Best Junior Handler at two Kenosha County Fair shows or at the discretion of the instructor.

#### **Division Letter: B - DOG OBEDIENCE**

Junior Fair dogs also being trained outside of the Junior Fair program or being trained professionally may not enter Beginner or Pre-Novice Classes. Beginner, Pre-Novice and Non-Trophy Classes not eligible for High Scoring Dog in Trial.

Premiums: 1st - \$6.00 2nd - \$4.50 3rd - \$3.00 4th - \$1.50 Class #:

- 1. CGC Class 2nd year or above member and 2-year or above dog
- 2. Beginner Class 1st year member and 1st year dog
- 3. Pre-Novice A 2nd year member and 2nd year dog
- 4. Pre-Novice B 1st year dog with advance member, previously trained dog and 1st year member, OR dog and member are in 2nd year of Pre-Novice.
- 5. Novice A Dog in Novice training for 1st year.
- 6. Novice B Dog in Novice training for 2nd year.
- 7. Graduate Novice A Dog in Grad Novice for 1st year.
- 8. Graduate Novice B Dog in Grad Novice for 2nd year. (Pre-Open New Exercises include Broad Jump & Retrieve on Flat)
- Pre-Open A Dog required to do one of new exercises. This class eligible for ribbon/qualifying ribbon, not trophy.
- 10. Pre-Open B Dog required to do both new exercises. This class eligible for ribbon and trophy.
- Open (Pre-Utility New Exercises include signal Exercise, Moving Stand, Directed Retrieve, and Directed Jump)
- 12. Pre-Utility A Dog required to do one of new exercises. This class eligible for ribbon/qualifying ribbon, not trophy.
- 13. Pre-Utility B Dog required to do two of new exercises. This class eligible for ribbon/qualifying ribbon, not trophy.
- 14. Pre-Utility C Dog required to do three of new exercises. This class eligible for ribbon/qualifying ribbon, not trophy.

- 15. Pre-Utility D Dog required to do all new exercises. This class eligible for ribbon/qualifying ribbon and trophy.
- 16. Utility
- 17. Pre-novice Brace
- 18. Novice Brace
- 19. Team Obedience
- 20. Versatility

Premiums for Division C & D:

1st - \$6.00 2nd - \$4.50 3rd - \$3.00 4th - \$1.50

#### **Division Letter: C - AGILITY**

Member and dog team will be placed in correct classes by instructor. Class #:

- 1. Agility I Member has only 1 dog
- 2. Agility II If the member has a 2nd dog in Agility
- 3. Agility III Tunnels and Jumps if member has one dog
- 4. Agility IV Tunnels and Jumps if member has 2nd dog in Agility

#### **Division Letter: D - RALLY OBEDIENCE**

Member and dog team will be placed in correct class by instructor. Class #:

- 1. Member has only one dog
- 2. If member has a 2nd dog in Rally Obedience
- 3. Brace Rally

#### Division Letter: E - COMPANION or TRICK DOG

(Exhibitors will be assigned per trainers discretion) Class #:

- 1. Companion Dog
- 2. Trick Dog

#### Division Letter: F - COSTUME

Division is judged on the creativity of exhibitors and dogs costume. This is an exhibition division only. Ribbons awarded.

Class #:

1. Exhibitor & Dog Costume

#### JUNIOR DEPARTMENT 10 - ANIMAL AND VETERINARY SCIENCE

- A. Day of Judging: Tuesday 12PM 7PM
- B. All work must be original and produced by the young person exhibiting
- C. Open to Junior Fair members, enrolled in any animal science project or doing equivalent work under adult leadership.
- D. All entry tags must be attached to the projects and filled out properly before the project can be judged. The bottom stub is to be removed and used when picking up the project on Sunday.

Premiums for Divisions A - E:

1st - \$1.75 2nd - \$1.50 3rd - \$1.25 4th - \$1.00

#### **Division Letter: A - VETERINARY SCIENCE**

Exhibitors are urged to display actual items. Entry may consist of poster or display with poster explanations as related to classes below:

Class #:

First Year

- 1. Keeping animals clean & healthy basic sanitation
- 2. Healthy animal, temperature, pulse, respiratory, attitude, behavior, etc.
- 3. Anatomy the animal body
- 4. Poster showing how to give an intravenous shot
- 5. Display of animals from around the world
- 6. Poster on endangered species
- $7. \quad \text{Animal care, grooming, equipment, etc.} \\$
- 8. Any other exhibit not listed above

#### Second Year

- 9. Diseases
- 10. Parasites
- 11. Nutrition
- 12. Promotional materials for having a pet spayed/neutered
- 13. Genetics how traits are passed on
- 14. Any other exhibit not listed above

#### Third Year and over

- 15. Immunology
- 16. Physiology, function of organs
- 17. Zoonosis of public health
- 18. Display giving pros and cons of animal rights movement
- Poster or display describing a current animal science issue (i.e. cloning, organ donations, scientific experimentation)
- 20. Any other exhibit not listed above

#### **Division Letter: B - ANIMAL SCIENCE**

#### Class #:

- 1. Chart or display of at least 5 nutrients, source and function
- 2. Preserved chick embryos, at least 3 showing development
- 3. Chart or display showing cuts of meat and where they come from
- 4. Chart, display or poster related to the horse project
- 5. Any other exhibit not listed above

#### **Division Letter: C - HORSE MODELS**

#### Class #:

- 1. Model showing proper horse health
- 2. Model showing body parts
- 3. Model showing proper tack or equipment
- 4. Any other model

#### **Division Letter: D - DOG EXHIBITS**

#### Class #:

- 1. Scrapbook from this project
- 2. Poster from this project
- 3. Mini booth (box approximately 18" x 24"), showing some phase of dogdom.
- 4. Any other exhibit not listed above

#### **Division Letter: E - DAIRY EXHIBITS**

Class #:

First and Second year

- 1. Display of milking process
- 2. Display showing how milk goes from cow to consumer
- 3. Completed calf examination

#### Third year and over

- 4. Chart or poster comparing nutritional value of different dairy products
- 5. Complete feed ration, include age of animal for dairy

#### Division Letter: F - HORSELESS HORSE

A. 1st year member or non-buddy Horseless Horse Member to be entered, displayed and judged in Department 10.

Premiums: 1st - \$2.25 2nd - \$1.75 3rd - \$1.50 4th - \$1.25 Class #:

- 1. Poster depicting history of a breed
- 2. Horse safety poster
- 3. Scrapbook containing ten breeds with information about each
- 4. Poster on diseases and parasites of horses
- 5. Poster on careers in the horse world
- 6. Drawing or making of horses
- 7. Poster on good horse grooming
- 8. Any other project related to horses

#### **CAVIES**

- 1. Day of Judging: Tuesday, 7PM
- 2. Cavies will be removed from grounds the same day.
- 3. All cavies must be tagged. Also put your tag number on your entry tag.
- 4. All exhibitors of cavies must provide a large cage for exhibiting and are responsible for feeding and watering their animals. An ample water supply must be made available to each animal by the exhibitor.
- If you are unable to be present at feeding time, please leave a container with food, clearly marked with your name and feeding instructions, with the barn superintendent.
- 6. All animals must be housed in Kenosha County.

#### **Division Letter:**

 $\begin{array}{lll} G-American \ (all) & K-Silkie \ (all) \\ H-Abyssinian \ (all) & L-Teddy \ (all) \\ I-Coronet & M-Texel \\ J-Peruvian \ (all) & N-White \ Crested \end{array}$ 

Premiums: 1st - \$2.25 2nd - \$1.75 3rd - \$1.50 4th - \$1.25 Class #:

- 1. Young male (up to 4 months old and less than 22 ounces)
- 2. Young female (up to 4 months old and less than 22 ounces)
- 3. Intermediate male (4-6 months and 22-30 ounces)
- 4. Intermediate female (4-6 months and 22-30 ounces)
- 5. Old male (over 6 months old and over 30 ounces)
- 6. Old female (over 6 months old and over 30 ounces)

Ribbons will be awarded to the Best of Breed and Best Opposite in each breed listed above.

Champion ribbons and trophies will be awarded to the cavies judged to be the Best of Show and Best Opposite of Show.

#### **Division Letter: 0 - PETS**

Premiums: 1st - \$2.00 2nd - \$1.75 3rd - \$1.50 4th - \$1.25 Class #:

- Poster giving information on favorite pet (i.e. health, anatomy, history, habits, etc.)
- 2. Samples of feed for pet Including nutritional information
- 3. Construct or decorate a cage or aquarium that a favorite pet could live in
- 4. A lesson or teaching kit to teach others about your pet
- 5. A short story about your pet 1-2 pages
- 6. Any other exhibit for pets

#### **JUNIOR DEPARTMENT 13 - CATS**

- A. Day of Judging: Tuesday 7:30PM
- B. Cats will be removed from grounds the same day
- C. No adult, whole males to be shown
- D. Mixed and purebred cats can be shown
- E. Exhibitor must bring proof of vaccination for feline distemper, rhinotracheitis, calici virus and rabies or annual booster. Vaccinations must be given at least 3 weeks prior to show and not more than one year prior to show
- F. Exhibitor must be present 1/2 hour prior to judging and present proof of vaccination to the superintendent
- G. All animals must be housed in Kenosha County

Premiums for Divisions A-B:

1st - \$2.25 2nd - \$1.75 3rd - \$1.50 4th - \$1.25

#### Division Letter: A - KITTENS (4-8 months of age)

- 1. Males Long Hair Entry # 1
- 2. Males Long Hair Entry # 2
- 3. Female Long Hair Entry # 1
- 4. Female Long Hair Entry # 2
- 5. Male Short Hair Entry # 1
- 6. Male Short Hair Entry # 2
- 7. Female Short Hair Entry # 1
- 8. Female Short Hair Entry # 2

#### Division Letter: B - ADULTS (ages 8 months & over)

Class #:

- 1. Female Long Hair Entry # 1
- 2. Female Long Hair Entry # 2
- 3. Female Short Hair Entry # 1
- 4. Female Short hair Entry # 2
- 5. Male Altered Long Hair Entry # 1
- 6. Male Altered Long Hair Entry # 2
- 7. Female Altered Long Hair Entry # 1
- 8. Female Altered Long Hair Entry # 2
- 9. Male Altered Short Hair Entry # 1
- 10. Male Altered Short Hair Entry # 2
- 11. Female Altered Short Hair Entry # 1
- 12. Female Altered Short Hair Entry # 2

#### **Division Letter: C - Fun Classes**

- 1. Dress a cat
- 2. Dress like your cat
- 3. Handmade cat toy

#### Division Letter: D - Exhibit Cage

(Should include a cover with sides, top, back, and a floor mat cover. Include a litter pan and food/water dishes. Exhibitor picture with cat entry should be on display in the cage until 7pm on Sunday since the cat will not be on display during the Fair.)

- 1. Fair theme
- 2. Choice theme

A merit award will be presented for Best Cat, Second Best Cat, Best Kitten, Best Long Hair and Best Short Hair.

#### **JUNIOR DEPARTMENT 14 - PLANT & SOIL SCIENCE**

- A. Day of Judging: Tuesday 12-7PM
- B. All entry tags must be attached to the projects and filled out properly before the project can be judged. The bottom stub is to be removed and used when picking up the project on Sunday.

Premiums for Divisions A-D:

1st - \$2.25 2nd - \$1.75 3rd - \$1.50 4th - \$1.25

#### Division Letter: A - BUDDING GARDENERS (1st year members & up) Class #:

- 1. Germination display
  - 2. Pollination display
  - 3. Exhibit showing the needs of plants
  - 4. Any other plant and soil exhibit

#### Division Letter: B - BRANCHING OUT (2nd year members & up)

Class #:

- Exhibit on plant pests
- 2. Any other plant & soil exhibit

#### Division Letter: C - DIGGING DEEPER (3rd year members & up) Class #:

- 1. Herb garden
- 2. Any other plant & Soil exhibit

#### **Division Letter: D - FIELD CROPS**

#### (Each exhibit must be labeled with a variety name.)

Class #:

- 1. 1-peck oats
- 2. 1-peck barley
- 3. 1-peck wheat
- 4. 3 stalks, field corn, with roots
- 5. 6 ears corn, husk removed
- 6. 1-peck soybeans or 10 plant bundles

- Weed Collection, at least 12 weeds, properly pressed, mounted and labeled
- 8. Any exhibit in this project not listed above

#### **Division Letter: E - VEGETABLES & SPICES**

Exhibitor may enter only one item per class number. There is no limit on the class numbers that may be entered. Please refer to your project literature as to how to display your vegetables. Waxing of vegetables is not allowed. All root crops to be shown without tops. Be sure to have your vegetables plated when you bring them.

Premiums: 1st - \$2.00 2nd - \$1.75 3rd - \$1.50 4th - \$1.25 Class #:

- 1. Beans, lima, 10 pods
- 2. Beans, green snap, 10 pods
- 3. Beans, wax snap, 10 pods
- 4. Beans, 10 pods or 1/2 cup shelled/dried beans or lentils
- 5. Beets, table 3, without tops
- 6. Broccoli, green, sprouting, 1 head
- 7. Brussel Sprouts, 6 heads
- 8. Cabbage, green, market, 1 head
- 9. Cabbage, kraut, 1 head
- 10. Cabbage, savoy, 1 head
- 11. Cabbage, red, 1 head
- 12. Carrots, half long, without tops, 3
- 13. Carrots, long, 3
- 14. Carrots, short, ox-heart type, 3
- 15. Cauliflower, 1 head
- 16. Celery, any type, 1 plant
- 17. Chard, 6 leaves
- 18. Cucumbers, dill pickle size, 6
- 19. Cucumbers, slicing, 3
- 20. Cucumbers, small, sweet, 10
- 21. Dill, small bunch
- 22. Eggplant, 2
- 23. Garlic, 3 bulbs
- 24. Kale, 6 leaves
- 25. Kohlrabi, without tops, 3
- 26. Leeks, 3
- 27. Muskmelon, 1
- 28. Okra, 3 pods
- 29. Onion, green bunching, 6
- 30. Onions, mature, yellow, 3
- 31. Onions, mature, white, 3
- 32. Onions, mature, red, 3
- 33. Onions, immature, yellow, 3
- 34. Onions, immature, white, 3
- 35. Onions, immature, red 3
- 36. Parsley, 1 bunch
- 37. Parsnips, without tops, 3
- 38. Peppers, hot, green, 3
- 39. Peppers, hot, ripe, 3
- 40. Peppers, mild, green, 3
- 41. Peppers, mild banana, 3
- 42. Peppers, mild other, 3
- 43. Popcorn, 3 ears
- 44. Potatoes, red, early, 3
- 45. Potatoes, red, late 3
- 46. Potatoes, white, early 3
- 47. Potatoes, white, late 3

48. Pumpkin, pie, 1

- 49. Pumpkin for Halloween, Jack-o-Lantern, 1
- 50. Pumpkin, small decorative, 1
- 51. Radishes, any, without tops, 6
- 52. Spinach, large bunch

- 53. Squash, summer yellow, small, 2
- 54. Squash, zucchini or similar, 2
- 55. Squash, acorn type, 1
- 56. Squash, scallop type, 1
- 57. Squash, buttercup or similar, 1
- 58. Squash, butternut or similar, 1
- 59. Squash, hubbard or similar, 1
- 60. Sunflower, head for seed, 1
- 61. Sweet Corn, husk removed, 3 ears
- 62. Tomatoes, green, 3
- 63. Tomatoes, red, 3
- 64. Tomatoes, cherry, 10
- 65. Tomatoes, paste varieties, 3
- 66. Tomatoes, yellow pear or plum, 10
- 67. Tomatoes, any heirloom, 3
- 68. Turnips, glove, without tops, 3
- 69. Turnips, green, 1 bunch
- 70. Watermelon, 1
- 71. Any other spice
- 72. Any other crop not listed above
- 73. Any spice dried and prepared, ready for use

#### **CATEGORY - GARDEN BOX**

The garden box makes it possible for the members to make an exhibit based on the entire garden effort rather than just one or two exceptionally good vegetables. Waxing of vegetables is not allowed. Each vegetable listed may only be used one time in each garden box. The merit of the exhibit is judged 50% on presentation and arrangement and 50% quality on the vegetables.

#### **GARDEN LIST**

Beans - either green, yellow, or lima - 10 pods

Beets, 3

Broccoli, 1

Cabbage, 1

Carrots - either long or short, 3

Cauliflower, 1

Cucumbers - slicing, 2

Cucumbers - either pickling or dill, 3

Eggplant, 1

Kohlrabi, 3

Muskmelon, 1

Onions - either white or yellow, 3

Parsnips, 3

Peppers - either green or red, 3

Potatoes, 3

Rutabaga, 1

Squash, 1

Sweet Corn, 3 ears

Tomatoes - either green or ripe, 3

Watermelon, 1

#### **Division Letter: F**

Premiums: 1st - \$3.00 2nd - \$2.50 3rd - \$2.25 4th - \$1.50 Class #:

 Garden Box Exhibit I - Open to garden members 3rd - 5th grade on January 1. Select 4 different vegetables from the garden list.

#### **Division Letter: G**

Premiums: 1st - \$3.75 2nd - \$3.00 3rd - \$2.25 4th - \$1.50 Class #:

 Garden Box Exhibit II - Open to garden members 6th - 7th grade on January 1. Select 6 different vegetables from the garden list.

#### **Division Letter: H**

Premiums: 1st - \$4.50 2nd - \$3.75 3rd - \$3.00 4th - \$2.25

Class #:

Garden Box Exhibit, Advanced - Open to garden members 8th grade and above on January 1. Select 8 different vegetables from the garden list.

#### Division Letter: I - FRUIT PROJECT

Premiums: 1st - \$2.25 2nd - \$1.75 3rd - \$1.50 4th - \$1.25 Class #:

1. Apples, plate of 5

4. Strawberries, 1 pint

2. Pears, plate of 5

5. Raspberries, 1 pint

3. Grapes, plate of 3 bunches

6. Other fruit

#### **JUNIOR DEPARTMENT 15 - FLOWERS AND HOUSE PLANTS**

A. Day of Judging: Tuesday 12-7PM

B. All entry tags must be attached to the projects and filled out properly before the project can be judged. The bottom stub is to be removed and used when picking up the project on Sunday.

#### **CATEGORY - FLOWERS**

**Division Letter: A** 

Premiums: 1st - \$2.00 2nd - \$1.75 3rd - \$1.50 4th - \$1.25 Class #:

 Cut flowers, 3 spikes or blooms (include card with variety and method of growing)

#### **Division Letter: B**

Premiums: 1st - \$3.00 2nd - \$2.50 3rd - \$2.25 4th - \$1.50 Class #:

2. Bouquet of flowers (include card with variety and method of growing)

Premiums for classes C-E:

1st - \$2.25 2nd - \$1.75 3rd - \$1.50 4th - \$1.25

#### **Division Letter: C - HOUSE PLANTS**

All first year house plant project exhibits must have been propagated as leaf, stem cutting, division, air layering, or other asexual method after November 1, two years preceding and before June 15, preceding the exhibit year. Plants must be taken out of pots that plants were purchased in and planted in your own container when brought for exhibit. Plastic containers that you purchased your plants in should not be inserted in other pots. They must be replanted in larger pots for exhibiting.

#### Class #:

- Cactus
   Orchids and Bromeliads
- 2. Succulent 10. Begonias
- 3. Fern 11. Gloxianias, African Violets, Episcia, etc.
- 4. Aroid 12. Other flowering houseplant
- 5. Dracaenas 13. Bulb plant
- 6. Ivy 14. Propagated plant
- Other tropical foliage
   Other non-tropical foliage
   Terrarium

#### **Division Letter: D - PLANT CRAFTS**

Plant materials should have been dried and prepared by youth Class #:

- 1. Simple vase or container arrangement of dried plant materials
- 2. Any other item made from dried plants or flowers

#### **Division Letter: E - HOME GROUNDS**

- 1. Herbarium -15 mounted specimens of shrubs/tree leaves, properly identified. Indicate use in home grounds planting.
- 2. Annual landscape flowers (containerized)
- 3. Perennial landscape flowers (containerized)
- 4. Landscape perennial (containerized)
- 5. Any exhibit in this project, not listed above

## JUNIOR DEPARTMENT 16 NATURAL SCIENCE/ENVIRONMENT/RECYCLING

- A. Day of Judging: Tuesday 12-7PM
- B. All entry tags must be attached to the projects and filled out properly before the project can be judged. The bottom stub is to be removed and used when picking up the project on Sunday night.
- C. All entries must be mounted on either a full sized poster board (28' x 22') or a half sheet poster board (14' x 22'). No foam core board is allowed. Entries not on either the full-sized or half- sized poster board will be disqualified. This rule affects all poster entries in this Department.

Premiums for All Divisions:

1st - \$2.25 2nd - \$1.75 3rd - \$1.50 4th - \$1.25

#### Division Letter: A - ENVIRONMENT/RECYCLING

Class #:

- 1. A display on how to recycle products
- An exhibit showing new products made from recycled material-show the initial product and the new product
- 3. Any other exhibit in this project not listed above

#### **Division Letter: B - WILDLIFE-BIRDS**

Class #:

- 1. Ten pictures or drawings of birds seen and identified by you
- A homemade bird feeder made by member with bird feed in it. Identify for what birds on a 3" x 5" card attached to the feeder
- 3. A bird house made by member. Identify for what bird, where placed and if used, what bird did you attract on a 3" x 5" card attached to the house
- Photographs of four or more bird nests. Identify type, place located and date found
- 5. Any other exhibit in this project not listed above

#### **Division Letter: C - FISH/FISHING**

To enter the casting contest, you must be a member of the fishing project and have attended at least two (2) meetings/outings/events during the project year. Casting contest to be held Friday, 5 PM at the Fish Pond, Kenosha County Fairgrounds. Awards and prizes donated by the Kenosha County 4-H Fishing Project.

All entries containing hooks or sharp objects - the tips must be covered or protected to prevent injury.

#### Class #:

- 1. Casting contest 3rd 6th grade (before January 1 of current year)
- 2. Casting contest 7th grade and above (before January 1 of current year)
- Display of various fish hooks, lines and leaders with an explanation of major uses
- 4. Display of fly tying with a minimum of two different examples
- 5. Display of two or any handmade lures, jigs, or spinner baits
- 6. Display showing steps in building rods
- Display on carving crank baits or minnow baits and an explanation of their use
- 8. Display of fish species fresh water
- 9. Display of fish species salt water
- 10. Display of ice fishing project
- 11. Display of open water fishing project
- 12. Self-built rod
- 13. Scrapbook of your fishing project year. Minimum of 4 fishing project outings
- 14. Display of native aquatic plants
- 15. Display of invasive aquatic plants
- 16. Poster or display of boat safety/equipment
- 17. Display board depicting the contents of a tackle box
- 18. Any other project not listed above

#### **Division Letter: D - INSECTS**

Class #:

- Collection of two or more specimens of at least 10 species of insects, properly mounted and identified, using common names and scientific names (For 1st year project members)
- 2. Poster of life stages of an insect
- 3. Any other exhibit in this project not listed above

#### **Division Letter: E - WILDLIFE MANAGEMENT**

Class #:

- A display of 12 mounted plant specimens that are important wildlife food plants
- Scrapbook of 20 wildlife tracks labeled. Note location and date of any tracks actually seen by the member
- 3. A poster showing drawings or photographs of fur-bearing animals found in your nature study area. Note the area and date they were identified.
- 4. Any other exhibit in this project not listed above

#### **Division Letter: F - WILDFLOWERS**

Exhibit will be disqualified if any endangered wildflowers are included in exhibit. Class #:

- A scrapbook of fifteen (15) wildflowers pressed, identified, labeled and mounted
- 2. Any other exhibit in the project not listed above

#### **Division Letter: G - GUN SAFETY and SPORTSMANSHIP**

No live ammunition or actual firearms to be displayed Class #:

- Ammunition display. Can be a poster of display of spent shell casings with descriptions and information on each.
- 2. Homemade shooting sports accessory.
- 3. Decorate piece relating to shooting sports.
- 4. Display relating to wildlife conservation.
- 5. Homemade decoy.
- 6. Exhibit on proper firearm maintenance.
- 7. Display on gun safety and/or hunter safety.
- 8. Exhibit/display on wild game cooking.
- 9. Display/poster showing types of firearms, actions, pieces and parts
- 10. Design a shooting sports patch
- 11. Design a t-shirt
- 12. Any exhibit related to shooting sports.
- 13. Any other exhibit in the project not listed above.

#### **Competitive Shoot Event**

Pre-Fair Activity. Participants must be enrolled in the 4-H Shooting sport project in order to participate in the competitive shoot. Participants must be a minimum of 8 years old and in at least the 3rd grade. Date, place and time of shoot TBD.

#### Class #

- 14. Air Rifle Shoot
- 15. Air Pistol Shoot
- 16. .22 Rifle Competitive Shoot, 12 Years of Age and over
- 17. .22 Pistol Competitive Shot, 12 Years of Age and over

#### **Division Letter: H - ARCHERY**

Class #:

- 1. Display of proper archery equipment with explanation of its use
- 2. Exhibit of two or more homemade pieces of archery equipment
- 3. Any other exhibit in the project not listed above

#### **Division Letter: I - ARCHERY SHOOT**

Open to Certified Project Members ONLY. It will take place on Sunday (before the fair) at 1 PM near the Pond Area at the Kenosha County Fair. Class #:

1. All ages

#### **Division Letter: J - CAMPING AND OUTDOOR ADVENTURES**

Class #:

- 1. Display of camping equipment with an explanation of its use
- Display or poster on camp cooking. Include at least 1 recipe and picture of the meal
- 3. Display with explanation on how to pack and wear a backpack
- 4. A display featuring state and/or national parks
- 5. A poster or scrapbook featuring your outdoor adventures
- 6. A display featuring labeled examples of knots
- 7. A report or poster on water safety
- 8. Any other exhibit in this project not listed above

#### **JUNIOR DEPARTMENT 17 - CLOVERBUDS PROJECT**

- A. Day of Judging: Tuesday 12-7PM
- B. All entry tags must be attached to the projects and filled out properly before the project can be judged. The bottom stub is to be removed and used when picking up the project on Sunday.

#### Division Letter: A - CLOVERBUD (Kindergarten through 2nd grade)

Open to youth enrolled in Cloverbuds. Members may exhibit FOUR items. A participation ribbon and \$1.00 will be awarded.

NOTE: Group projects MUST be listed on club entry form, not individual.

Class #:

- 1. Entry # 1
- 2. Entry # 2
- 3. Entry # 3
- 4. Entry # 4

#### **JUNIOR DEPARTMENT 18 - ARTS AND CRAFTS**

- A. Day of Judging: Monday 12-7PM
- B. All exhibits must be the result of the year's project and completed since the last Fair. All projects should be based on exhibitor's original designs. Kit designs will only be allowed under class #79. Emphasis in judging will be placed on originality of design and craftsmanship.
- C. All projects should be completely finished and able to be readily hung or displayed. Drawing, painting, prints, etc., MUST be matted or mounted and ready for hanging. They must have a suitable, secure hanger. Those not matted or mounted and ready for hanging will be dropped one placing.
- D. Media included in the project are: paper, fiber, clay, leather, textiles, wood, chalk/carbon/pigment, glass/plastic, metal, natural.
- E. Exhibitor may enter up to 3 baskets as long as they are different and would receive up to 3 premiums.
- F. All entry tags must be attached to the projects and filled out properly before the project can be judged. The bottom stub is to be removed and used when picking up the project on Sunday night. If a tag is not attached, it will be dropped one placing.
- G. All cards, stationary, small items, Christmas ornaments, and jewelry must be put in clear Ziploc bags with entry tags securely attached, or the projects will be dropped one placing.

Premiums for All Divisions:

1st - \$2.25 2nd - \$1.75 3rd - \$1.50 4th - \$1.25

#### Division Letter: A - ARTS AND CRAFTS

- 1. Batik
- 2. Basket Entry # 1
- 3. Basket Entry # 2 must be different type than Entry #1
- 4. Basket Entry # 3 must be different type than Entries # 1 and # 2
- 5. Candle bees wax
- 6. Candle wax
- 7. Candle any other candle making medium
- 8. Ceramics hand built
- 9. Ceramics pre-cast item

- 10. Ceramics wheel thrown item
- 11. Molded plaster item
- 12. Clay pot creation
- 13. Collage any other media or combination of media
- 14. Decorated lampshade
- 15. Decorative or useful item made from beads
- 16. Decorated holiday ornaments set of 3
- 17. Decorated flower pot
- 18. Decorated picture frame
- 19. Decoupage useful or decorative item
- 20. Drawing # 1 pen, pencil, colored pencil
- 21. Drawing # 2 pen, pencil, colored pencil
- 22. Drawing # 1 pastel, crayon, charcoal
- 23. Drawing # 2 pastel, crayon, charcoal
- 24. Drawing any other media or combination of media
- 25. Fabric creations use of pom-poms, yarns, pipe cleaners, felt, etc.
- 26. Prints on fabric stenciling, stamping, etc.
- Decorated ready-to-wear clothing item stencil painting, fabric painting, beads, etc.
- 28. Jewelry beaded single item
- 29. Jewelry beaded set
- 30. Jewelry handmade beads
- 31. Jewelry, any material
- 32. Latch hook or continuous loop hooked item useful or decorative
- 33. Leather article of own construction with or without pattern decoration
- 34. Leather an article with tooled, stamped or carved design
- 35. Leather article using pre-cut materials
- 36. Leather decorative accessory or useful article
- 37. Macramé useful or decorative item
- Metal work metal enameling or tin punch (may be recycled material) decorative accessory
- 39. Mosaics # 1 useful or decorative item
- 40. Mosaics # 2 useful or decorative item
- 41. Painting # 1 watercolor, tempura, casein
- 42. Painting # 2 watercolor, tempura, casein
- 43. Painting # 1 oil, acrylic
- 44. Painting # 2 oil, acrylic
- 45. Painting any other media or combination of media
- 46. Prints on paper lithography, stamping, etc.
- 47. Design with paper includes guilling, paper sculpture or paper twist
- 48. Hand decorated cards
- Article made from reeds, corn husks or other natural materials (not dried arrangement)
- 50. Sculpture ceramic
- 51. Sculpture wire, metal or wood
- 52. Sculpture soft (i.e. dolls)
- 53. Sculpture made from recycled materials
- 54. Stitchery clothing article
- 55. Stitchery plastic canvas
- 56. Ukrainian eggs decorative
- 57. Weaving useful or decorative article
- 58. Weaving woven rug made from rags
- 59. Wind chimes Any other media not listed above
- Wood burning useful or decorative item Any combination of above media
- 61. Prints on wood stenciling or stamping
- 62. Pre-cut, wood shapes painted, stained or decorated
- 63. Any natural or decorated wreath
- 64. Diamond Dot picture #1
- 65. Diamond Dot picture #2
- 66. Garden decoration
- 67. Painted mason jar
- 68. Painted glass #1
- 69. Painted glass #2
- 70. Etched glass
- 71. Painted wooden egg

- 72. Painted vase
- 73. Painted rock (3 4 rocks)
- 74. Terracotta clay pot figure or creation
- 75. Any other media not listed above #1
- 76. Any other media not listed above #2
- 77. Any combination of above media #1
- 78. Any combination of above media #2
- 79. Any item made from a kit
- 80. Any item made from recycled material
- 81. Article made with resin, entry #1
- 82. Article made with resin, entry #2

#### **Division Letter: B - UKRAINIAN EGGS**

Class #:

#### 1st year in the project

- 1. Historical or Symbol
- 2. Different size egg(s) (ex: Bantam, Quail, Duck, Goose, Ostridge, etc.)
- 3. Colored egg(s) (ex: brown, blue, green, pink)
- 4. Free style egg design
- 5. Ornament
- 6. Decorated egg made from any material
- 7. Educational display on a poster board (no foam core boards)
- 8. Directions created for a Ukrainian Egg design on an 8" x 10" piece of paper in a plastic page protector
- 9. Any other egg creation not listed above

#### 2nd - 3rd year in the project

- 10. Historical or Symbol
- 11. Different size egg(s) (ex: Bantam, Quail, Duck, Goose, Ostridge, etc.)
- 12. Colored egg(s) (ex: brown, blue, green, pink)
- 13. Free style egg design
- 14. Ornament
- 15. Decorated egg made from any material
- 16. Educational display on a poster board (no foam core boards)
- 17. Directions created for a Ukrainian Egg design on an 8" x 10" piece of paper in a plastic page protector
- 18. Any other egg creation not listed above

#### 4th year and up in the project

- 19. Historical or Symbol
- 20. Different size egg(s) (ex: Bantam, Quail, Duck, Goose, Ostridge, etc.)
- 21. Colored egg(s) (ex: brown, blue, green, pink)
- 22. Free style egg design
- 23. Ornament
- 24. Decorated egg made from any material
- 25. Educational display on a poster board (no foam core boards)
- 26. Directions created for a Ukrainian Egg design on an 8" x 10" piece of paper in a plastic page protector
- 27. Any other egg creation not listed above

#### **Division Letter: C - MUSIC**

#### Class #:

- Scrapbook on member's work in music. May include new words for existing melodies, and/or original music - must bring tape recordings
- 2. Poster showing how member uses music in his or her Junior Fair work
- 3. Musical instrument made by member
- 4. Any other exhibit in this project not listed above

#### **Division Letter: D - THEATER ARTS/CLOWNING**

#### Class #:

- 1. Original one act play performed by member.
- Original play written and performed by a group. Maximum performance time: 10 minutes
- Mini booth showing a play set. Box should be approximately 18" x 24".
   Include brief description on card

- Photograph story of your play. Describe your participation. Mount on poster board 14" x 22"
- 5. Written critique of two plays viewed by member. Identify play: the title, author, date of performance and performing group
- 6. Display of costumes you have created
- 7. Display on light and shadow
- 8. Display on make-up
- 9. Display on sound effects
- 10. Display of puppetry activity including completed puppets and play for which prepared. Play need not be original.
- 11. Rod puppet
- 12. Puppet with movable mouth (no play needed)
- 13. Original written play one act or more
- 14. Written monologue one page minimum
- 15. A play prompt book
- 16. Props for a character representing a specific culture
- 17. Costume for a character representing a specific culture
- 18. Clown costume. Should be worn by exhibitor. After judging, costume will be left for display
- 19. Clown make-up kit
- 20. Clown face: Make-up should be worn by exhibitor. After judging, a headsize photo of the made-up clown face would be left for display
- 21. Any props made as part of a clown kit
- 22. Photographic story of clown project work
- 23. Any other exhibit in this project not listed above

#### **Division Letter: E - COMMUNICATIONS AND CREATIVE WRITING**

Class #:

- A photo exhibit, scrapbook or collage about what you learned from interviewing a person
- A poster or collage that illustrates things families can do together instead of watching television
- A poster, signed by club members, listing rules and guidelines the club has created to make sure people treat each other with courtesy and respect
- 4. A hand written "commonplace book"
- A scrapbook or notebook or original poetry including at least one of the following: found poems, nature poem, cinquaine, telephone or vertical poem, or any other original poem
- 6. A poster about proper e-mail etiquette
- 7. A handmade "few kind words" book
- Any other piece of original creative writing (poem, short story, essay or play)
- A poster of stress reduction tips and suggestions for dealing with speech anxiety
- 10. An exhibit that includes books, props and visual aids to illustrate the book you or your group has read
- A scrapbook or collage about the various books that were read and discussed
- 12. A poster illustrating your top 10 favorite books
- An exhibit, including photos and other items you've gathered that relate to the project
- 14. A family scrapbook of special event; Birthday Book, Holiday Book; or any other family journal that was created by two or more family members
- 15. Any other item not listed above

#### **Division Letter: F - SCRAPBOOKING**

For the scrapbooking project, a kit is defined as one that has directions or suggestions on how to place pictures, ribbons, and other details. NOTE: For all age levels, one page is equivalent to a single-sided page.

#### Class #:

3rd - 5th Grade

- 1. Any size album 10 or more pages
- 2. Album made form a kit

- 3. Junior Fair themed album
- 4. Display of scrapbooking or card making techniques
- 5. Set of 4 hand stamped cards
- 6. Set of 4 other handmade cards

6th - 8th Grade (or 1st year in Scrapbooking Project)

- 7. 12" x 12" size album minimum 20 pages
- 8. Any other size album minimum 15 pages
- 9. Junior Fair themed album
- 10. Unique construction of an album i.e. accordion, paper bag, etc.
- 11. Digital Scrapbook
- 12. Set of 4 hand stamped cards
- 13. Set of 4 other handmade cards
- 14. Any other stamped media or paper crafting article
- 15. Display of scrapbooking or card making techniques

9th Grade and up (albums or projects at this level made from a kit or part of kits are NOT accepted)

- 16. 12" x 12" size album minimum 30 pages
- 17. Any other size album minimum 20 pages
- 18. Junior Fair themed album
- 19. Unique construction of an album i.e. accordion, paper bag, etc.
- 20. Digital scrapbook
- 21. Set of 4 hand stamped cards
- 22. Set of 4 other handmade cards
- 23. Any other stamped media or paper crafting article
- 24. Display of scrapbooking or card making techniques

#### **JUNIOR DEPARTMENT 20 - PHOTOGRAPHY / COMPUTERS**

- A. Day of Judging: Tuesday 12-7PM
- B. Each exhibitor is limited to 10 entries 1 per class in Divisions A, B, & C. All photographs must be the result of the exhibitor's project for the current Fair year. Exhibitors must be enrolled in the correct division.
- C. Photographs will be judged on the basis of technical quality, composition and story-telling ability.
- D. Photographs may be color or black and white.
- E. Member must be able to provide technical information about type of camera, lighting (natural or flash), exposure details and any cropping or editing used.
- F. A photo may only be used once.
- G. All photos must be mounted on white or black poster board (NO foam board).
  - 4 x 6, and 5 x 7 photos to be mounted on 8 x 10 poster board
  - 8 x 10 enlargements are to be mounted on 11 x 14 poster board
  - Photos must be securely attached to poster board using rubber cement or high-quality mounting tape
  - Photos **must** have a caption
  - Entry tag must be stapled to upper right corner of poster board. Please remove Claim Ticket.
- H. Failure to follow entry rules will result in entries being dropped one placing.
- I. Posters in Class 18 and 19 may only be on Poster Board 14 x 22
- J. Class 18 and 19 suggestions:
  - Posters/displays on types of cameras, photography tips and tricks, lighting, etc.
  - Items such as puzzles, photo mug, calendar, photo collage, etc.
- K. Class 16 and 17:
  - A computer enhanced photo must have obvious alternations and/or enhancement: in camera effects, filters, lenses or programs used to dramatically change the way the image would normally look.

Premiums for All Divisions:

1st - \$2.25 2nd - \$1.75 3rd - \$1.50 4th - \$1.25

#### Division Letter:

- A BEGINNER Photography (1 3 years in project)
- B INTERMEDIATE Photography (4 6 years in project)
- C ADVANCED Photography (Over 6 years in project)

#### Class #:

- 1. One 4 x 6 photo of your choice
- 2. One 4 x 6 photo of your choice
- 3. One 4 x 6 photo of your choice
- 4. One 4 x 6 photo of your choice
- 5. One 5 x 7 or 8 x 10 photo of your choice
- 6. One 5 x 7 or 8 x 10 photo of your choice
- 7. One 5 x 7 or 8 x 10 photo of your choice
- 8. One 5 x 7 or 8 x 10 photo of your choice
- 9. One 5 x 7 or 8 x 10 photo of your choice
- 10. "My Best Photo" one 5 x 7 or 8 x 10 of exhibitor's most technically and compositionally correct image
- 11. "My favorite B&W photo", limited to Black & White (grayscale) phots (4 x 6, 5 x 7 or 8 x 10) mounted per guidelines
- 12. "My favorite Sepia photo", limited to Sepia photos (4 x 6, 5 x 7 or 8 x 10) mounted per guidelines
- 13. "My favorite mono-tone photo", limited to mono-tone photos (4  $\times$  6, 5  $\times$  7, 8  $\times$  10) mounted per guidelines
- 14. "I learned something new photo", (4 x 6, 5 x 7, 8 x 10) mounted per guidelines, any color; the photo should demonstrate a new skill the member has learned or is trying to learn. The member is encouraged to stretch their creativeness
- Photo story 3-4 photos (4 x 6) that tell a story (mounted on 11 x 14 poster board)
- 16. Computer enhanced photo (5 x 7) with original (4 x 6) mounted on 11 x 14 poster board
- 17. Computer enhanced photo (5 x 7) with original (4 x 6) mounted on 11 x 14 poster board
- 18. Photography related poster, display, or item using exhibitor's photos
- 19. Photography related poster, display, or item using exhibitor's photos
- 20. Panoramic pieced display 3 or more images stitched together to create a panoramic print mounted on 8 x 22 poster board. Show the original images, 4 x 6 or 2 x 3 along with the panoramic print
- 21. HDR print -3 or more images combined to create a high dynamic range image mounted on 11 x 14 poster board. Show the original Images, 4 x 6 or 2 x 3, along with the HDR edited image
- 20. Any other photography exhibit not listed above

#### Division Letter: D - VIDEOGRAPHY

#### Class #:

- Video or slide show of any subject up to 3 minutes in length. (Must provide viewing device for judging)
- 2. Video or slide show of any subject up to 3 minutes in length. (Must provide viewing device for judging)
- 3. Any other videography exhibit not listed above

#### **Division Letter: E - COMPUTERS**

- Create a flyer promoting Junior Fair, Youth Organization, Kenosha County Fair, etc.
- 2. Computer generated T-shirt design
- Create a display of a dismantled computer, identifying parts and their functions (not to exceed 24" x 30")
- 4. Create a child's story book or newspaper
- 5. Create a database of at least 6 fields and 20 records. Include a description of how the database would be used
- Create a spreadsheet containing at least 6 fields and 20 records. Include a description of how the spreadsheet would be used.
- Create a 4-page newsletter that includes graphics. A 4-page newsletter consists of two 8.5" x 11" page printed on both sides.

- 8. Create a trifold 6 panel brochure that includes graphics. The original paper size must be 8.5" x 11" and the brochure must have text or graphics on every panel.
- 9. Create an original piece of art on the computer.
- Create a design. (examples may include, but not limited to: landscape, garden, home, building, CAD-CAM designs.)
- 11. Create a set of business stationary on the computer, including a business card (3.5" x 2"), a piece of letterhead (8.5" x 11"), and a business sized envelope (9.5" x 4").
- 12. Create a piece of artwork on the computer (may include a digital photo) to print onto transfer paper. Then apply to a t-shirt, tote bag, or other item. Bring the completed item to show at the fair.
- 13. Exhibit a website you have designed.
- 14. Create a Digital Hand Drawing/Painting on a computer, tablet, or phone with the use of your finger, mouse, or computer/tablet drawing pen. Print your design on any size paper up to a maximum 8 ½" x 14" and mount on an 11" x 14" posterboard.
- 15. Any other computer exhibit not listed above.

#### **JUNIOR DEPARTMENT 22 - WOODWORKING**

- A. Day of Judging: Tuesday 12-7PM
- B. Articles to be eligible for entry must have been made since last September. Any work previously shown will be disqualified. Exhibited items must be a result of member's own work in a youth organization and not made in connection with school activities, unless otherwise noted.
- C. It is recommended that articles exhibited be finished appropriately for their expected use.
- D. Examples in parenthesis.
- E. All entry tags must be attached to the projects and filled out properly before the project can be judged. The bottom stub is to be removed and used when picking up the project on Sunday.

Premiums for Divisions A & B:

1st - \$2.00 2nd - \$1.75 3rd - \$1.50 4th - \$1.25

#### **Division Letter: A - MEASURING UP**

Open to 3rd graders with 1 year of woodworking training Class #:

- 1. An article for use in farm or home workshop
- 2. Article for use outdoors (airplane)
- 3. An article for use in storage (wooden box)
- 4. An article for use in kitchen or living room (letter holder)
- 5. An article for use in the home (picture frame)
- 6. A toy or homemade game (puzzle)
- 7. An article of creative design from wood or wood and other materials or using recyclable materials
- 8. An article made in industrial arts, vocational agriculture class or shop as part of classwork or for class grade or extra credit

#### **Division Letter: B - MAKING THE CUT**

Open to 4th graders with 2 years or less of woodworking Class #:

- 1. An article for use in farm or home workshop (saw horse)
- 2. An article for use outdoors (birdhouse)
- 3. An article for use in storage (toolbox)
- 4. An article for use in kitchen or living room
- 5. An article for use in the home (stool)
- 6. A toy or homemade game (whistle)
- An article of creative design from wood or wood and other materials or using recyclable materials
- 8. An article made in industrial arts, vocational agriculture class or shop as part of classwork or for class grade or extra credit.

#### **Division Letter: C - NAILING IT TOGETHER**

Open to 5th grade and above with 3 years or less of woodworking Premiums: 1st - \$2.50 2nd - \$2.25 3rd - \$2.00 4th - \$1.50

Class #:

- 1. An article for use in farm or home workshop
- 2. An article for use outdoors (boomerang)
- 3. An article for use in storage (bookshelf)
- 4. An article for use in kitchen or living room (belt buckle??)
- 5. An article for use in the home (corner shelf)
- 6. A toy or homemade game (puzzle)
- 7. Repaired or refinished article
- 8. An article of creative design from wood or wood and other materials or using recyclable materials
- An article made in industrial arts, vocational agriculture class or shop as part of classwork or for class grade or extra credit

#### Letter: D - FINISHING UP

Open to 6th grade and above with 4 years or less of woodworking Premiums: 1st - \$3.00 2nd - \$2.50 3rd - \$2.25 4th - \$2.00 Class #:

- 1. An article for use in farm or home workshop
- 2. An article for use out-of-doors (wood vehicle, picnic table)
- 3. Useful article of furniture or cabinet making (step stool/chair)
- 4. An article for use in the home (door knocker)
- 5. Article for use in some building other than the home
- 6. Useful article of farm carpentry
- 7. Repaired or refinished article
- 8. An article of creative design from wood or wood and other materials or using recyclable materials
- An article made in Industrial arts, vocational agriculture class or shop as part of classwork or for class grade or extra credit

#### Division Letter: E - SHOWING IT OFF

Open to 7th grade and above

Premiums: 1st - \$3.75 2nd - \$3.00 3rd - \$2.25 4th - \$1.50

#### Class #:

- 1. An article for use in farm or home workshop
- 2. An article for use out-of-doors
- 3. Useful article of furniture or cabinet making
- 4. An article for use in the home
- 5. An Article for use in some building other than the home
- 6. Useful article of farm carpentry
- 7. Repaired or refinished article
- An article of creative design from wood or wood and other materials or using recyclable materials
- An article made in industrial arts, vocational agriculture class or shop as part of classwork or for class grade or extra credit

#### **JUNIOR DEPARTMENT 23 - ELECTRICITY**

- A. Day of Judging: Tuesday 12-7PM
- B. All entry tags must be attached to the projects and filled out properly before the project can be judged. The bottom stub is to be removed and used when picking up the project on Sunday.

#### **Division Letter: A - MAGIC OF ELECTRICITY**

Open to 1st & 2nd year members

Premiums: 1st - \$2.00 2nd - \$1.75 3rd - \$1.50 4th - \$1.25 Class #:

- Circuit Board
- 2. Homemade compass
- 3. Model electric motor
- 4. Scrapbook of experiments
- 5. Electric question board
- 6. Electromagnet
- 7. Galvanometer
- 8. Any other exhibit not listed above

Premiums for Divisions B & C:

1st - \$2.25 2nd - \$2.00 3rd - \$1.50 4th - \$1.25

#### **Division Letter: B - INVESTIGATING ELECTRICITY**

Open to 2nd & 3rd year members

Class #:

- 1. Display showing types of fuses
- 2. Display of electric cords, wires or cables
- 3. Test lamp
- 4. Demonstration board with 3-way & 4-way switches
- 5. Trouble light
- 6. Light-duty extension cord
- 7. Heavy-duty extension cord
- 8. 22" x 28" sample of circuit diagram (must include battery conductor light, resistor or switch)
- 9. Parallel circuit board
- 10. Rocket launcher
- 11. Any other piece of homemade electrical equipment not listed above

#### **Division Letter: C - WIRED FOR POWER**

Open to 3rd year members and up

Class #:

- 1. Display of bulbs, tubes or lighting equipment
- 2. Homemade lamp or lighting unit
- 3. Lighting poster or chart
- 4. Any other piece of homemade electrical equipment not listed above

#### **Division Letter: D - ADVANCED ELECTRICITY**

Heat & Power Open to 3rd year members and up

Premiums: 1st - \$3.00 2nd - \$2.50 3rd - \$2.25 4th - \$2.00 Class #:

- 1. Display showing motor types, operation or maintenance
- 2. Any other piece of homemade electrical equipment not listed above

#### **Letter: E - ADVANCED ELECTRONICS**

Open to 3rd year members and up

Premiums: 1st - \$3.75 2nd - \$3.00 3rd - \$2.25 4th - \$1.50 Class #:

- 1. Any piece of homemade electronic equipment
- 2. Display or plan of an electrical control system
- 3. Diagram or photographs of electrical or electronic equipment installed at home
- 4. Any piece of electrical equipment made from commercial kit
- 5. Any other piece of homemade electrical equipment not listed above

#### **JUNIOR DEPARTMENT 24 - MECHANICS**

Day of Judging: Tuesday 12-7PM

All entry tags must be attached to the projects and filled out properly before the project can be judged. The bottom stub is to be removed and used when picking up the project on Sunday.

#### **Division Letter: A - TRACTOR MAINTENANCE**

Premiums: 1st - \$3.00 2nd - \$2.50 3rd - \$2.25 4th - \$2.00 Class #:

- Drawing or display, illustrating, identifying part of and explaining function of one tractor engine component such as spark plug, carburetor, etc.
- Mounted exhibit of worn tractor engine parts caused by poor tractor maintenance, collected by member. Include explanation of cause and how to prevent it.
- 3. Display of tractor maintenance records and operating costs
- Display on plywood or pressed board of different kinds of nuts, bolts, screws, washers and other fasteners used on farm machinery, properly labeled.
- 5. Poster on tractor or farm machinery safety
- 6. Diagram showing a dangerous tractor or farm machinery situation and explaining how to prevent it.

#### **Division Letter: B - SMALL ENGINES - FIRST UNIT**

Premiums: 1st - \$2.00 2nd - \$1.75 3rd - \$1.50 4th - \$1.25 Class #:

- 1. Panel exhibit of small engine parts with identification of parts
- 2. Poster or panel illustrating steps in a small engine service job (14" x 22")
- Poster or panel showing correct steps in preparing a small engine for off-season storage (14" x 22")
- Panel exhibit showing diagram of: Ignition system or fuel system or lubrication system
- Panel showing worn or faulty engine parts with statement as to cause and prevention
- Poster or panel showing the events in a four-cycle engine with a brief explanation (14" x 22")
- 7. Small engine safety poster (14" x 22")
- 8. Any other exhibit not listed above

#### **Division Letter: C - SMALL ENGINES - SECOND UNIT**

Premiums: 1st - \$2.50 2nd - \$2.25 3rd - \$2.00 4th - \$1.50 Class #:

- 1. Panel showing events in a two-cycle engine with a brief explanation
- Panel exhibit or carburetor parts with explanation of functions of part, float type or diaphragm type.
- Poster listing preventative maintenance measures recommended for two-cycle engine (14" x 22")
- 4. Any other exhibit not listed above

#### Division Letter: D - AEROSPACE - MODEL AIRPLANES

Premiums: 1st - \$2.25 2nd - \$2.00 3rd - \$1.50 4th - \$1.25 Class #:

Preflight - 3rd grade & up

- 1. Model of homemade airplane made with no kit, not made to fly
- 2. Poster explaining the four forces affecting a model plan in flight
- 3. Model of airplane made from kit, not made to fly
- 4. Paper airplane
- 5. Any other exhibit not listed above

#### Lift-off - 4th grade & up

- 7. Part of an airplane, displayed and labeled
- 8. Photos of types of aircraft with description
- 9. Model of homemade airplane made with no kit, made to fly
- 10. Model of airplane made from kit, made to fly
- 11. Any other exhibit not listed above

Reaching New Heights - 5th grade & up

- 12. Homemade hang glider
- 13. Model of homemade airplane made with no kit, made to fly
- 14. Model of airplane made from kit, made to fly

#### Flying

- 15. Scrapbook of aviation project
- 16. Poster showing at least 5 flight instruments and their purpose
- 17. Match parts and function of a remote control
- 18. Altitude tracker
- 19. Any other exhibit not listed above

#### **Division Letter: E - MODEL ROCKETRY**

Premiums: 1st - \$2.25 2nd - \$1.75 3rd - \$1.50 4th - \$1.25 Class #:

#### Rocketry

- 1. Edible rocket
- 2. Homemade space helmet
- 3. Straw and balloon rocket
- 4. Poster relating to rocketry
- 5. A non-metallic model rocket you have built and flown (include a flight log of recent flight-rocket not used in county-wide competitions)

- 6. A non-metallic model rocket that has not yet flown
- A non-metallic model rocket that was flown in the countywide rocketry competition
- 8. Any other rocket made from recycled material
- 9. Design a mission patch or T-Shirt (may be on paper or actual article)
- 10. Any other exhibit not listed above

#### Competition Launch

- 11. Junior grades 3-7
- 12. Senior grades 8 12+

Premiums for Divisions F - I:

1st - \$2.00 2nd - \$1.75 3rd - \$1.50 4th - \$1.25

#### **Division Letter: F - SCALE MODELS**

- A. Kits may be used but you must label your model "kit used" or "original model" (original model: no kit was used in any way.)
- B. Model display must be one unit. Be sure model and all other objects are securely fastened.
- C. Motorized or remote powered models may only be entered under class # 7.
- D. Snap together models can be exhibited for 6th grade and under
- E. Each model must have the following information on a 3" x 5" card:
  - 1. number of pieces in kit
  - 2. model diagram stapled to card
  - 3. any modifications made to kit
- F. Guidelines for Model Railroad Displays:
  - 1. display board must be 24" x 24"
  - 2. nothing can be taller than 8"
  - First Year Members: display must have six trees, one small hill, one switch, track with any pattern, telephone poles, grass and/or gravel landscape

#### Class #:

- 1. Auto & Motorcycle
- 2. Truck
- 3. Boat or Ship
- 4. Military Track Vehicle
- 5. Military Wheel Vehicle
- 6. Any other model (excluding those listed above)
- 7. Any motorized/remote powered model (not an airplane)
- 8. Poster of your model railroad setup

#### **Division Letter: G - ROBOTICS**

#### Class #:

- 1. Printed copy of an original robotics program developed by the exhibitor
- 22" x 28" poster Including photos and other items that relate to the project
- 3. Any other individual project

#### **Division Letter: H - LEGOS**

Display needs to be mounted on a Lego mat ATTACHED TO WOOD OR OTHER FIRM BASE. No minimum size, maximum size of display base is 16" x 16" Class #:

- 1. Lego display (i.e. landscape, village, scene, etc.)
- 2. Free standing Lego creation built without instructions (not a kit)
- 3. Lego display from a kit (exhibit must be marked as such)
- Any other building material (not Legos) such as K'Nex, Magnetix, Erector, Lincoln Logs, etc.

#### **Division Letter: I - METAL WORKING**

#### Class #:

- 1. Any project that is welded
- 2. An exhibit that is designed by cutting or forging metal
- 3. An exhibit that has been designed by using a drill
- 4. A self-determined exhibit not listed above

#### **JUNIOR DEPARTMENT 25 - FOODS AND NUTRITION**

- A. Day of Judging: Tuesday 12-7PM
- B. No two members of the same family may exhibit the same recipe
- C. All perishable foods become the property of the Kenosha County Fair. Food will be disposed of at superintendent's discretion
- D. Each entry must have a 3" x 5" card attached with the following: age of exhibitor, number of years in the project, recipe. Entries not accompanied by this card will automatically be dropped one place
- E. All entry tags must be attached to the projects and filled out properly before the project can be judged. The bottom stub is to be removed and used when picking up the project on Sunday
- F. Mixes will not be permitted. Members will be dropped one place for using one.

Premiums for Divisions A - D:

1st - \$2.00 2nd - \$1.75 3rd - \$1.50 4th - \$1.25

#### **Division Letter: A - BEGINNER**

Grades 3-5 Recipes must be included with all entries Class #:

- 1. Snack pizza
- 2. Muffins, no cupcake liners, all from the same recipe, plate of 3
- 3. Drop cookies, plate of 3
- 4. Bar cookies, plate of 3
- 5. Any other cookie, plate of 3
- 6. Drop biscuits, plate of 3
- 7. Fudge candy, plate of 3
- 8. Candy, chocolates, molded or painted, plate of 3
- Quick bread, 1/2 loaf
- 10. Coffeecake with streusel topping. 4" x 4" square, must include corner
- 11. Any food item made from a recipe that has been handed down through the generations
- 12. Cold pasta salad 1 cup portion
- 13. Ethnic food single serving portion
- 14. Homemade soup 1 cup portion
- 15. Any other food item not listed above
- 16. Scrapbook with 6 or more of your favorite recipes, recipes must be on a 3" x 5" card

#### **Division Letter: B - JUNIOR**

Grades 6-7 Recipes must be included with all entries Class #:

- 1. Baking powder biscuits rolled, no mixes, plate of 3
- 2. Bar cookies, plate of 3
- 3. Sliced, formed, molded cookies, plate of 3
- 4. Any other cookie, plate of 3
- 5. Muffins, no cupcake liners, all from the same recipe, plate of 3
- 6. Quick bread, 1/2 loaf, from scratch
- 7. Pastry pie, one crust
- 8. Pastry pie, two crusts
- 9. Cake, 1/2 of 8" or 9" round, unfrosted, from scratch
- 10. Coffeecake with streusel topping. 4" x 4" square, must include corner
- 11. Ethnic food single serving portion
- 12. Cold vegetable/pasta salad 1 cup portion
- 13. Homemade soup 1 cup portion
- 14. Graham cracker crust pie
- 15. Candy, chocolates, molded or painted, plate of 3
- 16. Fudge candy, plate of 3
- 17. Drop cookies,, plate of 3
- 18. Any food item made from a recipe that has been handed down through the generations
- 19. Main dish 1 cup portion
- 20. Experiment with changing a recipe for healthy living
- 21. Scrapbook with 9 or more of your favorite recipes
- 22. Any other food item not listed above

#### **Division Letter: C - INTERMEDIATE**

Grades 8-10 Recipes must be included with all entries

#### Class #:

- 1. Cupcakes, plate of 3
- 2. Quick coffee cake, 6" square, must include corner
- 3. Quick bread, 1/2 loaf
- 4. Main dish casserole
- 5. Pressed or rolled cookies, plate of 3
- 6. Cake, homemade, unfrosted 6" square, must Include corner
- 7. 3 varieties of cookies, no drop cookies, 2 of each type, know the name of the cookies
- 8. One pastry crust pie
- 9. Two pastry crust pie
- 10. Yeast bread, 1/2 loaf
- 11. Any other yeast item
- 12. Recipe changed for healthy living plus sample made from recipe
- 13. Main entrée
- 14. Fudge candy, plate of 3
- 15. Candy, any type, plate of 3
- 16. Candy, chocolates, molded or painted, plate of 3
- 17. Healthy snack created by the exhibitor
- 18. Any food item made from a recipe that has been handed down through the generations
- 19. Coffeecake with streusel topping. 4" x 4" square, must Include corner
- 20. Ethnic food single serving portion
- 21. Homemade soup 1 cup portion
- 22. Graham cracker crust pie
- 23. Scrapbook of recipes of leftover foods (6 or more)
- 24. Any food item made for those who have diets that are gluten free flour or egg free or dairy free, or have allergies to different food items
- 25. Any other food item not listed above

#### **Division Letter: D - SENIOR**

Grades 11-13 Recipes must be included with all entries Class #:

- 1. Doughnuts, yeast or cake, plate of 3
- 2. Sponge or chiffon cake, 1/2 cake
- 3. Any layer cake, homemade, frosted, 1/2 cake, must include corner
- 4. Angel food cake, unfrosted, 1/2 cake
- 5. Cookies for special occasion, plate of 3
- 3 varieties of cookies, no drop cookies, 2 of each type, know the name of the cookies
- 7. A one pastry crust pie
- 8. A two pastry crust pie
- $9. \quad \hbox{Candy, chocolates, molded or painted, plate of 3}\\$
- 10. Any other yeast item, plate of 3 or 1/2 loaf
- 11. Yeast bread, 1/2 loaf
- 12. Yeast item 3 on a plate (ex: dinner rolls, cinnamon rolls, donuts, etc.)
- 12. Main entrée
- 13. Recipe changed for healthy living plus sample made from recipe
- 14. Any food item made from a recipe that has been handed down through the generations
- 15. Coffeecake with streusel topping. 4" x 4" square, must include corner
- 16. Ethnic food single serving portion
- 17. Homemade soup 1 cup portion
- 18. An Instant Pot dish
- 19. Any other pastry item
- 20. Any food item made for those who have diets that are gluten free, or egg free, or dairy free or have allergies to different food items
- 21. Any other food item not listed above

#### **CAKE DECORATING**

- A. All cookies and cakes must be home-baked, mixes are acceptable.
- B. Styrofoam bases will be accepted unless otherwise noted.

- C. Cake board cannot exceed 2" beyond cake. Will be marked down one placing if they exceed size limitations.
- D. Cupcakes and cookies should be displayed on an 9" or 10 ¼" disposable plate.
- E. Each entry must have a 3" x 5" card attached with the following information: the age of the exhibitor, number of years in the project, and the recipe used for the frosting. Entries not accompanied by this card will automatically be dropped one place.
- Canned frosting will not be permitted. Exhibitors using canned frosting will be disqualified.

Premiums for Divisions E & F:

1st - \$2.25 2nd - \$1.75 3rd - \$1.50 4th - \$1.25

#### Division Letter: E - BEGINNERS First year in project

#### Class #:

- 1. Character cake use molded pan and must be real cake
- Special occasion flat, 1 layer 8" x 9" or larger, not in pan (birthday, graduation, etc.)
- 3. Multi-layer cake real cake
- 4. Cut out cake
- 5. Cake decorated for a holiday
- 6. Decorated cupcakes, 3
- 7. Decorated cookies, 3
- 8. Professional sports team cake, cupcakes or cookies (MLB, NFL, NHL, etc.)
- 9. Gingerbread house
- 10. A design made using 6 or more cupcakes
- 11. Any other cake or cookie decorating exhibit not listed above

#### **Division Letter: F - ADVANCED** Two or more years in project

Class #:

- 1. Character cake use molded pan
- 2. Special occasion must be two layered, real cake
- 3. Multi-layered using pillars
- 4. Cake decorated for a holiday
- 5. Cake using figure piping
- 6. Cake using royal icing flowers
- 7. Sugar-molded eggs, 1
- 8. Any other cake or cookie decorating exhibit not listed above
- 9. Gingerbread house
- 10. Decorated cupcakes, 6 with a theme each with a different design
- 11. Decorated cupcakes, 6 with the same design
- 12. Cut- up cake
- 13. Cake decorated with fondant
- 14. Professional Sports Team cake, cupcakes or cookies (MLB, NFL, NHL, etc.)

#### **FOOD PRESERVATION**

- A. Fruit and vegetable exhibits may be in pint or quart jar. Jam and jellies may be in conventional jelly or jam glasses. Standard jar, clear in color, should be used. Food must have been canned since previous year's Fair.
- B. All jars must be labeled with name of ingredients, method of canning, processing time, and date.
- C. Awards will be based on color, pack, method used and appearance of jar and cover. Canned goods will be judged on latest USDA guidelines (available from the UW-Extension Office).
- D. Judges have the right to open a jar only if it is in question.
- E. No paraffin sealed food will be accepted for display and judging.

Premiums for Divisions G & H:

1st - \$2.00 2nd - \$1.75 3rd - \$1.50 4th - \$1.25

#### **Division Letter: G**

Open to members enrolled in a 1st year Food Preservation project Class #:

- 1. Tomatoes, chopped or crushed, 1 jar
- 2. Tomato juice, 1 jar
- 3. Any other tomato item, 1 jar
- 4. Salsa, 1 jar
- 5. Pears, sliced, quartered or halved, 1 jar
- 6. Cherries, pitted, 1 jar
- 7. Apples, sliced, quartered or halved, 1 jar
- 8. Peaches, sliced, quartered or halved, 1 jar
- 9. Applesauce, 1 jar
- 10. Any other fruit sauce, 1 jar
- 11. Jam, any variety, 1 jar
- 12. Jelly, any variety, 1 jar
- 13. Dilly beans, 1 jar
- 14. Dill pickles, 1 jar
- 15. Freezer jam, any variety, 1 jar
- 16. Any other item not listed above

#### **Division Letter: H**

Open to members enrolled in a 2nd year Food Preservation project and above Class #:

- 1. Tomatoes, whole, 1 jar
- 2. Tomato juice, 1 jar
- 3. Ketchup, 1 jar
- 4. Pizza sauce, 1 jar
- 5. Spaghetti sauce, 1 jar
- 6. Any other tomato item, 1 jar
- 7. Relishes, 1 jar
- 8. Peaches, quartered or halved, 1 jar
- 9. Cherries, 1 jar
- 10. Pears, quartered or halved, 1 jar
- 11. Snap beans, 1 jar
- 12. Sweet corn (off the cob), 1 jar
- 13. Any other vegetable, 1 jar
- 14. Apples, quartered or halved, 1 jar
- 15. Applesauce, 1 jar
- 16. Any other fruit sauce, 1 jar
- 17. Bread and butter pickles, 1 jar
- 18. Sweet pickles, 1 jar
- 19. Dill pickles, 1 jar
- 20. Any pickle, 1 jar
- 21. Dilly beans, 1 jar
- 22. Beets, pickled, 1 jar
- 23. Jam, any variety, 1 jar
- 24. Jelly, any variety, 1 jar
- 25. Any other fruit, 1 jar
- 26. Any dried foods
- $27.\,Freezer\,jam,\,any\,\,variety,\,1\,\,jar$

#### **JUNIOR DEPARTMENT 26 - CLOTHING AND SEWING**

- 1. Day of Judging: Tuesday 12-7PM
- Each entry must be original work of the exhibitor and must be the result of this year's project. Members can enter as many entries in their division, but only one garment per class number.
- 3. The superintendent has the right to reject any garment brought in should it be soiled or in an unpressed condition.
- 4. Special care will be exercised to keep the garment in good condition and to prevent losses. However, the garment is displayed at the owner's risk. The department is not responsible for garment left on the fairgrounds at the close of the fair.
- 5. FASHION EXPLOSION garments may be judged at the fair for construction, must be entered under divisions A-D at the fair. FASHION EXPLOSION garments must be listed on the fair entry form using divisions E-H to receive premium money.

- 6. FASHION EXPLOSION tags need not be attached to the garment for the fair.
- All articles, excluding quilts & stuffed items, must be attached to clothing hanger.
- All fair tags must be secured to article, not to the hanger, safety pins preferred.

#### **Division Letter: A - LET'S SEW**

Open to members who are in their 1st & 2nd years sewing

Premiums: 1st - \$2.00 2nd - \$1.75 3rd - \$1.50 4th - \$1.25 Class #:

- 1. Scarf or headband or hat or scrunchy
- Simple article for home use such as slippers, pillow case, hanging cover, laundry bag, etc.
- 3. Simple top
- 4. Simple sleepwear
- 5. Simple skirt, dress or jumper
- 6. Simple pants, shorts or skorts
- 7. Sewing sculpture, any sewn form, stuffed to retain that form
- Scrapbook of at least 8 seam finishes, hems or other beginning sewing techniques
- Any garment made or altered using recycled materials (include description of where materials came from)
- 10. Article for another person
- 11. Costume
- 13. Item made from 4-H theme fabric (material provided)
- 14. Any other article not listed above

#### Division Letter: B - READY, SET, SEW

Open to members in their 3rd and 4th years sewing

Premiums: 1st - \$2.25 2nd - \$1.75 3rd - \$1.50 4th - \$1.25 Class #:

- 1. Accessory for self (tote bag, hat, belt, etc.)
- 2. Sleepwear, 2 piece or nightgown
- 3. Article for home use
- 4. Blouse or shirt with pants, skort or shorts
- 5. Blouse or shirt with jumper or skirt
- 6. Dress, general wear, 1 or 2 pieces
- 7. Swimwear
- 8. Sewing sculpture, any sewn form stuffed to retain that form
- Scrapbook of at least 16 samples of seam finishes, hems or other sewing techniques
- Any garment made or altered using recycled materials (include description of where materials came from)
- 11. Article for another person
- 12. Costume
- 13. Simple outerwear, unlined jacket, coat or poncho
- 14. Item made from 4-H theme fabric (material provided)
- 15. Any other article not listed above

#### **Division Letter: C - SEW SOME MORE**

Open to members with 5 or more years sewing

Premiums: 1st - \$3.00 2nd - \$2.50 3rd - \$2.25 4th - \$2.00 Class #:

- 1. Sleepwear or loungewear garment (if pajamas, top and bottom)
- 2. Swimsuit with cover-up
- 3. Sportswear, 2 pieces
- 4. Dress, general wear, 1 or 2 pieces
- 5. Outfit, special occasion, formal
- 6. Outfit for school wear
- 7. Outfit for best wear
- 8. Outerwear, unlined jacket or coat
- 9. Outerwear, lined jacket or coat
- 10. Garment constructed for another person, infant age 12
- 11. Garment constructed for another person, teen or adult
- 12. Article for home use

- 13. Lingerie
- Any garment made or altered using recycled materials (include description of where materials came from)
- 15. Item made from 4-H theme fabric (material provided)
- 16. Costume
- 17. Any other item not listed above

Premiums for Divisions D & E:

1st - \$2.50 2nd - \$2.25 3rd - \$2.00 4th - \$1.50

#### **Division Letter: D - EQUESTRIAN ATTIRE**

Exhibitors entering items under this category must be enrolled in the clothing project.

Class #:

- 1. Grooming apron
- 2. Hunt coat
- 3. Western shirt
- 4. Jodhpurs, breeches
- 5. Saddle seat suit
- 6. Chaps
- 7. Horse blanket
- 8. Horse attire sewn
- 9. Vest
- 10. Any other item

#### **Division Letter: E - QUILTING**

Examples of quilted items: Pillows, table runners, wall hangings, kitchen accessories, appliance covers, personal accessories, clothing, quilts. Class #:

- 1. One guilted patchwork item
- 2. Applique machine or by hand
- 3. Example of machine quilting
- 4. Quilted item designed by exhibitor
- 5. Exhibit using a combination of quilting techniques
- 6. Holiday themed item
- 7. Any other quilted item not listed above

\*\*Southport Quilters Guild will sponsor a ribbon and a \$25.00 check to the judges choice for top exhibit in Classes #1-6.

#### **FASHION EXPLOSION**

- Garments must be modeled in the County Fashion Explosion in the exhibit year at the Kenosha County Center.
- A garment must be listed on fair entry form and exhibited at the Fair to receive premium money.
- Entries will be judged on the "Total Look" which includes the suitability
  of garment to the individual purpose, design, color, general appearance,
  neatness, posture, fit and construction, to the extent that it affects general
  appearance.
- Scarves, hats, headbands, mittens, etc. are not considered garments They are considered accessories.

Premiums for Divisions F - I: 1st - \$2.25 2nd - \$2.00 3rd - \$1.50

#### Division Letter: F Open to members enrolled in LET'S SEW

Class #:

- 1. Skirt, washable
- 2. Simple pants, shorts, or skort
- Simple top
- 4. Simple sleepwear (bottoms or gown)
- 5. Garment for another person
- 6. Any other garment not listed above

\*\*A plaque and a \$20 gift card will be awarded to a 1st year sewer for outstanding work in the project. (given in honor of Shirley Daniels)

#### Division Letter: G Open to members enrolled in READY, SET, SEW

Class #

- 1. Sleepwear, 2 piece or nightgown
- 2. Blouse/shirt with pants, skort, or shorts
- 3. Blouse/shirt with jumper or skirt
- 4. Dress, general wear, 1 or 2 pieces
- 5. Swimwear
- 6. Garment for another person
- 7. Any other garment not listed above
- 8. Simple outerwear, unlined jacket, coat or poncho

#### Division Letter: H Open to members enrolled in SEW SOME MORE

Class #:

- 1. Sleepwear or loungewear, 2 pieces
- 2. Sportswear, 2 pieces
- 3. Swimsuit with cover-up
- 4. Dress, general wear, 1 or 2 pieces
- 5. Special occasion outfit
- 6. Outerwear, lined garment, suit or coat
- 7. Outerwear, unlined garment, suit or coat
- B. Garment constructed for another person, infant Age 12
- 9. Garment constructed for another person, teen or adult
- 10. Costume
- 11. Any other complete outfit not listed above

#### Division Letter: I - FASHION EXPLOSION EQUESTRIAN ATTIRE

Class #:

- 1. Shirt Western or English
- 3. Vest
- 2. Pants Western or English
- 4. Complete outfit

#### **JUNIOR DEPARTMENT 27 - KNITTING AND CROCHETING**

- 1. Day of Judging: Monday 12-7PM
- 2. Each garment or article must have a 3" x 5" card attached listing the following: age of exhibitor and number of years In the project, type of yarn used, intended care of article, source of pattern (if magazine is used, include name and date), pattern stitch used, size of needle used. Entries not accompanied by this card will automatically be dropped one place.
- All entry tags must be attached to the project and filled out properly before the project can be judged. The bottom stub is to be removed and used when picking up the project on Sunday

#### **CATEGORY - BEGINNING KNITTING**

Open to first year members

**Division Letter: A** 

Premiums: 1st - \$2.00 2nd - \$1.75 3rd - \$1.50 4th - \$1.25 Class #:

- 1. Scarf
- 2. Slippers
- 3. Hat or cap
- 4. Two needle mittens, one pair
- Holiday decorations, such as snowflakes or ornaments must be exhibited as a set of 3

#### **Division Letter: B**

Premiums: 1st - \$2.25 2nd - \$1.75 3rd - \$1.50 4th - \$1.25 Class #:

- 1. Baby afghan
- 2. Simple sweater
- 3. Simple pillow
- 4. Vest

#### **Division Letter: C**

Premiums: 1st - \$1.75 2nd - \$1.50 3rd - \$1.25 4th - \$1.00 Class #:

1. Any other article not listed above (I.e., toys, animals, etc.)

#### **CATEGORY - INTERMEDIATE KNITTING**

Open to 2nd & 3rd year members

#### **Division Letter: D**

Premiums: 1st - \$2.50 2nd - \$2.25 3rd - \$2.00 4th - \$1.75 Class #:

- 1. Hat and scarf set
- 2. Two needle mittens, one pair
- Holiday decorations, such as snowflakes or ornaments must be exhibited as a set of 3
- 4. Vest
- 5. Patterned pillow

#### **Division Letter: E**

Premiums: 1st - \$3.00 2nd - \$2.50 3rd - \$2.25 4th - \$2.00 Class #:

- 1. Any article to use in the home
- 2. Sweater
- 3. Afghan
- 4. Any article made on a knitting machine

#### **Division Letter: F**

Premiums: 1st - \$1.75 2nd - \$1.50 3rd - \$1.25 4th - \$1.00 Class #:

1. Any other article not listed above (i.e., toys, animals, etc.)

#### **CATEGORY - ADVANCED KNITTING**

Open to members in project 4 or more years

#### **Division Letter: G**

Premiums: 1st - \$3.00 2nd - \$2.75 3rd - \$2.50 4th - \$2.25 Class #:

- Holiday decorations, such as snowflakes or ornaments must be exhibited as a set of 3
- 2. Four needle mittens or gloves, one pair
- 3. Four needle socks, one pair
- 4. Sets (2 or more pieces)
- 5. Swimsuit or beach cover-up
- 6. Garment, knitting combined with fabric
- 7. Sweater, advanced
- 8. Hat
- 9. Scarf
- 10. Any Item made on a knitting machine
- 11. Any other advanced article

#### **Division Letter: H**

Premiums: 1st - \$3.75 2nd - \$3.00 3rd - \$2.25 4th - \$1.50 Class #:

- 1. Blanket
- 2. Pillow
- 3. Advanced article to use in the home
- 4. Any article, pattern drafted by exhibitor

#### **CATEGORY - BEGINNING CROCHETING**

#### **Division Letter: I**

Premiums: 1st - \$2.00 2nd - \$1.75 3rd - \$1.50 4th - \$1.25 Class #:

- 1. Hat
- 2. Scarf
- Slippers
- 4. Blanket
- 5. Afghan

- Holiday decorations, such as snowflakes or ornaments must be exhibited as a set of 3
- 7. Any other article not listed in Division D (I.e., toys, animals, etc.)

#### **Division Letter: J**

Premiums: 1st - \$2.25 2nd - \$1.75 3rd - \$1.50 4th - \$1.25 Class #:

- 1. Vest
- 2. Simple pillow

#### **CATEGORY - INTERMEDIATE CROCHETING**

Open to 2nd & 3rd year members

#### **Division Letter: K**

Premiums: 1st - \$2.50 2nd - \$2.25 3rd - \$2.00 4th - \$1.75 Class #:

- 1. Hat and scarf set
- Holiday decorations, such as snowflakes or ornaments must be exhibited as a set of 3
- 3 Ves
- 4. Pillow
- Slippers
- 6. Any article or garment made from Granny Squares
- 7. Any other article of clothing
- 8. Novelty crocheting, such as hairpin or broomstick lace
- 9. Any other article not listed (i.e., toys, animals, placements, etc.)

#### **Division Letter: L**

Premiums: 1st - \$3.00 2nd - \$2.50 3rd - \$2.25 4th - \$1.50 Class #:

Sweater
 Afghan

#### **CATEGORY - ADVANCED CROCHETING**

Open to members in project 4 or more years

#### **Division Letter: M**

Premiums: 1st - \$3.00 2nd - \$2.75 3rd - \$2.50 4th - \$2.25 Class #:

- Holiday decorations, such as snowflakes or ornaments must be exhibited as a set of 3
- 2. Stole, cape or poncho
- 3. Afghan
- 4. Hat and scarf set
- 5. Any crocheted article or garment made from Granny Squares
- 6. Sweater, patterned and/or 2 or more colors
- 7. Any other clothing article not listed
- 8. Any article, pattern drafted by exhibitor
- Any advanced accessory for the home not listed above (i.e., doilies, placemats, tablecloths, etc.)
- 10. Any other article not listed above (i.e. toys, animals, etc.)

#### **JUNIOR DEPARTMENT 28 - HOME ENVIRONMENT**

- A. Day of Judging: Monday 12-7PM
- B. All entry tags must be attached to the project and filled out properly before the project can be judged. The bottom stub is to be removed and used when picking up the project on Sunday.
- C. All entries should be made, designed and assembled by member
- D. No kits may be entered except in the class where specified

#### **Division Letter: A - BEGINNING HOME ENVIRONMENT**

Open to first year members

Premiums: 1st - \$2.00 2nd - \$1.75 3rd - \$1.50 4th - \$1.25

#### Class #:

 Placemats (4), tablecloth (1), or runner (1) made and decorated with stitchery, applique or stenciling

- Decorative pillow cross stitch, needlepoint, crewel, appliqued, patchwork, trapunto or any other stitchery
- 3. Bulletin board, for any room, ready to hang
- 4. Creative wall hanging, any subject, any method, any material, ready to hang
- Storage cases or containers, wastebasket (set of 2), renovated, redecorated, or newly constructed
- Picture featuring needlepoint, crewel, counted cross stitch, or other media. No professional framing
- 7. Flower arrangement fresh, artificial or dried
- 8. Place setting created with selected or handmade items napkin, placemat, centerpiece (member must bring card table to display)
- Poster illustrating a color scheme for a room, using samples of wood tones, paint, wall and floor covering
- 10. Any article made from a kit
- 11. Stitchery household article
- 12. Stitchery decorative accessory, including needlepoint
- 13. Stitchery quilting or applique
- 14. Any creative furnishing item not listed above

#### **Division Letter: B - INTERMEDIATE HOME ENVIRONMENT**

Open to 2nd & 3rd year members

Premiums: 1st - \$2.50 2nd - \$2.25 3rd - \$2.00 4th - \$1.00 Class #:

- 1. Placemats (4), tablecloth (1), or runner (1) made and decorated with stitchery, applique or stenciling
- Decorative pillow cross stitch, needlepoint, crewel, appliqued, patchwork, trapunto or any other stitchery
- 3. Window shade decorated by member
- 4. Bulletin board, for any room, ready to hang
- 5. Simple curtains
- 6. Bed cover quilt, bedspread or decorative cover
- Area rug
- Creative wall hanging, any subject, any method, any material, ready to hang (could include mosaic, tile, stitchery, plaque, printing, weaving, quilting, etc.)
- 9. Flower arrangement fresh, artificial or dried
- 10. Place setting created with one handmade item, such as placemat, napkin, pottery dish. Bring own card table to display
- 11. Picture featuring needlepoint, crewel, counted cross stitch, or other media. No professional framing
- 12. Simple piece of refinished furniture (new or old)
- 13. Floor plan of any room drawn to scale with furniture arrangement. Include description of family activities and traffic patterns of the room
- 14. Holiday item that fits no other listing
- 15. Any article made from a kit
- 16. Stitchery household article
- 17. Stitchery decorative accessory, including needlepoint
- 18. Stitchery quilting or applique
- 19. Any creative furnishing item not listed above

#### **Division Letter: C - ADVANCED HOME ENVIRONMENT**

Open to members in project 4 or more years

Premiums: 1st - \$3.00 2nd - \$2.50 3rd - \$2.25 4th - \$2.00 Class #:

- 1. Simple curtains or draperies
- 2. Tablecloth with napkins
- 3. Window shade decorated by member
- 4. Area rug
- 5. Bed cover, quilt or bedspread
- 6. Decorative pillow cross stitch, needlepoint, crewel, appliqued, patchwork, trapunto or other stitching
- 7. Creative wall hanging, any subject, any method, any material, ready to hang (could include mosaic, tile, stitchery, plaque, printing, weaving, quilting, etc.)
- 8. Refinished or remodeled piece of furniture (new or old refinished, antiqued, reupholstered, caned or recovered, with before pictures)

- Three to five items, selected or made for a specific room and arranged to show color and texture
- 10. Floor plan of any room drawn to scale with furniture arrangement. Include description of family activities and traffic patterns of the room
- 11. Flower arrangement fresh, dried or artificial
- 12. Useful storage unit planned and made by member
- 13. Poster illustrating a color scheme for a room, using samples of wood tones, fabric, paint, wall or floor covering
- 14. Table setting created around a theme. Bring own card table to display. (1 item must be homemade)
- 15. Stitchery household item
- 16. Stitchery decorative accessory, including needlepoint
- 17. Stitchery quilting or applique
- 18. Holiday item that fits no other listing
- 19. Any article made from a kit
- 20. Any home furnishing item not listed above

### JUNIOR DEPARTMENT 29 FAMILY LIVING - CHILD DEVELOPMENT

- A. Day of Judging: Monday 12-7PM
- B. All entry tags must be attached to the project and filled out properly before the project can be judged. The bottom stub is to be removed and used when picking up the project on Sunday night.

Premiums for all Divisions:

1st - \$2.00 2nd - \$1.75 3rd - \$1.50 4th - \$1.25

#### **Division Letter: A - BEGINNING CHILD DEVELOPMENT AND BABYSITTING**

Open to all members enrolled in beginning child development and babysitting. All classes must include a written explanation of age of child and why appropriate.

- Photo story of family activity. Include a description with each picture.
   Can be a book or poster
- 2. Interview a grandparent and make a scrapbook of your observation
- 3. Make a coupon book for someone special of things you can do to show you are responsible
- 4. Selection of 3-5 toys appropriate for a child. Group together and include age and explanation of why you chose them
- 5. Make a "Home Alone" game board. Include all pieces and instructions on how to play
- 6. Make a poster of snack foods showing where they fit on the food pyramid
- 7. Make a toy store poster. List three age groups and choose five toys that are appropriate for each age groups and explain why
- 8. Toy or game made by exhibitor. Explain age and what it will teach
- 9. Poster showing safe play in a park or playground
- Puppet show to teach safety, colors, numbers, or letters. Include explanation of age it is appropriate for
- 11. Make a poster of scrapbook showing pictures of yourself teaching a lesson or class to younger youth
- 12. Make an example of a craft you have done with one or a group of youth younger than yourself. In your written explanation tell what age of the youth or group you were working with, why you chose this craft, what went well, and what you might change about it if you were to do this craft again.
- 13. Write up a lesson/activity plan for a class or lesson that you will present or have already presented to younger youth. Include an objective (Youth will be taught...), materials, and procedure (be specific). Be sure to include activities and opportunities for the youth learn by doing. If you have already taught this lesson, write a reflection of what went well and what you'd change in the future.
- 14. Group project: Write up a plan for a large event such as a game night, craft night, science day, etc. where younger youth are led through a series of activities or lessons. Together, determine how long each session will last, who will lead each session, and what activities will be included.

#### **Division Letter: B - ALL OTHER CHILD DEVELOPMENT AND BABYSITTING**

Open to all other members enrolled in child development and babysitting. All classes must include a written explanation of age of child and why appropriate.

#### Class #:

- 1. Write a resume to seek a job in child care
- Visit a daycare center. Pick one child to observe and complete a Child Development Observation Record sheet
- Observe three television programs or videos for children. Complete a Television Evaluation Form for each
- 4. Create your family tree. Display as poster or scrapbook
- 5. Create a plan for a neighborhood "Movin' and Shakin'" Olympics
- Select 3-5 items that represent characteristics of someone in your family. Explain how they represent the person
- 7. Create a community service project for your club that includes senior citizens or youth. Prepare a plan that includes: activities, date, time, location, costs and who will be involved
- Storybook or scrapbook made by exhibitor for a child to teach safety, getting along with others, or responsibility. Include age of child
- Toy or game made by exhibitor. Include how it is used and age of child it is made for
- 10. Plan for a child's party. Include age of child, number of guests, refreshments, and games
- 11. Cookbook of foods suitable for a child's lunch that are easy to prepare
- 12. Exhibit of 5 household items found around your home that can be used for creative play. Explain how they are used and for what age
- 13. Make a poster of scrapbook showing pictures of yourself teaching a lesson or class to younger youth
- 14. Make an example of a craft you have done with one or a group of youth younger than yourself. In your written explanation tell what age of the youth or group you were working with, why you chose this craft, what went well, and what you might change about it if you were to do this craft again.
- 15. Write up a lesson/activity plan for a class or lesson that you will present or have already presented to younger youth. Include an objective (Youth will be taught...), materials, and procedure (be specific). Be sure to include activities and opportunities for the youth learn by doing. If you have already taught this lesson, write a reflection of what went well and what you'd change in the future.
- 16. Group project: Write up a plan for a large event such as a game night, craft night, science day, etc. where younger youth are led through a series of activities or lessons. Together, determine how long each session will last, who will lead each session, and what activities will be included.

#### JUNIOR DEPARTMENT 32 YOUTH GROUP SCRAPBOOKS AND BANNERS

- A. Day of Judging: Tuesday 12-7PM
- B. The club scrapbook may be of cumulative years, but the current Junior Fair year must be included. Judging will be based on the presentation, appearance, clarity and the diversity of the club's activities (current year only).
- C. All entry tags must be attached to the project and filled out properly before the project can be judged. The bottom stub is to be removed and used when picking up the project on Sunday night.

#### **Division Letter: A**

Premiums: 1st - \$7.50 2nd - \$6.00 3rd - \$4.50 4th - \$3.00 Class #:

- 1. Club scrapbook
- 2. Club promotional display
- 3. Any other exhibit created by a club
- 4. Junior Fair Club banner measuring at least 30" x 44" but no more than 36" x 48" made with any material
- 5. Scrapbook of a countywide project or activity, 5 or more pages with journaling

#### JUNIOR DEPARTMENT 33 - YOUTH LEADERSHIP

A. Day of Judging: Tuesday 12-7PM

Premiums: 1st - \$2.25 2nd - \$1.75 3rd - \$1.50 4th - \$1.25

#### **Division Letter: A**

#### Class #:

- 1. A poster designed to recruit members to join Junior Fair (14" x 22")
- A poster designed to assist in teaching at a specific project meeting (14" x 22")
- 3. Summary of 4 project meetings for one project or activity including: What was planned, what was accomplished, and an evaluation of each
- 4. Mini booth (box approximately 18" x 24") showing some phase of leadership. Include a brief description on card.
- 5. Promotion display of Junior Fair trip or award (CWF, camp, etc.)
- 6. Any exhibit in this project not listed above

#### JUNIOR DEPARTMENT 34 HEALTH, SOCIAL, AND POLITICAL SCIENCE

A. Day of Judging: Tuesday 12-7PM

Premiums for all Divisions:

1st - \$2.00 2nd - \$1.75 3rd - \$1.50 4th - \$1.25

#### **Division Letter: A - HEALTH**

#### Class #:

- A scrapbook or portfolio which depicts what the member has learned about nutrition
- 2. Poster or display on first aid
- 3. First aid kit for home, work, auto, farm or school

#### Division Letter: B - BOWLING PROJECT

#### Class #:

- Minimum of 4 photographs showing member bowling with correct form and/or approach
- 2. Display or poster showing correct ways of picking up spares
- 3. Any other bowling exhibit not listed above

#### Division Letter: C - BICYCLE SAFETY

#### Class #:

- Mini booth (approximately 18" x 24") showing bicycle safety. Include brief description on card.
- 2. Display of bicycle parts include functions of these parts
- 3. Poster showing points to be checked on a bicycle during a safety check
- 4. Any other bicycle safety poster
- 5. Any other exhibit not listed above

#### **Division Letter: D - ROLLER BLADING**

- 1. Poster on roller blade safety
- 2. Poster on parts and/or maintenance of roller blades
- 3. Scrapbook on roller blading
- 4. Scrapbook of professional athlete in roller blading
- 5. Scrapbook or poster on history of roller blading
- 6. Building design of rink or ramp used for roller blading (must be an original design by exhibitor)
- 7. Original artwork with roller blading theme
- 8. Video on roller blade safety
- 9. Video on roller blade techniques
- 10. Video on roller blade demonstrations
- 11. Any other roller blading item not listed above

#### **Division Letter: E - CITIZENSHIP**

This class is open to youth who participated in the Citizenship project and completed a "Public Adventures" community service project this year. Refer to the "Public Adventures" curriculum for more information.

#### Class #:

- 1. Poster listing your group's ground rules
- 2. Magazine picture collage that illustrates your group's issues
- Scrapbook or poster displaying any media coverage your project received, including newspaper articles, TV or radio coverage or other
- 4. Scrapbook or notebook telling what your group has done and learned from your citizenship project
- 5. Samples of letters written to support your citizenship project
- Typed transcript of a public speech written to support your citizenship project
- Personal journal reflecting what you learned during the citizenship project
- 8. Any other communication item by you to support your group's project

#### **Division Letter: F - SELF DETERMINED**

Projects will be judged and displayed with the department that most closely relates to the self-determined exhibit. Example: Quilting projects will be judged and displayed in the Home Furnishings area. If you have questions about where your project should be, call the Fair Office before judging day. Posters must be a maximum of 20" x 30".

#### Class #:

- 1. Poster, scrapbook or other written material relating to project
- 2. Any small article made as part of the project
- 3. Any large article made as part of the project
- 4. Any other display not listed above

#### **JUNIOR DEPARTMENT 35 - SCHOOL EXHIBITS**

The Kenosha County School System has had an exhibit at the Fair for many years. We take pride in showing the public some of the fine work which is the result of the activities taking place in the Kenosha County Schools under the direction of the individual classroom teachers. We appreciate the efforts and cooperation of the Education Associations of Kenosha County Schools and Parent-Teacher Organizations in the organization of this exhibit.


#### **RULES**

- 1. No exhibitor's ticket is required in this department.
- 2. All entries in this department close as per schedule of judging.
- 3. No student shall make more than one project for each entry.
- 4. Each student is allowed to enter three items into the fair.
- 5. A maximum of 5 group projects will be allowed from each teacher.
- A school representative will be responsible for putting up and taking down the exhibit. Booths up by Tuesday before the Fair; may be taken down after 7PM (walk out only) and 8PM (vehicles allowed on grounds) Sunday of Fair week.
- 7. Individual or Group Project Prizes: first place \$1.75; second place \$1.50; third place \$1.25; fourth place \$1.00.
- Booth Entry Prizes: first place \$15.00; second place \$12.00; third place \$9.00; fourth place \$6.00. Booths will be judged on Wednesday morning of the Fair at about 10:00 AM.
- 9. In all cases, the judges' decision will be final.
- 10. Premium lists may be obtained from the Fair Office.









#### **Kenosha County Fairest of the Fair Competition**



## Calling all men and women who live in Kenosha County or have shown at the Kenosha County Fair!

The Kenosha County Fair is seekings all individuals interested (yes that's right – MEN and WOMEN) interested in representing the Kenosha County Fair! If you are selected for this prestigious role, you will represent the Fair throughout the upcoming year at a variety of local events around the county throughout the year ( such as events, parades, community events, fairs, and more). You will also be the host of the Kenosha County Fair five-day event that takes place the following August. As official host of our Fair, you will be involved in a wide variety of events such as judging sessions, contests, media interviews, greet Fair-goers, and so much more!

During the final days of your reign, you will have the opportunity to compete for the title of Wisconsin Fairest of the Fairs at the Wisconsin Association of Fairs Annual Convention. This is an amazing opportunity to grow your personal, professional, and community engagement skills to use in your future endeavors.

The person who holds the title of Kenosha County Fairest of the Fair, will be awarded a lifetime membership to the Fair, a \$1000 scholarship, and many other items throughout the year.

If you are ready for the opportunity to reign as the Fairest of the Fair, you will find additional information and the entry form at www.kenoshacofair.com.

Follow the link under Fair info, Contests/Competitions, Fairest of the Fair. You can also email us at: kenoshacofairest@gmail.com.

#### **CONTESTS & COMPETITIONS**

## You can find a full list of contests and competitions on the website www.kenoshacofair.com/contests-competitions/

#### **CHILDREN'S PARADE**

On Friday there will be a parade for children ages 14 and under which will begin at 10:30AM sharp. Entrance into the Fair is free for children in costume until 10:30AM. The parade is held at the Southeast end of the Fair near the Fair Office. On-sight registration begins at 9:30AM. All entries must be registered by 10:15AM to participate. More information available on the website.





## PEDAL TRACTOR PULL THURSDAY & FRIDAY OF FAIR WEEK

Open to contestants 5 thru 12 years of age Classes are listed on the website.


Entries will be accepted between 10AM - 11AM Thursday and Friday
Thursday Pedal Pull - 11AM start
Friday Pedal Pull - 11:30AM

#### HAY BALE THROWING CONTEST

Friday, 6:30

Sponsored by
Slades Corners Lucky Clovers 4-H Club
Pre-registration starts at 5:30PM
\$1.00 entry fee

Ten classes - male and female See full description on the website



## AMATEAUR HOME BREW COMPETITION

2 Categories: Brewers & Vintners

Brewers	Vitners
Entry Categories	Entry Categories
Pale Ale	Red Wine
Dark Ale	White Wine
Fruit Beer	Blush Wine
Lager	Fruit Wine
Any other beer	Any other wine

Participants must be 21 years of age. Fair admission required for results and tasting event.

#### **AG OLYMPICS**

in the Show and Sale Arena. Public is welcome to participate! Try your hand at bobbing for apples, wheelbarrow races and more!

4 AGE CATEGORIES Junior (Ages 8-11)

Intermediate (Ages 12 - 14, 2 person teams)

Seniors (ages 15 - 18 - 2 person team, 1 guy and 1 girl

Adults (At least 19 years of age - 2 person teams, 1 guy and 1 girl)

#### KENOSHA COUNTY FAIR JUNIOR FAIR

#### LIVESTOCK SALE

Saturday, August, 17, 2024
Saturday, August 16, 2025
Auction begins at 1PM in the Show & Sale Arena

#### **SMALL ANIMAL SALE**


Sunday, August 18, 2024 Sunday, August 17, 2025 Auction begins at 1PM in the Show & Sale Arena

#### PIE AUCTION

Saturday, August, 17, 2024 Saturday, August 16, 2025 Auction begins at 7PM in the Show & Sale Arena

Pies, desserts, wood carvings and amazing baskets of goodies from local dignitaries, champion bakers and 4-H families will be auctioned at this fun event for the entire family! Proceeds benefit the Building Fund.

## Public Invited! Come and join in on the bidding fun!



#### ANTIQUE FARM MACHINERY EXHIBIT

Located inside the Kenosha County Fair main gate is a taste of yesteryear. See the old tractors, engines and machinery from a time gone by. You are likely to see:

- An old-fashioned pitcher pump to draw water
- A rope maker which makes rope from bailing twine – make a rope of your own to take home!
- · How corn was ground into feed
- John Deere, Allis Chalmers and Farmall Tractors – along with many others

The Antique Tractor Parade will start at the Antique Farm Machinery Exhibit and head to the Grandstand area at 6PM on Thursday of the Fair.

If you have any old engines, tractors, horse drawn equipment, garden or farm equipment, tools or any farm related paraphernalia you would like to display, please join us in the Antique Machinery Exhibit and have some fun displaying your toys!



Please visit the website at www.kenoshacofair.com for an entry form and more information.

## PO Box 96 Wilmot, WI 53192 Kenosha County Fair

# Entry Form for Open Class Departments Entry Forms must be received at the Fair Office by 4PM on Friday, July 26, 2024 or Friday, July 25, 2025 to prevent late fees.

	Exhibitors may purchase a reserved season parking ticket for \$25.00. Parking in general parking is free.		Fair Office: Enclosed find payment for an Exhibitor's ticket.  This entry is subject to the rules and classification  coverning the exhibits of the Kenosha County Fair as	published in the premium list, by which I agree to be governed. I further declare that is all statements made in connection with these entries are true.	Animal Exhibitors:	Livestock Premise ID #	eb,	Pigs and Goats	Rabbits, Poultry head x \$.0.50 =	Total: \$	All Exhibitors – Entry Fees:	Lifetime Member No Fee = \$ 0	2 Dav)	Exhibitor Ticket (5 Day) \$35.00 = \$	Dual Exhibitor (Limitor+Open)* \$5.00 = \$	*(Must have a Junior Exhibitor Ticket and entry form)	(2 –	Ages 5 – 6 \$6.00 = \$	Ages 7 – 11 \$12.00 = \$	Exhibitor Parking Sticker \$25.00 = \$	Indicate what Parking Lot by circling: A B C D E	Fair Theme T-Shirt see website or office = \$	Add't Adult Season Ticket \$40.00 = \$	ste Fee - \$1 00 per line item   = \$	(if not submitted by dates listed above)	Grand Lotal: \$
	Telephone:	State: Zip: Age: (Dept 156 Only)		DESCRIPTION OF EXHIBIT AS LISTED IN PREMIUM BOOK Tomatoes, red, any variety, 3 EXAMPLE																						
	.s:			CLASS 64																						
	Addres			DIV B																						
Name: _	Mailing Address:	City:	Email:	<i>DEPT</i> 114																						

Office Use: Exhibitor ID#

The last day for entries to be submitted is the Friday prior to the start of the fair (late fees apply for entries received after the last Friday in July). This form may be reproduced. Exhibitors are responsible for picking up entry tags and exhibitor tickets prior to opening day of Fair. Enclose a check made payable to Kenosha County Fair.

Release times: Sunday 7PM (walkout only) and 8PM (vehicles allowed on grounds)



## SATURDAY NIGHT RACING May - September



For more information, raceway announcements, cancellations, race schedule and start times

www.wilmotraceway.com or call 262-862-2090

